

WCL/SEC/2022 July 7, 2022

To,

BSE Ltd.
Department of Listing,
P. J. Towers, Dalal Street,
Mumbai – 400 001.

(Scrip Code:
Equity - 532144),
(NCD – 948505, 960468, 960491 and 973309)

National Stock Exchange of India Ltd.
(Symbol: WELCORP, Series EQ)
Exchange Plaza,
Bandra-Kurla Complex,
Bandra (E), Mumbai – 400 051.

Dear Sir / Madam,

Sub.: Submission of Annual Report 2021-22, Notice of AGM & E-Voting Information.

Pursuant to Regulations 30 & 34 and other applicable regulations of the SEBI (Listing Obligations & Disclosure Requirements) Regulations, 2015, we are submitting herewith the following documents.

- A) Notice of 27th Annual General Meeting of the Company to be held on **Friday**, **July 29**, **2022** via Video Conferencing ("VC")/Other Audio Visual Means ("OAVM") at 11:30 a.m.; and
- B) Annual Report for the Financial Year 2021-2022, which is being dispatched only by electronic mode.

Please be informed that the Company is providing e-voting facility to its shareholders in respect of resolutions to be passed at the AGM. The Company has engaged the services of National Securities Depository Limited (NSDL) as the authorized agency to provide remote e-voting facility. The remote e-voting facility shall be kept open from **Tuesday**, **July 26**, **2022 at 9:00 am to Thursday**, **July 28**, **2022 at 5:00 pm** for shareholders to cast their votes electronically. The cut-off date for voting (including remote e-voting) shall be **Friday**, **July 22**, **2022**. The detailed instructions with respect to voting have been mentioned in the Notice of AGM.

In accordance with the May 5, 2020 read with other relevant circulars issued from time to time including circular dated May 5, 2022, issued by the Ministry of Corporate Affairs ("MCA Circulars") the SEBI Circular dated May 12, 2020 read with other relevant circulars issued from time to time including circular dated May 13, 2022 issued by the Securities and

Welspun Corp Limited

Welspun House, 5th Floor, Kamala City, Senapati Bapat Marg, Lower Parel (West), Mumbai 400 013, India. T: +91 22 6613 6000 / 2490 8000 F: +91 22 2490 8020

E-mail: companysecretary_wcl@welspun.com Website: www.welspuncorp.com

Registered Address: Welspun City, Village Versamedi, Taluka Anjar, District Kutch, Gujarat 370 110, India. T:+91 2836 662222 F:+91 2836 279060

Corporate Identity Number: L27100GJ1995PLC025609



Exchange Board of India ("SEBI Circulars")), the Annual Report together with the Notice of the AGM is being dispatched only by electronic mode to those Shareholders whose email addresses are registered with the Company/ Depository Participants.

The Annual Report together with the Notice of the AGM can also be accessed from the websites of the Company (www.welspuncorp.com), Stock Exchanges i.e. BSE Limited and National Stock Exchange of India Limited at www.bseindia.com and www.nseindia.com respectively.

Thanking you.

Yours Faithfully, For **Welspun Corp Limited**

Pradeep Joshi Company Secretary FCS-4959

Welspun House, 5th Floor, Kamala City, Senapati Bapat Marg, Lower Parel (West), Mumbai 400 013, India. T: +912266136000/24908000F: +91224908020

E-mail: companysecretary_wcl@welspun.com Website: www.welspuncorp.com

Registered Address: Welspun City, Village Versamedi, Taluka Anjar, District Kutch, Gujarat 370 110, India. T: +91 2836 662222 F: +91 2836 279060

Corporate Identity Number: L27100GJ1995PLC025609



WELSPUN CORP LIMITED

CIN: L27100GI1995PLC025609

Registered Office: Welspun City, Village Versamedi, Taluka Anjar, Dist. Kutch, Gujarat, Pin – 370110, India. Board No.: +91 2836 662079, Fax No. + 91 2836 279060, Email: CompanySecretary_WCL@welspun.com

Website: www.welspuncorp.com

Corporate Office: Welspun House, 7th Floor, Kamala City, Senapati Bapat Marg, Lower Parel (West), Mumbai – 400013. Board: +91 -22-66136000 Fax: +91-22-2490 8020

NOTICE

NOTICE is hereby given that the 27th Annual General Meeting of Welspun Corp Limited will be held on **Friday**, **July 29**, **2022** via Video Conference or Other Audio-Visual Means at **11:30 a.m.** to transact the businesses mentioned below.

The proceedings of the 27th Annual General Meeting ("AGM") shall be deemed to be conducted at the Registered Office of the Company at Welspun City, Village Versamedi, Taluka Anjar, Dist. Kutch, Gujarat – 370110 which shall be the deemed venue of the AGM.

ORDINARY BUSINESSES:

- 1) To receive, consider and adopt the audited standalone financial statements for the financial year ended March 31, 2022 and the reports of the Board of Directors and the Auditors thereon.
- 2) To receive, consider and adopt the audited consolidated financial statements for the financial year ended March 31, 2022 and the reports of the Board of Directors and the Auditors thereon.
- 3) To declare a dividend on Preference Shares for the financial year 2021-22.
- 4) To declare a dividend on Equity Shares for the financial year 2021-22.

SPECIAL BUSINESSES:

5) APPOINTMENT OF MR. BALKRISHAN GOENKA (DIN:00270175) AS NON-EXECUTIVE, NON-INDEPENDENT DIRECTOR.

To consider and, if thought fit, to pass the following resolution as an **Ordinary Resolution**:

"RESOLVED THAT Mr. Balkrishan Goenka (DIN: 00270175) retires by rotation, and being eligible, offers himself for re-appointment be and is hereby appointed a director of the Company, whose office shall not be liable to retirement by rotation.

RESOLVED FURTHER THAT approval of the members be and is hereby accorded to the Board of the Company (hereinafter referred to as "the Board", which term shall be deemed to include any Committee thereof, which may exercise its powers, including the powers, conferred by this resolution) to do all such acts, deeds, matters and things and to take all such steps as may be required to give effect to this resolution and to settle any questions, difficulties or doubts that may arise in this regard."

6) APPROVAL FOR APPOINTMENT OF MR. TODARWAL AS AN INDEPENDENT DIRECTOR.

To consider and if thought fit, to pass the following resolution as a **Special Resolution**:

"RESOLVED THAT Mr. Arun Todarwal (DIN:00020916) who was appointed as an Additional Director of the Company by the Board of Directors with effect from July 1, 2022 and who holds office up to the date of ensuing Annual General Meeting under Section 161 of the Companies Act, 2013, ("Act") and Articles of Association of the Company, and who is eligible for appointment and has consented to act as a Director of the Company and in respect of whom the Company has received a notice in writing under Section 160 of the Act from a shareholder proposing his candidature for the office of Director, be and is hereby appointed as a Director of the Company.

RESOLVED FURTHER THAT pursuant to the provisions of Sections 149, 152 and other applicable provisions of the Companies Act, 2013 read with Schedule IV to the Companies Act, 2013, the Companies (Appointment and Qualification of Directors) Rules, 2014 (including any statutory modification(s) or re-enactment thereof for the time being in force), and Regulation 16(1)(b) and other relevant provisions of the SEBI (Listing Obligations and Disclosure Requirements) Regulations, 2015 as amended from time to time, Mr. Arun Todarwal (DIN:00020916), who has submitted a declaration that he meets the criteria for independence as provided under Section 149(6) of the Act and who is eligible for appointment, be and is hereby appointed as an Independent Director of the Company, not liable to retire by rotation, to hold office for the first term commencing from July 1, 2022 to March 31, 2024.

RESOLVED FURTHER THAT the Board of Directors and/or the Company Secretary of the Company be and are hereby severally authorised to do all acts and take all steps as may be necessary, proper and expedient to give effect to the resolution. "

7) APPROVAL OF WELSPUN CORP EMPLOYEE BENEFIT SCHEME - 2022.

To consider and if thought fit, to pass the following resolution as a **Special Resolution**:

"RESOLVED BY WAY OF SPECIAL RESOLUTION THAT pursuant to the provisions of Section 62(1)(b) and other applicable provisions, if any, of the Companies Act, 2013 and the Rules made thereunder (including any amendment thereto or re-enactment thereof), Regulation 6(1) and other applicable provisions, if any, of the Securities and Exchange Board of India (Share Based Employee Benefits and Sweat Equity) Regulations, 2021 ("SEBI (SBEB & SE) Regulations"), the applicable provisions of the Securities and Exchange Board of India (Listing Obligations and Disclosure Requirements) Regulations, 2015 ("SEBI (LODR) Regulations"), relevant provisions of Memorandum of Association and Articles of Association of the Company and any other applicable and prevailing statutory Guidelines/ Circulars in that behalf and subject to further such other approval(s), consent(s), permission(s) and sanction(s) as may be necessary from the appropriate regulatory authority(ies)/ institution(s) and such conditions and modifications as may be prescribed/imposed by the appropriate regulatory authority(ies)/ institution(s) while granting such approval(s), consent(s), permission(s) and/or sanction(s), the consent of the Members of the Company be and is hereby accorded for approval of Welspun Corp Employee Benefit Scheme - 2022 ("Scheme") and the Board of Directors (hereinafter referred to as the "Board of Directors" which term shall be deemed to include any Committee, including the Nomination and Remuneration Committee, which the Board of Directors has constituted to exercise its powers, including the powers, conferred by this resolution) be and is hereby authorized to create, grant, offer, issue and allot under the Scheme, in one or more tranches, not exceeding 5 (Five) percent of the Paid-Up Equity Share

Capital of the Company as on March 31, 2022, comprising into, 1,30,00,000 (One Crore Thirty Lakh) Employee Stock Options ("Options") (or such other adjusted figure for any bonus, stock splits or consolidations or other reorganization of the capital structure of the Company as may be applicable from time to time), to or for the benefit of Employees and Directors of the Company in India or outside India and to such other persons as may, from time to time, be allowed to be eligible for the benefits of the Scheme (as permitted under the applicable laws from time to time), exercisable into not more than 1,30,00,000 (One Crore Thirty Lakh) equivalent Equity Shares of face value of Rs. 5/- (Rupees Five) each (or such other adjusted figure for any bonus, stock splits or consolidations or other reorganization of the capital structure of the Company as may be applicable from time to time) on such terms and in such manner as the Board of Directors may decide in accordance with the provisions of the applicable laws and the provisions of the Scheme.

RESOLVED FURTHER THAT the Scheme shall be administered by the Nomination and Remuneration Committee of the Company who shall have all necessary powers as defined in the Scheme and is hereby designated as Compensation Committee in pursuance of the SEBI (SBEB & SE) Regulations for the purpose of administration and superintendence of the Scheme and that the Nomination and Remuneration Committee may delegate the administration of the Scheme to the Trust referred to below and the Trust be and is hereby authorized to utilize funds of the Trust for employee Welfare (including but not limited to health & education, skill development etc.) as may be permissible under SEBI (SBEB & SE) Regulations.

RESOLVED FURTHER THAT the Scheme shall be implemented through Trust route wherein irrevocable Trust, as set up by the Company by the name Welspun Corp Employee Welfare Trust or such other name as the Nomination and Remuneration Committee may deem appropriate ("Trust"), shall acquire the equity shares of the Company either by way of Secondary acquisition from the market and/or direct allotment from the Company and will follow cash mechanism.

RESOLVED FURTHER THAT out of the overall pool 1,30,00,000 (One Crore Thirty Lakh) Equity Shares, the Trust may acquire such quantity of Equity Shares by way of secondary acquisition and/or by fresh allotment as decided by the Committee, from time to time.

RESOLVED FURTHER THAT the new Equity Shares, if any, to be issued and allotted by the Company under the Scheme shall rank pari passu in all respects with the then existing Equity Shares of the Company;

RESOLVED FURTHER THAT in case the Equity Shares of the Company are either subdivided or consolidated, then the number of Equity Shares to be allotted and the exercise price payable by the option grantees under the Scheme shall automatically stand augmented or reduced, as the case may be, in the same proportion as the present face value of Rs. 5 (Rupees Five) per Equity Share bears to the revised face value of the equity shares of the Company after such consolidation or sub-division, without affecting any other rights or obligations of the said grantees.

RESOLVED FURTHER THAT the Company shall conform to the applicable Accounting Policies, Guidelines or Accounting Standards, and other laws, rules and regulations, as may be applicable from time to time, including the disclosure requirements prescribed therein.

RESOLVED FURTHER THAT the Board of Directors, subject to compliance with the SEBI (SBEB & SE) Regulations and other applicable laws, rules and regulations, be and are hereby authorized at any time to modify, change, vary, alter, amend, suspend or terminate the Scheme and to do all such acts, deeds, matters and things as it may in its absolute

discretion deems fit for such purpose and also to settle any issues, questions, difficulties or doubts that may arise in this regard and further to execute all such documents, writings and to give such directions and/or instructions asmay be necessary or expedient to give effect to such modification, change, variation, alteration, amendment, suspension or termination of the Scheme and do all other things incidental and ancillary thereof.

RESOLVED FURTHER THAT the Board of Directors be and are hereby authorized to do all such acts, deeds and things, as it may, in its absolute discretion deem necessary including but not limited to appoint Advisors, Merchant Bankers, Consultants or Representatives, being incidental for the effective implementation and administration of the Scheme and to make applications to the appropriate Authorities, for their requisite approvals and to take all necessary actions and to settle all such questions, difficulties or doubts whatsoever that may arise while implementing this resolution.

RESOLVED FURTHER THAT the Board of Directors be and are hereby also authorized to nominate and appoint one or more persons for carrying out any or all of the activities that the Board of Directors are authorized to do for the purpose of giving effect to this resolution."

8) APPROVAL OF GRANT UNDER WELSPUN CORP EMPLOYEE BENEFIT SCHEME 2022 TO THE EMPLOYEES OF GROUP COMPANY(IES) INCLUDING SUBSIDIARY COMPANY(IES) OR ITS ASSOCIATE COMPANY(IES), IN INDIA OR OUTSIDE INDIA.

To consider and, if thought fit, to pass, the following resolution, as a **Special Resolution**:

"RESOLVED BY WAY OF SPECIAL RESOLUTION THAT pursuant to the provisions of Section 62(1)(b) and all other applicable provisions, if any, of the Companies Act, 2013 (including any statutory modification(s) or re-enactment thereof), Regulation 6(3) and other applicable provisions, if any, of the Securities and Exchange Board of India (Share Based Employee Benefits and Sweat Equity) Regulations, 2021 ("SEBI (SBEB & SE) **Regulations**"), the applicable provisions of the Securities and Exchange Board of India (Listing Obligations and Disclosure Requirements) Regulations, 2015 ("SEBI (LODR) Regulations"), relevant provisions of Memorandum of Association and Articles of Association of the Company and any other applicable and prevailing statutory Guidelines/ Circulars in that behalf and subject further to such other approval(s), consent(s), permission(s), and/or sanction(s) as may be necessary from the appropriate regulatory authority(ies)/institution(s) and such conditions and modifications as may be prescribed/imposed by the appropriate regulatory authority(ies)/ institution(s) while granting such approval(s), consent(s), permission(s) and/or sanction(s), the consent of the Members of the Company be and is hereby accorded to extend the benefits of Welspun Corp Employee Benefit Scheme - 2022 ("Scheme") including the grant of Employee Stock Options ("Options") and issuance of Equity Shares ("Shares") thereunder, to such Employees and Directors of the Group Company(ies) including Subsidiary Company(ies) or its Associate Company(ies), in India or outside India, or of a Holding Company of the Company (as permitted under the applicable laws) and to such other persons as may, from time to time, be allowed to be eligible for the benefits of the Scheme (as permitted under the applicable laws from time to time) on such terms and in such manner as the Board of Directors may decide in accordance with the provisions of the applicable laws and the provisions of the Scheme.

RESOLVED FURTHER THAT the new Equity Shares, if any, to be issued and allotted by the Company under the Scheme shall rank pari passu in all respects with the then existing Equity Shares of the Company.

RESOLVED FURTHER THAT the Company shall conform to the applicable Accounting Policies, Guidelines or Accounting Standards and other laws, rules and regulations as may be applicable from time to time, including the disclosure requirements prescribed therein.

RESOLVED FURTHER THAT the Board of Directors be and is hereby authorized to do all such acts, deeds, and things, as it may, in its absolute discretion deem necessary for the effective implementation and administration of the Scheme and to make applications to the appropriate authorities, for their requisite approvals and take all necessary actions and to settle all such questions, difficulties or doubts whatsoever that may arise while implementing this resolution.

RESOLVED FURTHER THAT the Board of Directors be and is hereby also authorized to nominate and appoint one or more persons for carrying out any or all of the activities that the Board of Directors is authorized to do for the purpose of giving effect to this resolution."

9) APPROVAL TO WELSPUN CORP EMPLOYEE WELFARE TRUST FOR THE ACQUISITION OF EQUITY SHARES BY WAY OF SECONDARY ACQUISITION UNDER WELSPUN CORP EMPLOYEE BENEFIT SCHEME - 2022

To consider and if thought fit, to pass the following resolution as a **Special Resolution**:

"RESOLVED BY WAY OF SPECIAL RESOLUTION THAT pursuant to the provisions of Regulation 6(3)(a) and other applicable provisions, if any, of the Securities and Exchange Board of India (Share Based Employee Benefits and Sweat Equity) Regulations, 2021 ("SEBI (SBEB & SE) Regulations"), applicable provisions, if any, of the Companies Act, 2013 and the Rules made thereunder (including any amendment thereto or reenactment thereof), the applicable provisions, if any, of the Securities and Exchange Board of India (Listing Obligations and Disclosure Requirements) Regulations, 2015 ("SEBI (LODR) Regulations"), relevant provisions of Memorandum of Association and Articles of Association of the Company and subject further to such other approval(s), permission(s) and sanction(s) as may be necessary and such conditions and modifications as may be prescribed or imposed while granting such approval(s), permission(s) and sanction(s), the consent of the Members of the Company be and is hereby accorded to the Board of Directors of the Company (hereinafter referred to as the "Board of Directors" which term shall be deemed to include any Committee, including the Nomination and Remuneration Committee, which the Board of Directors has constituted to exercise its powers, including the powers, conferred by this resolution) for secondary acquisition of upto 1,30,00,000 (One Crore Thirty Lakh) Equity Shares ("Shares") of the Company by Welspun Corp Employee Welfare Trust ("Trust"), in one or more tranches, and at such price or prices and on such terms and conditions, as may be determined by the Board of Directors, for the purpose of implementation of Welspun Corp Employee Benefit Scheme - 2022 ("Scheme") and in due compliance with the provisions of the SEBI (SBEB & SE) Regulations.

RESOLVED FURTHER THAT the total number of Shares under secondary acquisition held by the Trust in pursuance to the Scheme or any other share-based Employee benefit plan implemented in the past, shall at no time, exceed 5 (five) percent of the Paid-up Equity Share Capital of the Company at the end of the financial year immediately prior to the year in which theshareholders' approval is obtained in due compliance with the provisions of the SEBI (SBEB & SE) Regulations, as amended from time to time.

RESOLVED FURTHER THAT the secondary acquisition by the Trust in any financial year shall not exceed 2 (two) percent, or such other percentage as may be prescribed, of

the paid-up Equity capital as on the date of acquisition as prescribed under the provisions of the SEBI (SBEB & SE) Regulations, as amended from time to time.

RESOLVED FURTHER THAT the above limits shall automatically include within their ambit the expanded or reduced capital of the company where such expansion or reduction has taken placeon account of corporate action(s) including issue of bonus shares, stock splits, consolidations, rights issue, buy-back, scheme of arrangement or other reorganisation of capital structure of the Company as may be applicable from time to time.

RESOLVED FURTHER THAT the Trustees of the Trust shall ensure compliance of the provisions of the SEBI (SBEB & SE) Regulations, the Companies Act, 2013 and all other applicable laws at all times in connection with dealing with the Equity Shares of the Company including but not limited to maintenance of proper books of account, records and documents as prescribed.

RESOLVED FURTHER THAT the Board of Directors be and is hereby authorized to do all such acts, deeds, and things, as it may, in its absolute discretion deem necessary and incidental for the effective implementation and administration of the Scheme and to make applications to the appropriate Authorities, for their requisite approvals and take all necessary actions and to settle all such questions, difficulties or doubts whatsoever that may arise while implementing this resolution.

RESOLVED FURTHER THAT the Board of Directors be and is hereby also authorized to nominate and appoint one or more persons for carrying out any or all of the activities that the Board of Directors is authorized to do for the purpose of giving effect to this resolution."

10) APPROVAL FOR PROVISION OF MONEY BY THE COMPANY FOR PURCHASE OF ITS OWN SHARES BY THE TRUST/TRUSTEES FOR THE BENEFIT OF EMPLOYEES UNDER WELSPUN CORP EMPLOYEE BENEFIT SCHEME - 2022.

To consider and if thought fit, to pass the following resolution as a **Special Resolution**:

"RESOLVED BY WAY OF SPECIAL RESOLUTION THAT pursuant to the provisions of Sections 67(3), 62(1)(b) of the Companies Act, 2013, Rule 16 of the Companies (Share Capital and Debentures) Rules, 2014 and other applicable provisions, if any, of the Companies Act, 2013 ("the Act") and the Rules made thereunder (including any amendment thereto or re-enactment thereof), the Securities and Exchange Board of India (Share Based Employee Benefits and Sweat Equity) Regulations, 2021 ("SEBI (SBEB & SE) Regulations"), the applicable provisions of the Securities and Exchange Board of India (Listing Obligations and Disclosure Requirements) Regulations, 2015 ("SEBI (LODR) Regulations"), relevant provisions of Memorandum of Association and Articles of Association of the Company and subject further to such other approval(s), permission(s) and sanction(s) as may be necessary from the appropriate regulatory authority(ies)/ institution(s) and such conditions and modifications as may be prescribed/imposed by the appropriate regulatory authority(ies)/ institution(s) while granting such approval(s), consent(s), permission(s) and/or sanction(s), the consent of the Members of the Company be and is hereby accorded to the Board of Directors of the Company (hereinafter referred to as the "Board of Directors", which term shall be deemed to include any Committee, including the Nomination and Remuneration Committee, which the Board of Directors has constituted to exercise its powers, including the powers, conferred by this resolution) to grant interest free loan, to provide guarantee or security in connection with a loan granted or to be granted to Welspun Corp Employee Welfare Trust ("Trust"), in one or more tranches not exceeding 5% (Five percent) of the aggregate of the Paid-Up share capital and Free Reserves, or other limit as prescribed under the applicable laws, from

time to time, for the purpose of subscription and/or purchase of Equity Shares of the Company by the Trust/ Trustees, in one or more tranches, subject to the ceiling of Equity Shares("Shares") as may be prescribed under Welspun Corp Employee Benefit Scheme – 2022 ("Scheme") or any other share based Employee benefit plan which may be introduced by the Company from time to time ("Employee Benefit Scheme(s)") or for employee Welfare (including but not limited education, health) as may be permissible under SEBI (SBEB & SE) Regulations, with a view to purchase such Shares in line with contemplated objectives of the Scheme or for any other purpose(s) as permitted under and in due compliance with the provisions of the SEBI (SBEB & SE) Regulations, the Act and any other applicable laws and regulations.

RESOLVED FURTHER THAT the above prescribed limit shall be taken on consolidated basis forall Employee Benefit Scheme(s) as may be undertaken by the Company from time to time.

RESOLVED FURTHER THAT loan provided by the Company shall be subject to the terms and conditions, including but not limited to, as given herein below:

- a) the loan shall be interest free;
- b) the tenure of such loan shall be the point where the objects of the Trust are accomplishedor the repayment of loan is made, whichever is earlier;
- c) the utilization of such loan shall be for the objects of the Trust as mentioned in the TrustDeed, and
- d) the Trust shall repay the loan to the Company by utilizing the proceeds realized from exercise of Options and the accruals of the Trust during the tenure of the Scheme or at the time of duration or termination of the Scheme.

RESOLVED FURTHER THAT the Board of Directors of the Company be and is hereby authorized to comply with the legal provisions and do all ancillary and consequential matters and to take suchsteps and to do such acts, deeds, matters and things as they may deem proper and give/send such notices, directions as may be necessary to give effect to the above resolution.

RESOLVED FURTHER THAT the Board of Directors be and is hereby also authorized to nominate and appoint one or more persons for carrying out any or all of the activities that the Board of Directors is authorized to do for the purpose of giving effect to this resolution."

11) APPROVAL FOR THE MODIFICATION TO THE WELSPUN EMPLOYEE STOCK OPTION PLAN - 2005.

To consider, and if thought fit, to pass, the following resolution as a **Special Resolution**:

"RESOLVED THAT pursuant to the provisions of Section 62(1)(b) and other applicable provisions, if any, of the Companies Act, 2013 and provisions of the Companies (Share Capital and Debenture) Rules, 2014 read with Regulation 7(4) of the Securities and Exchange Board of India (Share Based Employee Benefits and Sweat Equity) Regulations, 2021, the Memorandum and Articles of Association of the Company, and subject to such other approvals, permissions and sanctions as may be necessary and subject to such conditions and modifications as may be prescribed or imposed while granting such approvals, permissions and sanctions, the approval of the members be and is hereby accorded to Board of Directors (hereinafter referred to as the "Board of Directors" which term shall be deemed to include any Committee, including the Nomination and Remuneration Committee, which the Board of Directors has constituted to exercise its powers, including the powers, conferred by this resolution) to amend "Welspun Employee

Stock Option Plan - 2005" ("ESOP Scheme"), which is updated in terms of aligning the ESOP Scheme with the Companies Act, 2013 read with the rules made thereunder and the Securitiesand Exchange Board of India (Share Based Employee Benefits and Sweat Equity) Regulations, 2021 as amended from time to time along with circulars, notifications, guidelines issued thereunder, and for the change in the Exercise Price from being "at a discount upto 25% to the latest available closing market price of the equity shares of the Company rounded off to the nearest higher rupee, prior to the date of grant" to "Rs. 100/- per equity share (i.e. Face Value Rs.5 plus Securities Premium of Rs. 95)" with a view to make the Scheme more attractive and motivating the employees under the current circumstances.

RESOLVED FURTHER THAT pursuant to the provisions of Section 62(1)(b) and other applicable provisions, if any, of the Companies Act, 2013 and provisions of the Companies (Share Capital and Debenture) Rules, 2014 read with Regulation 7(4) of the Securities and Exchange Board of India (Share Based Employee Benefits and Sweat Equity) Regulations, 2021, the Memorandum and Articles of Association of the Company, and subject to such other approvals, permissions and sanctions as may be prescribed or imposed while granting such approvals, permissions and sanctions, the variation to the terms of the "Welspun Employee Stock Option Plan - 2005" ("ESOP Scheme") as detailed in the explanatory Statement thereto, be and is hereby approved.

RESOLVED FURTHER THAT the Managing Director & CEO, the Chief Financial Officer and the Company Secretary be and is hereby authorized to do all such acts, deeds, matters and things and sign deeds, documents, letters and such other papers as may be necessary, desirable and expedient, as they may in their absolute discretion deem fit or necessary or desirable for such purpose including giving effect to the aforesaid resolution and with power on behalf of the Company to settle any questions, difficulties or doubts that may arise in this regard without requiring the Board to secure any further consent or approval of the members of the Company."

12) APPROVAL FOR RE-APPOINTMENT OF, AND REMUNERATION TO THE MANAGING DIRECTOR & CEO.

To consider and, if thought fit, to pass the following resolution as a **Special Resolution**:

"RESOLVED THAT pursuant to the provisions of Sections 196, 197, 198, 203, Schedule V and all other applicable provisions of the Companies Act, 2013 and the Companies (Appointment and Remuneration of Managerial Personnel) Rules, 2014, including any statutory modification(s) or re-enactment(s) thereof for the time being in force, the relevant provisions of the Articles of Association of the Company and all applicable guidelines issued by the Central Government from time to time and subject to such other approvals, consents, sanctions as may be required under the Act or otherwise and based on the recommendation of the Nomination and Remuneration Committee, approval of the members be and is hereby accorded for re-appointment of Mr. Vipul Mathur (holding DIN 07990476) as the Managing Director & Chief Executive Officer of the Company on the terms and conditions given below:

- Tenure: December 1, 2022 to November 30, 2027.
- Remuneration:

Fixed pay: Rs. 552 lakh per annum Variable pay: Rs. 138 lakh per annum

Other Benefits: As per the Company's policy.

- Grant of Employee Stock Options on the following Terms and Conditions:
 - o Number of Employee Stock Options: 11,00,000 Employee Stock Options carrying right to apply for equal number of fully paid-up equity shares of the Company;
 - o Exercise Price: Rs.100 per equity share;
 - o Vesting: Annually over a period of three years in the ratio of 30%, 35% and 35% each anniversary respectively;
 - o Exercise Period: 3 years from the date of respective vesting;
 - o Lock-in: No lock after allotment of equity shares.

The above remuneration is subject to provisions of applicable tax laws.

RESOLVED FURTHER THAT the aforesaid remuneration shall be payable irrespective of whether the Company has adequate profits or not.

RESOLVED FURTHER THAT the Board of Directors (hereinafter referred to as "the Board" which term shall be deemed to include any Committee, including the Nomination and Remuneration Committee which may exercise its powers, including the powers, conferred by this resolution) be and is hereby authorized to vary, alter, enhance or widen the scope of the remuneration, subject to limits mentioned above, as they may deem fit in the interest of the Company.

RESOLVED FURTHER THAT the Board be and is hereby authorized to enter into an agreement /issue a letter for appointment and to do all such acts, deeds, matters and things as may be considered necessary, desirable or expedient for the purpose of giving effect to this Resolution."

13) RATIFICATION OF PAYMENT OF REMUNERATION TO THE COST AUDITORS

To consider and, if thought fit, to pass the following resolution as an **Ordinary Resolution**:

"RESOLVED THAT pursuant to Section 148 of the Companies Act, 2013, including any statutory modifications, amendment or re-enactments thereto (collectively "the Act"), read with Rule 14 of the Companies (Audit and Auditors) Rules, 2014, the Company hereby ratifies remuneration not exceeding Rs. 7.50 lakh (Rupees Seven Lakh Fifty Thousand Only) per annum and such travelling and out-of-pocket expenses as may be approved by the Board to M/s. Kiran J. Mehta & Co., Cost Accountants for acting as Cost Auditors of the Company for the financial year commencing on April 1, 2022.

RESOLVED FURTHER THAT for the purpose of giving effect to this resolution, the Board of Directors of the Company (hereinafter referred to as "the Board", which term shall be deemed to include any Committee thereof, which may exercise its powers, including the powers, conferred by this resolution) be and is hereby authorized to take from time to time all decisions and such steps as may be necessary and to execute such documents, deeds, writings, papers and/or agreements as may be required and do all such acts, deeds, matters and things, as it may in its absolute discretion, deem fit, necessary or appropriate and settle any question, difficulty or doubt that may arise in this regard at any stage without requiring the Board to secure any further consent or approval of the Members of the Company to the end and intent that the Members shall be deemed to have given their approval thereto expressly by the authority of this resolution."

14) APPROVAL FOR PRIVATE PLACEMENT OF SECURITIES UP TO RS. 500 CRORES.

To consider and, if thought fit, to pass the following resolution as a **Special Resolution**:

"RESOLVED THAT pursuant to the provisions of Section 42 of the Companies Act, 2013, including any statutory modifications, amendment or re-enactments thereto (collectively "the Act"), read with the Companies (Prospectus and Allotment of Securities) Rules, 2014 and all other applicable provisions of the Act and the Rules framed thereunder, as may be applicable, and other applicable guidelines and regulations issued by the Securities and Exchange Board of India ("SEBI") or any other law for the time being in force (including any statutory modification(s) or amendment thereto or re-enactment thereof for the time being in force) and in terms of the Articles of Association of the Company, approval of the members of the Company be and is hereby accorded to the Board of Directors of the Company (hereinafter referred to as "the Board" which term shall be deemed to include any Committee thereof) to borrow from time to time, by way of issuing securities including but not limited to secured/unsecured, redeemable, non-convertible debentures (NCDs) and/or commercial papers (CPs) to be issued on a private placement basis, in domestic and/or international market, in one or more series/tranches from time to time provided however that the amount of such borrowing under this resolution not to exceed at any time Rs. 500 crores (Rupees Five Hundred crores only) issuable / redeemable at discount / par/ premium, under one or more shelf disclosure documents, during the period of 1 (one) year from the date of this Annual General Meeting, on such terms and conditions as the Board may, from time to time, determine and consider proper and most beneficial to the Company including as to when the said securities / NCDs / CPs be issued, the consideration for the issue, utilization of the issue proceeds and all matters connected with or incidental thereto; provided that the said borrowing shall be within the overall borrowing limits of the Company.

RESOLVED FURTHER THAT for the purpose of giving effect to this resolution, the Board of Directors of the Company (hereinafter referred to as "the Board", which term shall be deemed to include any Committee thereof, which may exercise its powers, including the powers, conferred by this resolution) be and is hereby authorized to take from time to time all decisions and such steps as may be necessary and to execute such documents, deeds, writings, papers and/or agreements as may be required and do all such acts, deeds, matters and things, as it may in its absolute discretion, deem fit, necessary or appropriate and settle any question, difficulty or doubt that may arise in this regard at any stage without requiring the Board to secure any further consent or approval of the Members of the Company to the end and intent that the Members shall be deemed to have given their approval thereto expressly by the authority of this resolution."

By the order of the Board

Place: Mumbai Date: June 27, 2022 Sd/-Pradeep Joshi Company Secretary FCS-4959 EXPLANATORY STATEMENT AS REQUIRED UNDER SECTION 102 OF THE COMPANIES ACT, 2013 AND THE INFORMATION AS REQUIRED PURSUANT TO THE SEBI (LISTING OBLIGATIONS AND DISCLOSURE REQUIREMENTS) REGULATIONS, 2015.

ITEM NO. 5 - RE-APPOINTMENT OF MR. BALKRISHAN GOENKA.

Mr. Goenka being one of the promoters of the Company is also the Chairman of Welspun Group from its inception. He is a prime architect of the Welspun Group. For over 36 years, Mr.Goenka with his strong business acumen and entrepreneur abilities is accredited to have successfully steered the Welspun Group in many high-growth sectors. He has a vision to make Welspun as one of the most respected groups globally by creating world-class companies that consistently sets industry benchmarks.

Details of directorship /membership of the Committees of the Board of other companies:

He is also a director in following bodies corporate -

Welspun India Limited, Welspun Enterprises Limited, Welspun Steel Limited, Welspun Logistics Limited, Adani Welspun Exploration Limited, Welspun Specialty Solutions Limited (Previously known as RMG Alloy Steel Limited), Welspun One Logistics Parks Private Limited (Previously known as One Industrial Spaces Private Limited), Welspun Advanced Materials (India) Limited

He is a member / chairman in the following Committees:

Company Name	Chairmanship/	Committee Type			
	Memberships	-			
Wolanus India Limited	Member	Nomination & Remuneration Committee			
Welspun India Limited	Chairman	Finance & Administration Committee			
Walenun Chasialty	Member	Nomination & Remuneration Committee			
Welspun Specialty Solution Limited	Member	Economic, Social and Governance			
Solution Ellinted		Committee			
Welspun Global Brands	Member	Economic, Social and Governance			
Limited		Committee			
Limited	Member	Finance and Administration Committee			
	Member	Economic, Social and Governance			
Welspun Steel Limited		Committee			
	Member	Finance and Administration Committee			

He holds 11,70,63,952 (44.86%) equity shares in the Company.

Mr. Goenka is not disqualified from being appointed as Director in terms of Section 164 of the Companies Act, 2013 or debarred from holding the office of director by virtue of SEBI order or any other authority.

Except Mr. Goenka, being the appointee herein and his spouse Mrs. Dipali Goenka, who is also member / beneficial owner and a director in the Company, none of the other directors or key managerial personnel of the Company or their relatives may be deemed to be concerned or interested, financially or otherwise, in this resolution.

In terms of Regulation 17 of the SEBI (LODR) Regulations, 2015, the Board recommends passing of the ordinary resolution set out at Item No. 5 of the accompanying Notice for approval by the Members of the Company.

Members' approval is sought by way of ordinary resolution proposed under Item no. 5 of the accompanying Notice.

ITEM NO. 6: APPROVAL FOR APPOINTMENT OF MR. TODARWAL AS AN INDEPENDENT DIRECTOR.

Pursuant to the recommendation of Nomination and Remuneration Committee, the Board of Directors appointed Mr. Arun Todarwal as an Additional Director, who shall hold office of Director of the Company till the date of ensuing Annual General Meeting in terms of Section 161 of the Companies Act, 2013.

Mr. Arun Todarwal, aged 65 years, is a fellow member of the Institute of Chartered Accountants of India. He has been practicing for last 40 years handling Audit, International Taxation, Due Diligence, and Management Consultancy.

He is current Global Chairman of IAPA International–a global association of independent accountancy and business advisory firms who provide accounting, audit, tax advisory and business consultancy services. He is a member of UK 200, UK's leading association of independent chartered accountants and law firms, with connections around the world. He has served as Independent Director in Vedanta Group, Graviss Hotels Group, SREI Mutual Fund, Welspun India Limited.

He is a director and member / chairman of the following committees:

Sr.		Member/	
No.	Name of the Company	Chairman	Committees
1	Anuh Pharma Limited	Member	Audit Committee
		Member	Corporate Social Responsibility Committee
		Chairman	Nomination & Remuneration Committee
2	Bharat Aluminium	Chairman	Audit Committee
	Company Limited	Member	Nomination & Remuneration Committee
		Chairman	CSR Committee
3	Lakecity Ventures		
3	Private Limited	-	-
4	PTC Cables Private		
7	Limited	-	-

Resigned / Ceased to be a director from below listed entities during the past 3 years			
1	Hindustan Zinc Limited	Independent Director	
2	Sterlite Technologies Limited Independent Director		
3	Welspun India Limited (w.e.f July 1, 2022)	Independent Director	

The skills and capabilities required for the role and the manner in which the proposed person meets such requirements - Pursuant to a regular Board evaluation, the Board members felt the need to strengthen capabilities in the Board in respect of in-depth business and commercial understanding of the strengthening B2C business control related capabilities, supply chain, global operations. Mr. Todarwal possesses the above capabilities due to his association with the organizations in B2C with global operations.

The Company has received declaration from the Director confirming that he meets the criteria for independence as provided under Section 149(6) of the Act and Regulation 16(1)(b) of the SEBI (Listing Obligations and Disclosure Requirements) Regulations, 2015 ("Listing Regulations") and that he is eligible to be appointed as an Independent Director of the Company and that he is not disqualified from being appointed as an Independent Director. The

Company has also received notice from a shareholder under Section 160 of the Act proposing his appointment as Independent Director.

In the opinion of the Board, Mr. Todarwal fulfills the conditions specified in the Act and Listing Regulations for his appointment as an Independent Director of the Company and is independent of the management. He is not debarred from holding office of director by virtue of any order by the Securities and Exchange Board of India or any other such authority.

In the Company, he does not hold any equity shares in the Company. However, 1,300 equity shares are held by his relatives.

The resolution seeks the approval of members for the reappointment of Mr. Todarwal as an independent director of the Company effective July 1, 2022 up to March 31, 2024, pursuant to Sections 149, 152 and other applicable provisions of the Act and the Rules made thereunder (including any statutory modification(s) or re-enactment(s) thereof) and his office shall not be liable to retire by rotation.

Copy of the draft letter for appointment of Mr. Todarwal as an Independent Director setting out the terms and conditions would be available for inspection without any fee by the members at the Registered Office / Corporate Office of the Company during normal business hours on any working day, excluding Saturday and Sunday.

In view of skills, expertise and experience of Mr. Todarwal and upon recommendation of Nomination and Remuneration Committee, the Board recommends the special resolution, as set out at item no. 6 of accompanying Notice, for approval of the shareholders.

None of the Directors, Key Managerial Personnel of the Company and their relatives, except Mr. Todarwal and his relative(s), is in any way concerned and interested, financially or otherwise, in the proposed special resolution set out at item no. 6 of the Notice.

ITEM NOS. 7, 8 AND 9 - APPROVAL OF WELSPUN CORP EMPLOYEE BENEFIT SCHEME - 2022; GRANT UNDER THE SCHEME TO THE EMPLOYEES OF GROUP COMPANY(IES) INCLUDING SUBSIDIARY COMPANY(IES) OR ITS ASSOCIATE COMPANY(IES), IN INDIA OR OUTSIDE INDIA; AND APPROVAL TO WELSPUN CORP EMPLOYEE WELFARE TRUST FOR THE ACQUISITION OF EQUITY SHARES BY WAY OF SECONDARY ACQUISITION UNDER THE SCHEME.

Equity based remuneration includes alignment of personal goals of the Employees with Organizational objectives by participating in the ownership of the Company. The Board of Directors of your Company understands the need to enhance the employee engagement, to reward the employees for their association and performance as well as to motivate them to contribute to the growth and profitability of the Company.

In order to reward and retain the key employees and to create a sense of ownership and participation amongst them, the Board of Directors has in its meeting held on June 27, 2022, approved Welspun Corp Employee Benefit Scheme – 2022 ("Scheme") to or for the benefit of such Employees as defined in the Scheme.

In terms of Regulation 6 of Securities and Exchange Board of India (Share Based Employee Benefits and Sweat Equity) Regulations, 2021 ("SEBI (SBEB & SE) Regulations") and Section 62 and other applicable provisions, if any, of the Companies Act, 2013 ("the Act"), the issue of Equity Shares under an employee stock options scheme requires approval of the shareholdersby way of a special resolution. The Special Resolution set out at Item No. 7 is to seek your approval for the said purpose.

Further, as per Regulation 6(3)(c) of SEBI (SBEB & SE) Regulations, approval of the shareholders by way of a separate Special Resolution is also required for grant of Options to Employees of Group Company(ies) including Subsidiary Company(ies) or its Associate Company(ies), in India or outside India or of a Holding Company, of the Company. The Special Resolution set out at Item No. 8 is to seek your approval for the said purpose.

Further, as per Regulation 6(3)(a) of SEBI (SBEB & SE) Regulations, approval of the shareholders by way of a separate Special Resolution is also required for Secondary Acquisition of Equity Shares by the Trust (as defined in the Resolution) for implementation of the Scheme. Objects of the Trust are given in the explanatory statement for resolution given at item no. 9. The Special Resolution set out at Item No. 9 is to seek your approval for the said purpose.

The salient features and other details of the Scheme as required pursuant to Regulation 6(2) of SEBI (SBEB &SE) Regulations are as under:

1. Brief Description of the Scheme:

The Scheme shall be called Welspun Corp Employee Benefit Scheme – 2022. The purpose of the Scheme includes, but not limited to, the following:

- **a.** To motivate the Employees to contribute towards the growth and profitability of the Company over medium to long term.
- **b.** To achieve sustained growth and the creation of shareholder value by aligning theinterests of the Employees with the long-term interests of the Company.
- **c.** To create a sense of ownership and participation amongst the Employees to sharethe value they create for the Company in the years to come.
- **d.** To provide deferred rewards to Employees; and
- **e.** To act as a tool for retention and hiring of talent.
- **f.** Towards Employee Welfare (including Health, Education).

2. The total number of Stock Options to be granted under the Scheme:

The maximum number of Options that may be granted pursuant to this Scheme shall not exceed 5% of the Paid-Up Equity Share Capital of the Company as on March 31, 2022, comprising into, 1,30,00,000 (One Crore Thirty Lakh) Options which shall be convertible into equal number of Equity Shares ("Shares").

Out of the overall pool of 1,30,00,000 (One Crore Thirty Lakh) Shares, the Trust may acquire such quantity of Shares by way of Secondary Acquisition and/or by fresh allotment as decided by the Board of Directors (the *term shall deem to include Nomination and Remuneration Committee* ("NRC")), from time to time.

If any Option granted under the Scheme lapses or is forfeited or surrendered under any provisions of the Scheme, such Option would be available for being re-granted at future date under the Scheme unless otherwise determined by the Board of Directors. The Board is authorized to re-grant such lapsed / cancelled options as per the Scheme.

Further, the maximum number of Options that can be granted and the Equity Shares arising upon exercise of these Options shall stand adjusted in case of corporate actions (as defined in the Scheme).

3. Identification of classes of Employees entitled to participate in the Scheme:

- (a) an Employee as designated by the Company, who is exclusively working in India or outside India; or
- (b) a director of the Company, whether a whole time director or not, including a non-executive director who is not a promoter or member of the promoter group, but excluding an independent director, unless permitted by SEBI (SBEB & SE) Regulations; or
- (c) an employee as defined in sub-articles (a) or (b), of a Group Company(ies) including Subsidiary Company(ies) or its Associate Company(ies), in India or outside India, or of a Holding Company, of the Company,

but does not include:-

- (a) an Employee, who is a promoter or a person belonging to the promoter group; or
- **(b)** a director, who either himself or through his relative or through any body corporate directly or indirectly, holds more than ten percent of the outstanding Shares of the Company.

Notwithstanding the above, in the event any of the above-referred excluded persons are permitted to be granted Options under Applicable Law, they shall also be considered an Employee for the purposes of this Scheme without any further approvals being required (other than approvals required by Applicable Law for such Grant).

4. Requirement of Vesting and period of Vesting:

The vesting would be subject to the continued employment of the Grantee with the Company or any of its subsidiary, associate or holding company or as permissible by **SEBI (SBEB & SE) Regulations** and may further be linked with the certain performance and other criteria, as determined by the Board of Directors and mentioned in the grant letter.

Options granted on any date shall vest not earlier than 1 (one) year and not later than a maximum of 4 (four) years from the date of grant of stock options as may be determined by the Board.

Vesting of Options can vary from Grantee (an Eligible Employee to whom Options have been granted under the Scheme) to Grantee as per the discretion of the Board of Directors (which term shall be deemed to include any Committee, including the Nomination and Remuneration Committee, which the Board of Directors has constituted to exercise its powers, including the powers, conferred by this resolution) whose decision shall be final and binding.

The detailed terms and conditions for vesting will be governed by the Plan.

5. Maximum period within which the Options shall be vested:

Options granted on any date shall vest not later than a maximum of 4 (four) years from the date of grant of options as may be determined by the Board.

6. Exercise Price or Pricing Formula:

Under this Scheme, the Exercise Price of the Shares will be decided by the Board of Directors (which term shall be deemed to include any Committee, including the Nomination and Remuneration Committee, which the Board of Directors has constituted to exercise its

powers, including the powers, conferred by this resolution) subject to minimum of face value i.e. Rs. 5 per share

7. Exercise period and process of Exercise:

The Board shall decide the exercise period from time to time which can be extended up to four years from the vesting date(s).

The grantee can exercise the options at any time after the vesting date either in full or in tranches by making full payment of exercise price and applicable taxes and by execution of such documents as may be prescribed by the Committee, from time to time.

The Scheme will also permit cashless exercise of options. When a grantee exercises the option, the corresponding shares relating to such option exercised will be sold within a reasonable time on a stock exchange on which the shares are listed and publicly traded at the time of such cashless exercise, and the grantee will be entitled to receive the difference between the selling price and the exercise price for the options exercised by him after deducting taxes payable on exercise/sale, if any, and other amounts, expenses and charges due from him (including that in connection with the sale of shares).

For the purpose of implementing the cashless exercise, the Board shall be entitled to specify such procedures and/or mechanisms for exercise of the Options as may be necessary and the same shall be binding on the grantee.

The mode and manner of the exercise shall be communicated to the Grantees individually.

8. Appraisal process for determining the eligibility of Employees for the Scheme:

The Board of Directors may on the basis of all or any of the following criteria, decide on the Employees who are eligible for the Grant of Options under the Scheme, the number of Options to be Granted and the terms and conditions thereof.

- Longevity of Service: It will be determined on the basis of tenure of employment of an Employee in the Company / Group Company(ies) / SubsidiaryCompany(ies) / Associate Company(ies) / Holding Company.
- ➤ Performance of Employee: Employee's performance during the financial year in the Company / Group Company(ies) / Subsidiary Company(ies) / Associate company(ies)/Holding company on the basis of decided parameters.
- ➤ Performance of Company: Performance of the Company as per the standards to be set by the NRC/ Board of Directors from time to time.
- Any other criteria as decided by the NRC in consultation with Board of Directors from time to time.

9. The Maximum number of Options to be granted per Employee and in aggregate:

The maximum number of Options that may be granted pursuant to this Scheme shall not exceed 5% of the Paid-Up Equity Share Capital of the Company as on March 31, 2022, comprising into, 1,30,00,000 (One Crore Thirty Lakh) Options which shall be convertible into equal number of Shares.

Subject to availability of Options in the pool under the Scheme, the maximum number of Options that can be granted to any eligible Employee shall not exceed 1% of the issued capital of the Company at the time of grant.

10. The Maximum quantum of benefits to be provided per Employee under the scheme:

Unless otherwise determined by the Board, the maximum quantum of benefits underlying the Equity Shares acquired by the Employee will be the difference in the exercise price and the market price of the equity shares.

11. Whether the Scheme(s) is to be implemented and administered directly by the Company or through a Trust:

The Scheme shall be implemented through trust route wherein the Trust may acquire the Equity Shares from the following sources:

- **a)** Secondary Acquisition, and/or
- **b)** Fresh allotment of Shares by the Company.

Subject to applicable laws and the framework laid down by the Board of Directors, the Scheme shall be administered by the NRC which shall delegate the administrative powers to the Trust, as per the applicable laws, for proper administration of the Scheme.

Objects of the Trust: to carry out any activity for welfare of permanent employees and their relative, not limited only to health & education, skill development etc., but also to manage Employee Stock Option Scheme, distribution of wealth to share prosperity of the company, other benefits schemes covering wider category of employees of the Company, Subsidiaries & Associates.

12. Whether the Scheme involves new issue of shares by the company or Secondary Acquisition by the Trust or both:

The Scheme involves both Secondary Acquisitions of equity shares by the Trust / Direct allotment to the Trust by the Company.

13. The amount of loan to be provided for implementation of the Scheme by the Company to the Trust, its tenure, utilization, repayment terms, etc.:

The amount of interest free loan to be provided for implementation of the Scheme by the Company to the Trust shall not exceed the maximum limit prescribed under applicable laws, from time to time, presently not exceeding 5% of the paid-up share capital and free reserves on March 31 of preceding financial year (for purpose of reference it is ~Rs. 109.56 Crore as at March 31, 2022) as provided in Companies Act, 2013. The tenure of such loan shall be the point where the objects of the Trust are accomplished or the repayment of loan is made, whichever is earlier. The utilization of such loan shall be for the objects of the Trust as mentioned in the trust deed. The Trust shall repay the loan to the Company by utilizing the proceeds realized from exercise of Options by the Grantees and the accruals of the Trust during the tenure of the Scheme or termination of the Scheme.

14. The Maximum percentage of Secondary Acquisition (subject to limits specified under the regulations) that can be made by the Trust for the purposes of the Scheme:

The total number of Shares under Secondary Acquisition held by the Trust in pursuance to the Scheme or any other share based Employee benefit plan implemented in the past, shall at no time, exceed 5 (Five) percent of the Paid-up Equity Share Capital of the Company as at the end of the financial year immediately prior to the year in which the

Shareholder approval is obtained for such Secondary Acquisition in due compliance with the provisions of the SEBI (SBEB & SE) Regulations, as amended from time to time.

The secondary acquisition by the Trust in any financial year shall not exceed 2 (two) percent of the paid-up Equity Share Capital as at the end of the respective previous financial year as prescribed under the provisions of the SEBI (SBEB & SE) Regulations, as amended from time to time.

15. Disclosure and accounting policies:

The Company shall comply with the disclosure requirements and the accounting policies prescribed under Regulation 15 of the SEBI (SBEB & SE) Regulations or as may be prescribed by regulatory authorities from time to time.

16. The method which the Company shall use to value its Options:

The Company shall follow the Indian Accounting Standards / the Guidance Note on Accounting for Employee Share-based Payments and/or any relevant Accounting Standards as may be prescribed by the appropriate authorities from time to time, including the disclosure requirements prescribed therein.

17. Statement with regard to Disclosure in the Board's Report:

As the Company is adopting fair value method, presently there is no requirement for disclosure in the Board's report. However, if in future, the Company opts for expensing of share based employee benefits using the intrinsic value, then the difference between the employee compensation cost so computed and the employee compensation cost that shall have been recognized if it had used the fair value, shall be disclosed in the Board's report and the impact of this difference on profits and on earnings per share ("EPS") of thecompany shall also be disclosed in the Board's report.

18. Period of lock-in:

The Shares allotted to the Grantees pursuant to exercise of Options may be subject to such lock-in period from the date of allotment, as decided by the Board of Directors.

19. Terms & conditions for buyback, if any, of specified securities:

The Board of Directors will determine the procedure for buy-back of Options granted under the Scheme, if decided to be undertaken at any time by the Company, and the applicable terms and conditions, in accordance with the applicable laws.

In terms of Section 62 of the Companies Act, 2013 and Regulation 6 of Securities and Exchange Board of India (Share Based Employee Benefits and Sweat Equity) Regulations, 2021, the approval of the members is sought by way of Special Resolution for the approval of Welspun Corp Employee Benefit Scheme – 2022.

Therefore, your Board of Directors recommend the Special resolutions as set out at item nos. 7,8 and 9 for approval by members.

None of the Directors, Key Managerial Personnel of the Company, and any relatives of such Director, Key Managerial Personnel are in anyway concerned or interested in the resolution except to the extent of Equity Shares held by them in the Company or the options that may be granted under the Scheme.

ITEM NO. 10 - APPROVAL FOR PROVISION OF MONEY BY THE COMPANY FOR PURCHASE OF ITS OWN SHARES BY THE TRUST / TRUSTEES FOR THE BENEFIT OF EMPLOYEES UNDER WELSPUN CORP EMPLOYEE BENEFIT SCHEME - 2022.

In order to execute Welspun Corp Employee Benefit Scheme – 2022 through Trust Route, the Company is required to make provision of funds to the Trust so as to enable it to purchase the Equity Shares of the Company.

In terms of the provisions of Section 67 of the Companies Act, 2013 ("the Act") read with Rule 16 of Companies (Share Capital and Debentures) Rules, 2014, the provision by a company of money in accordance with any scheme approved by a company through special resolution, for the purchaseof, or subscription for, fully paid-up shares in the Company, if the purchase of, or the subscription for, the equity shares held by trustees for the benefit of the employees;

Therefore, the Board recommends the Special Resolution set out in Item No. 10 approval by the members.

The disclosures as per Rule 16 of Companies (Share Capital and Debentures) Rules, 2014, are as under:

- 1. The class of Employees for whose benefit the Scheme is being implemented and money is being provided for purchase of or subscription to Shares.
- **(a)** An Employee as designated by the Company, who is exclusively working in India or outside India; or
- **(b)** A director of the Company, whether a whole time director or not, including a non-executive director who is not a promoter or member of the promoter group, but excluding an independent director unless permitted by SEBI (SBEB & SE) Regulations; or

An employee as defined in sub-clauses (a) or (b), of a Group Company(ies) including Subsidiary Company(ies) or its Associate Company(ies), in India or outside India, or of a Holding Company of the Company,

but does not include:-

- **(a)** An Employee who is a promoter or a person belonging to the promoter group; or
- **(b)** A director who either himself or through his relative or through any body corporate directly or indirectly, holds more than ten percent of the outstanding Shares of the Company.

Note: In the event any of the above-referred excluded persons are permitted to be granted Options under Applicable Law - they shall also be considered an Employee for the purposes of this Scheme without any further approvals being required (other than approvals required by Applicable Law for such Grant).

Subject to availability of Options in the pool under the Scheme, the maximum number of Options that can be granted to any eligible Employee shall not exceed 1% of the issued capital of the Company at the time of grant.

	The particulars of the Trustee or Employees in	Name of the Trust: Welspun Corp Employee Welfare Trust Name of the Trustees:	
	whose favor such Shares are to be registered.	1) Mr. Yogesh Mehta	
	-	2) Mr. Paras Jain	
3.	Particulars of Trust.	Name of the Trust: Welspun Corp Employee Welfare Trust	
		Address of the Trust: Welspun House, 7th Floor, Kamala Mills Compound, S. B. Marg, Lower Parel, Mumbai – 400 013	
		Object of the Trust: Including, but not limited to: i) To carry out any activity for welfare of employees (including employee of the Company, subsidiaries, associates, immediate relatives of such employees).	
		ii) to subscribe to, acquire and hold Shares issued and allotted by Welspun Corp Limited ("Settlor") or from market by way of secondary acquisition for the purpose of implementing various Employee Benefit Scheme(s) by whatever name called including Welspun Corp Employee Benefit Scheme – 2022, and upon such terms and conditions as the Settlor may from time to time specify.	
		iii) To raise funds through loans or any other form of financial assistance with or without interest, as may be permissible under applicable laws, from the Settlor or beneficiary or any third party for acquiring or subscribing the Shares for the purpose of Employee Benefit Scheme(s) by whatever name called.	
		iv) To take and receive any gift or money, goods or property (including all movables and immovable) for any one or more of the objects of the Trust.	
		v) To hold on behalf of and for the benefit of each Beneficiary, any accretions or earnings on such Shares, in accordance with the provisions of the Deed until the Shares have been transferred to the Beneficiaries.	
		vi) To acquire and hold by way of lease, sub-lease, hire, gift any lands, buildings and such other movable or immovable asset as the Trustee may decide from time to time.	
		vii) To invest the funds of the Trust not immediately required in or upon any investments, instruments or properties as contemplated herein the Article 41 of the Deed in accordance with the provisions of law, subject to and in compliance with the provisions of the SEBI (SBEB) Regulations.	
		viii) To make arrangement for financing Trust's activities and for said purpose to secure resources through loan, credits or otherwise from institutions, body corporates or persons, and for the said purpose to execute all such documents as may be required and to encumber, deal with or charge any properties or assets of the Trust.	
		ix) To obtain contributions from the Employees or any other persons, in general or for a specific purpose and to allocate funds towards the attainment of the said objectives.	

		x) To do all such other lawful things as may be necessary, incidental or conducive to the attainment of the above objects.
4.	Name, Address, Occupation and Nationality of Trustees.	1. Name: Mr. Yogesh Mehta Address: 1801, 18th Floor, Raheja Regency, Road no. 29, Sion (East), Mumbai 400022 Occupation: Professional Nationality: Indian
		 Name: Mr. Paras Jain Address: A907, Oberoi Splendor, Jogeshwari Vikroli Link Road, Jogeshwari (East), Mumbai 400060 Occupation: Professional Nationality: Indian
5.	Relationship of	None
	Trustees with Promoters, Directors or	
	Key Managerial	
	Personnel, if any.	
6.	Any interest of Key	The Key Managerial personnel and Directors are interested in
	Managerial Personnel,	Welspun Corp Employee Benefit Scheme - 2022 only to the
	Directors or Promoters	extent of Equity Shares held by them in the Company or the
	in such Scheme or Trust and effect	options that may be granted under the Scheme.
	thereof.	
7.	The detailed particulars	The Employees will be entitled to exercise the options granted
	of benefits which will	to them at the Exercise Price during the exercise period pursuant
	accrue to the Employees	to Welspun Corp Employee Benefit Scheme – 2022.
	from the	
	implementation of the	
8.	Scheme The details about who	The Trust would be considered as the registered Shareholder of
0.	would exercise and	the Company till the date of transfer of Equity Shares to the
	how the voting rights in	Employees.
	respect of the shares to	1 1
	be purchased or	As long as SEBI Regulations do not allow, the Trustees shall not
	subscribed under the	be entitled to vote in respect of any shares or securities held by
	scheme would be exercised	the Trust.
		Once the equity shares are transferred to the Employees upon their Exercise, then the Employees will be treated as the Shareholder(s) of the Company and shall exercise the right to vote in respect of such equity shares.

None of the Directors, Key Managerial Personnel of the Company, and any relatives of such Director, Key Managerial Personnel is in any way concerned or interested, financially or otherwise, in these resolutions except to the extent of Equity Shares held by them in the Company or the Options that may be granted under the said Scheme.

ITEM NO. 11: APPROVAL FOR THE MODIFICATION TO THE WELSPUN EMPLOYEE STOCK OPTION PLAN - 2005.

With a view to attract, motivate, retain and incentivize the employees motivate employees of the Company by way of rewarding their performance and to enable them to participate in the long-term growth and financial success of the organization, with a common objective of maximizing the shareholder value, the Company had implemented the Welspun Employee Stock Option Plan - 2005 ("ESOP Scheme").

The ESOP Scheme was originally approved vide shareholders' resolution dated September 30, 2005 in due compliance with the provisions of the then applicable laws and rules framed thereunder. However, thereafter, there have been significant regulatory changes, namely introduction of the Securities and Exchange Board of India (Share Based Employee Benefits and Sweat Equity) Regulations, 2021.

It is thought expedient to amend/ update the ESOP Scheme with a view to align the ESOP Scheme and ensure compliance with the provisions of the Securities and Exchange Board of India (Share Based Employee Benefits and Sweat Equity) Regulations, 2021. Further, as the ESOP Scheme was implemented couple of years ago, terms of the ESOP Scheme are sought to be varied for the benefit of employees and with a view to ensure efficient implementation and administration.

In terms of Section 62 of the Companies Act, 2013 and the provisions of the Companies (Share Capital and Debenture) Rules, 2014 and given the details of amendments, rationale thereof and beneficiaries of such variation as per Regulation 7(4) of the Securities and Exchange Board of India (Share Based Employee Benefits and Sweat Equity) Regulations, 2021, the approval of the Members is sought by way of Special Resolution for the approval of the variation to terms of the ESOP Scheme.

The details of the variation in the ESOP Scheme is as under:

Clause	Existing Provision	New Provision	
No.			
7 (a)	equity shares of the company rounded off to the nearest higher rupee, prior to the date of grant.	granted by the Company at a price of Rs. 100/- per Employee Stock Option. Payment of the Exercise Price shall be made by a crossed cheque or a demand draft drawn in favour of the Company or in such other manner as the Nomination & Remuneration	

Aligning the ESOP Scheme with the Companies Act, 2013 read with the rules made thereunder and the Securities and Exchange Board of India (Share Based Employee Benefits and Sweat Equity) Regulations, 2021 as amended from time to time along with circulars, notifications, and guidelines issued thereunder.

The Board recommends the resolution set out at Item No. 11 of this Notice to the Members for their consideration and approval by way of Special Resolution. The amended ESOP Scheme shall be applicable from the date of passing of this resolution.

Subject to approval of the Members, the Nomination and Remuneration Committee and the Board of Directors of the Company have respectively approved the aforesaid proposed amendments vide their resolution dated May 27, 2022.

None of the aforesaid proposed modifications are detrimental to the interests of any existing option grantees as the modifications are intended to be prospective. Certain amendments

(irrespective of beneficial or detrimental) may be retrospective to the extent required under applicable laws. The beneficiaries of such variation shall be the option grantees under the ESOP Scheme.

Mr. Vipul Mathur – Managing Director & CEO is interested in the resolution on account of being the Option holder and proposed grantee of the Options under the ESOP Scheme.

ITEM NO. 12 - RE-APPOINTMENT OF MR. VIPUL MATHUR

Mr. Vipul Mathur, who was appointed as the Managing Director & CEO of the Company for a period 5 years commencing from December 1, 2017 to November 30, 2022 vide the resolution passed by the shareholders at 23rd Annual General Meeting of the Company held on August 14, 2018, is a well-known figure in the global pipe industry. Network of his acquaintances and relationships run across all geographies due to his warm personal style and long years of marketing experience (~30 years) in this industry. Mr. Mathur has been associated with Welspun since 2001 and has contributed significantly towards the growth of the Company by providing his leadership roles in India and Middle East. He attributes his career success to hardwork and perseverance. Prior to his elevation as MD and CEO in 2017, Mr. Mathur was officiating as the COO for the Company.

Under his leadership, the Company has successfully catered to some of the most critical pipeline projects in the world.

Considering the *above experience and qualities, the* contributions made by him in growth of the Company, the Board of Directors of the Company at its meeting held on May 27, 2022 (based on the recommendation of the Nomination and Remuneration Committee) has approved reappointment of Mr. Vipul Mathur as the Managing Director and Chief Executive Officer of the Company for a second tenure of appointment w.e.f. December 1, 2022 to November 30, 2027 at a remuneration mentioned in the resolution No. 12, subject to necessary approvals as may be required under the Act or otherwise.

Relevant Details pursuant to Regulation 36(3) of SEBI (Listing Obligations and Disclosure Requirements) Regulations, 2015.

Name	Mr. Vipul Mathur
Date of Birth	21.03.1970
Date of Appointment	01.12.2022
Qualifications	Science Graduate, Post Graduate (MBA-Marketing)
Nature of his expertise in specific functional	Rich experience in heavy electrical equipment,
areas	manufacturing of pipes, Oil & gas etc. Strategy, Finance,
	Marketing and Contract Management, Commercial, Legal &
	Procurement, Digital Transformation, Greenfield project.
Disclosure of relationships with other	None
Directors and Key Managerial Personnel	
Names of companies in which the person	Non-Executive Director in :
also holds the directorship	 East Pipes Integrated Company for Industry*,
	 Welspun Pipes Inc.[®],
	Welspun Tubular LLC®,
	Welspun Global Trade LLC [®]
	Welspun DI Pipes Limited^
	Welspun Metallics Limited#
	Welspun Specialty Solutions Limited ^{\$}
	Gladiator Consultancy Private Limited
	Whole-time Director (not drawing any remuneration) in :
	None

Chairman/Member of the Committee of the	Member - Four
Board of directors	
Names of companies and committees, of its	Welspun Corp Limited - Member of the Risk Management
Boards, in which the person holds	Committee, the ESG & CSR Committee, the Share Transfer
membership	& Investor Grievance and Stakeholders' Relationship
	Committee and the Finance & Administration Committee.
No. of shares held in the Company	11,000
No. of Board meetings attended	9 meetings out of 9 meetings held during FY 2021-22.

 [@] Wholly Owned Subsidiary of the Company in United States of America
 * Associate of the Company in Kingdom of Saudi Arabia.
 ^ Wholly Owned subsidiary of the Company in India.
 # Joint Venture and Subsidiary of the Company in India.
 \$ Subsidiary of the Company in India

Relevant details pursuant to the Companies Act, 2013.

Sr.			Particulars				
I.	Genera	al Information					
	(1)	Nature of Industry	Manufacturing of Steel Pipes and Coating of pipes.				
	(2)	Date of	May 12, 1995				
		commencement of					
		business of the					
	(2)	Company					. 7700
	(3)	Financial	D (* 1	2022		s. in Crore, e	
		performance of the Company based on	Particulars	2022	2021	2020	2019
		given indicators	Total Income	5,770.48	6,150.32	4,655.23	4,262.06
		(Standalone)	Profit /(Loss) After Tax	485.71	1,025.14	268.14	(277.21)
		(Standarone)	Equity Share Capital	130.47	130.44	130.44	132.61
			Reserves and Surplus	2,936.35	2,578.00	1,429.97	1,504.40
			Earning/ Per Equity Share (EPS) (Basic) Rs.	18.61	39.02	10.18	(10.45)
	(4)	Foreign Investment or	The Company is a listed con				gn equity
		collaborations	share holdings in the Company were 21,394,059 (8.20%). The Company has made investment in the subsidiaries in United States of America,—and Mauritius. The value of total investments as per the latest audited financial statements as at March 31, 2022 was Rs. 29.89 crore.				
II.	Inform	ation about the					
	Appoin						
	(1)	Background details	Mr. Mathur has rich industry experience and excellent managerial skills, leadership quality.				
			Before joining the Company, he has worked for over 11 years as marketing executive with various corporate groups operating in the field of heavy electrical equipment, manufacturing of pipes, Oil & gas etc.				
	(2)	Past Remuneration	Fixed Cash Remuneration R				
			the Company's policies, Var	riable pay of I	Rs. 1.20 Cro	ore, 15,00,000	Employee
			Stock Options.				
	(3)	Recognition / Awards	1. India's Most Trusted CEO 2018 - WCRC LEADERS ASIA.				
			2. Steel CEO of the Year (Sector: Hall of Fame) - The SUFI Steel Awards 2018.				
			3. CEO with HR Orientation Award 2019 by World HRD Congress		ss		
	(4)	Job profile and his suitability	Well-known figure in the global pipe industry. Network of his acquaintances and relationships run across all geographies due to his warm personal style and long years of marketing experience (~30 years) in this industry. Mr.				
			and long years or marketin	6 experience	(30 years	, 111 1113 1110	4011 y . 1V11 .

			significantly towards the growth of the Company by providing his leadership roles in India and Middle East. Under his leadership, the Company has achieved asset light model by way of sale of the Company's Plates & Coil Mill division at Anjar. Thus resulting in achieving improvement in its profitability ratios and return ratios, strengthening of the balance sheet by providing significant liquidity to your Company and deleveraging the balance sheet. Further, the Company had completed acquisition of steel business undertaking of Welspun Steel Limited pursuant to a scheme of arrangement as sanctioned by the Hon'ble NCLT vide its order pronounced on March 16, 2022.
			Further, the Company diversified in to Pig Iron and DI Pipes business and implementing these projects in the vicinity of the Company's existing pipe & coating facilities in Anjar. Further, the Company is planning to diversify in to other businesses as recently approved by the shareholders such as Iron, Bars/Rebars, Sponge Iron/ DRI, Marine Fabrication, Industrial Fabrication, Alloy Steel, Renewable Energy etc
			The above experience and qualities makes him suitable for spearheading the Company's business and suitable for the position of the Managing Director & CEO.
	(5)	Remuneration proposed	As mentioned in the text of the resolution no. 12
	(6)	Comparative remuneration profile with respect to industry, size of the Company, profile of the position and person (in case of expatriates the relevant details would be with respect to the country of his origin)	Considering the size of the Company's turnover, his experience in the industry and the responsibilities shouldered by him of the enhanced business activities of the Company and its subsidiaries, the remuneration proposed is comparable with the similar position in the industry.
	(7)	Pecuniary relationship directly or indirectly with the Company, or relationship with the managerial personnel, if any.	No, except receiving remuneration and employee stock options granted and proposed to be granted, he does not have any other pecuniary relationship with Company or any managerial personnel.
III	(1)	Reason for loss or inadequate profit	Not applicable
	(2)	Steps taken or proposed to be taken for improvement	Not applicable
	(3)	Expected increase in productivity and profits in measurable terms	Not applicable

Mathur has been associated with Welspun since 2001 and has contributed

It is hereby confirmed that the Company has not committed any default in respect of any of its debts or interest payable thereon in the preceding and the current financial year.

Mr. Mathur is not disqualified from being appointed as Director in terms of Section 164 of the Companies Act, 2013 or debarred from holding the office of director by virtue of SEBI order or any other authority.

Except Mr. Mathur, himself, the Managing Director and CEO, none of the key managerial personnel or directors of the Company or their relatives may be deemed to be concerned or interested, financially or otherwise, set out at Item No. 12 of the accompanying Notice.

In terms of Regulation 17 of the SEBI (LODR) Regulations, 2015, the Board recommends passing of the Special Resolution set out at Item No. 12 of the accompanying Notice for approval by the Members of the Company.

Members' approval is sought by way of a special resolution proposed under item no. 12.

ITEM NO. 13 - RATIFICATION OF PAYMENT OF REMUNERATION TO THE COST AUDITORS

Members are hereby informed that pursuant to the recommendation of the Audit Committee, the Board of Directors appointed M/s. Kiran J. Mehta & Co., Cost Accountants as the Cost Auditors of the Company for the financial year ending March 31, 2023 in terms of the requirements under applicable laws at the remuneration as mentioned in the resolution No. 13 of the Notice.

Pursuant to Rule 14 of the Companies (Audit and Auditors) Rules, 2014, the remuneration proposed to be paid to the Cost Auditor is required to be ratified by the members.

In terms of Regulation 17 of the SEBI (LODR) Regulations, 2015, the Board recommends passing of the ordinary resolution set out at Item No. 13 of the accompanying Notice for approval by the members of the Company.

None of the Directors or Key Managerial Personnel of the Company or their relatives may be deemed to be concerned or interested, financially or otherwise, in the resolution set out at Item No.13.

ITEM NO. 14 - PRIVATE PLACEMENT OF SECURITIES UP TO RS. 500 CRORES.

In terms of Section 42 of the Companies Act, 2013 read with Rule 14 of the Companies (Prospectus and Allotment of Securities) Rules, 2014 (the Rules), a Company shall not make private placement of its securities unless the proposed offer of securities or invitation to subscribe to securities has been previously approved by the members of the Company by a special resolution. In case of an offer or invitation for offer of non-convertible debentures (NCDs) and/or commercial papers (CPs) the Company can pass a special resolution once in a year for all the offers or invitations to be made for such NCDs / CPs during the year.

In order to finance ongoing capital requirements at lower costs with flexibility and to give more visibility of the Company to the financial market, the Company may offer or invite subscription for securities including but not limited to secured/unsecured redeemable, non-convertible debentures, commercial papers in one or more series/ tranches on private placement, issuable/redeemable at discount/par/premium.

The Company seeks to pass an enabling resolution to borrow funds from time to time by offer of securities including but not limited to non-convertible debentures / commercial papers in one or more series/tranches provided however that the amount of such borrowing not to exceed at any time Rs. 500 crores (Rupees Five Hundred Crores only), at a discount or at par or at a premium and at such interest as may be appropriate considering the prevailing money market conditions at the time of the borrowing.

The Company's borrowing limit (apart from temporary loans obtained from the Company's bankers in the ordinary course of business) approved by the members vide the resolution dated September 11, 2014 is "Paid-up capital and Free Reserves plus Rs. 2,500 Crore (Rupees Two Thousand Five Hundred Crore Only)" plus the limits approved by the Shareholders of Welspun Steel Limited vide their resolution dated September 30, 2014 is to be merged with the Company's limits pursuant to the Scheme of Arrangement between Welspun Steel Limited ("Demerged Company") and Welspun Corp Limited ("Resulting Company") as sanctioned by the Hon'ble National Company Law Tribunal, Ahmedabad Bench vide its order pronounced on March 16, 2022. As on March 31, 2022, the aggregate of the paid-up capital and free reserves (including securities premium) of the Company stood at Rs. 3,262.01 crores and the Company's outstanding long term borrowings as at March 31, 2022 stood at Rs. 476 crores. Hence, the approval sought for offer of securities including but not limited to non-convertible debentures/commercial paper, shall be within the overall borrowing limits of the Company.

In terms of Regulation 17 of the SEBI (LODR) Regulations, 2015, the Board recommends passing of the special resolution set out at Item No. 14 of the accompanying Notice for approval by the members of the Company.

None of the Directors or Key Managerial Personnel of the Company or their relatives may be deemed to be concerned or interested, financially or otherwise, in the resolution set out at Item No. 14.

By Order of the Board

Place: Mumbai Date: June 27, 2022 Sd/-Pradeep Joshi Company Secretary FCS-4959

NOTES

- 1. In view of the COVID-19 pandemic, social distancing is a norm to be followed and pursuant to the Circular No. 14/2020 dated April 08, 2020, Circular No.17/2020 dated April 13, 2020 issued by the Ministry of Corporate Affairs followed by Circular No. 20/2020 dated May 05, 2020, Circular No. 02/2021 dated January 13, 2021, Circular No. 19/2021 dated December 08, 2021, Circular No. 21/2021 dated December 14, 2021 and Circular No. 2/2022 dated May 05, 2022 ("MCA Circulars") and Circular number SEBI / HO / CFD / CMD1 / CIR / P/2020/79 dated May 12, 2020 as amended by Circular number SEBI/HO/CFD/CMD2/CIR/P/2021/11 dated January 15, 2021 issued by the Securities and Exchange Board of India ("SEBI Circulars")) physical attendance of the Members to the General Meeting venue is not required and annual general meeting (AGM) be held through video conferencing (VC) or other audio visual means (OAVM). Hence, Members can attend and participate in the ensuing General Meeting through VC/OAVM.
- 2. Pursuant to the MCA Circulars and the SEBI Circular, the facility to appoint proxy to attend and cast vote for the members is not available for this General Meeting. However, the Body Corporates are entitled to appoint authorized representatives to attend the General Meeting through VC/OAVM and participate thereat and cast their votes through e-voting.
- 3. The Members can join the General Meeting in the VC/OAVM mode 15 minutes before and after the scheduled time of the commencement of the Meeting by following the procedure mentioned in the Notice. The facility of participation at the AGM through VC/OAVM will be made available for 1000 members on first come first served basis. This will not include large Shareholders (Shareholders holding 2% or more shareholding), Promoters, Institutional Investors, Directors, Key Managerial Personnel, the Chairpersons of the Audit Committee, Nomination and Remuneration Committee and Stakeholders Relationship Committee, Auditors etc. who are allowed to attend the AGM without restriction on account of first come first served basis.

- 4. Participation of members through VC will be reckoned for the purpose of quorum for the General Meeting as per section 103 of the Companies Act, 2013 ("the Act").
- 5. Members of the Company under the category of Institutional Investors are encouraged to attend and vote at the General Meeting through VC. Corporate members intending to authorize their representatives to participate and vote at the meeting are requested to send a certified copy of the Board resolution / authorization letter to the Company or upload on the VC portal / e-voting portal.
- 6. The Register of Directors and Key Managerial Personnel and their shareholding, maintained under Section 170 of the Act, and the Register of Contracts or Arrangements in which the directors are interested, maintained under Section 189 of the Act, will be available electronically for inspection by the members during the General Meeting. All documents referred to in the Notice will also be available for electronic inspection without any fee by the members from the date of circulation of this Notice up to the date of General Meeting, i.e. July 29, 2022. Members seeking to inspect such documents can send an email to CompanySecretary_WCL@welspun.com.
- 7. Members whose shareholding is in electronic mode are requested to direct notifications about change of address and updates about bank account details to their respective depository participants(s) (DP). Members whose shareholding is in physical mode are requested to opt for the Electronic Clearing System (ECS) mode to receive dividend on time in line with the Circulars. We urge members to utilize the ECS for receiving dividends.
- 8. Members may note that the Board of Directors, in its meeting held on May 27, 2022 have recommended a final dividend @100% (Re. 5 per share). The record date for the purpose of final dividend for fiscal 2022 was June 10, 2022. The final dividend, once approved by the members in the ensuing AGM will be paid on or after the date of AGM, electronically through various online transfer modes to those members who have updated their bank account details. For members who have not updated their bank account details, dividend warrants / demand drafts / cheques will be sent out to their registered addresses once the postal facility is available.

To avoid delay in receiving the dividend, members are requested to update their KYC with their depositories (where shares are held in dematerialized mode) and with the Company's Registrar and Transfer Agent (RTA) (where shares are held in physical mode) to receive the dividend directly into their bank account on the payout date.

9. Deduction of Tax

As you are aware, as per the provisions of the Income Tax Act, 1961 (Act), as amended by the Finance Act, 2020, dividend paid or distributed by a Company on or after April 1, 2020, shall be taxable at the hands of shareholders. The Company is required to deduct tax at source from dividend paid to the shareholders, if approved at the Annual General Meeting (AGM) of the Company.

I. For Resident Shareholders:

Tax is required to be deducted at source under Section 194 of the Act, at the rate of 10% on the amount of dividend where shareholders have registered their valid Permanent Account Number (PAN). In case, shareholders do not have PAN / have not registered their valid PAN details in their account, TDS at the rate of 20% shall be deducted under Section 206AA of the Act.

a. Resident Individuals:

No tax shall be deducted on the dividend payable to resident individuals if:

- i. Total dividend amount to be received by them during the Financial Year (FY) 2022-23 does not exceed Rs.5,000/-; or
- ii. The shareholder provides Form 15G (applicable to individual) / Form 15H (applicable to an Individual above the age of 60 years), provided that all the required eligibility conditions are met. Please note that all fields are mandatory to be filled up and

Company may at its sole discretion reject the form if it does not fulfil the requirement of law..

iii. Exemption certificate is issued by the Income-tax Department, if any.

b. Resident Non-Individuals:

No tax shall be deducted on the dividend payable to the following resident non-individuals where they provide prescribed details and documents.

- i. Insurance Companies: Self declaration that it qualifies as 'Insurer' as per section 2(7A) of the Insurance Act, 1938 and has full beneficial interest with respect to the ordinary shares owned by it along with self-attested copy of PAN card and certificate of registration with Insurance Regulatory and Development Authority (IRDA)/ LIC/ GIC.
- ii. Mutual Funds: Self-declaration that it is registered with SEBI and is notified under Section 10 (23D) of the Act along with self-attested copy of PAN card and certificate of registration with SEBI.
- iii. Alternative Investment Fund (AIF): Self-declaration that its income is exempt under Section 10 (23FBA) of the Act, and they are registered with SEBI as Category I or Category II AIF along with self-attested copy of the PAN card and certificate of AIF registration with SEBI.
- iv. **New Pension System (NPS) Trust:** Self-declaration that it qualifies as NPS trust and income is eligible for exemption under section 10(44) of the Act and being regulated by the provisions of the Indian Trusts Act, 1882 along with self-attested copy of the PAN card.
- v. **Other Non-Individual shareholders:** Self-attested copy of documentary evidence supporting the exemption along with self-attested copy of PAN card.
- c. *In* case, shareholders (both individuals or non-individuals) provide certificate under Section 197 of the Act, for lower / NIL withholding of taxes, rate specified in the said certificate shall be considered, on submission of self-attested copy of the same.

II. For Non-resident Shareholders:

- a. Taxes are required to be withheld in accordance with the provisions of Section 195 of the Act as per the rates as applicable. As per the relevant provisions of the Act, the withholding tax shall be at the rate of 20% (plus applicable surcharge and cess) on the amount of dividend payable to them. In case, non-resident shareholders provide a certificate issued under Section 197/195 of the Act, for lower/ Nil withholding of taxes, rate specified in the said certificate shall be considered, on submission of self-attested copy of the same.
- b. Further, as per Section 90 of the Act, the non-resident shareholder has the option to be governed by the provisions of the Double Tax Avoidance Treaty (DTAA) between India and the country of tax residence of the shareholder, if they are more beneficial to them. For this purpose, i.e., to avail Tax Treaty benefit, the non-resident shareholders are required to provide the following:
 - i. Self-attested copy of the PAN card allotted by the Indian Income Tax authorities. In case, PAN is not available, the non-resident shareholder shall furnish (a) name, (b) email id, (c) contact number, (d) address in residency country, (e) Tax Identification Number of the residency country.
 - ii. Self-attested copy of Tax Residency Certificate (TRC) (for financial year April 1, 2022 to March 31, 2023) obtained from the tax authorities of the country of which the shareholder is a resident.

- iii. Self-declaration in Form 10F.
- iv. Self-declaration by shareholder of meeting treaty eligibility requirement and satisfying beneficial ownership requirement. (for financial year April 1, 2022 to March 31, 2023).
- v. In case of Foreign Institutional Investors and Foreign Portfolio Investors, copy of SEBI registration certificate.
- vi. In case of shareholder being tax resident of Singapore, please furnish the letter issued by the competent authority or any other evidences demonstrating the non-applicability of Article 24 Limitation of Relief under India-Singapore Double Taxation Avoidance Agreement (DTAA).

It is recommended that shareholders should independently satisfy their eligibility to claim DTAA benefit including meeting of all conditions laid down by DTAA.

Kindly note that the Company is not obligated to apply beneficial DTAA rates at the time of tax deduction / withholding on dividend amounts. Application of beneficial rate as per DTAA for the purpose of withholding taxes shall depend upon completeness and satisfactory review by the Company of the documents submitted by the non-resident shareholder.

c. In case of Global Depositary Receipt (GDR) holders, taxes shall be withheld at 10% plus applicable surcharge and cess in accordance with provisions of Section 196C of the Act, only if they provide self-attested copy of the PAN Card. In case, no PAN details are made available, tax will be deducted at 20% plus applicable surcharge and cess.

Accordingly, in order to enable us to determine the appropriate withholding tax rate applicable, we request you to provide these details and documents as mentioned, above, on or before July 22, 2022 (cut off period). Any documents submitted after cut-off period will be accepted at sole discretion of the Company.

III. TDS to be deducted at higher rate in case of non-filers of Return of Income

The provisions of Section 206AB require the deductor to deduct tax at higher of the following rates from amount paid/ credited to specified person:

- i. At twice the rate specified in the relevant provision of the Act; or
- ii. At twice the rates or rates in force; or
- iii. At the rate of 5%

As per Central Board of Direct Taxes vide Circular No. 11 of 2021 dated June 21, 2021, for determining TDS rate on Dividend, the Company will be using functionality of the Incometax department to determine the applicability of Section 206AB of the Act.

The non-resident who does not have the permanent establishment is excluded from the scope of a specified person.

PAYMENT OF DIVIDEND

The dividend on Equity Shares for FY 2021-22, once approved by the shareholders of the Company at the AGM, will be paid after deducting the tax at source as under:

A. FOR RESIDENT SHAREHOLDERS:

Nil withholding in case the total dividend paid is up to Rs.5,000/-.

- Nil withholding for resident shareholders in case Form 15G/Form 15H (as applicable) is submitted along with self-attested copy of the PAN linked to Aadhar. (*Please note that the duly filled up forms submitted through your registered email ID will be accepted*)
- NIL/ Lower withholding tax rate on submission of self-attested copy of the certificate issued under Section 197 of the Act.
- 10% for resident shareholders in case PAN is provided / available.
- 20% for resident shareholders if copy of PAN is not provided / not available or resident shareholder is specified person under section 206AB as per compliance check utility of income tax department.

B. FOR NON-RESIDENT SHAREHOLDERS:

- Tax treaty rate (based on tax treaty with India) for beneficial non-resident shareholders, as
 applicable will be applied on the basis of documents submitted by the non-resident
 shareholders.
- NIL / Lower withholding tax rate on submission of self-attested copy of the certificate issued under Section 195/197 of the Act.
- 10% plus applicable surcharge and cess for GDR holders if they provide self-attested copy of the PAN card in accordance with provisions of Section 196C of the Act.
- 20% plus applicable surcharge and cess for non-resident shareholders in case the above mentioned documents are not submitted.
- Higher rate as discussed in point III above in case of non-filers of Return of Income, as applicable.

c. <u>FOR SHAREHOLDERS HAVING MULTIPLE ACCOUNTS UNDER DIFFERENT STATUS</u> / CATEGORY:

Shareholders holding Ordinary shares under multiple accounts under different status / category and single PAN, may note that, higher of the tax as applicable to the status in which shares held under a PAN will be considered on their entire holding in different accounts.

It is further clarified that in cases where shareholders hold both, Fully Paid-up Ordinary Shares and Partly Paid-up Ordinary Shares of the Company, the total dividend amount will be clubbed on the basis of the PAN of the Shareholder and tax as applicable will be deducted.

In terms of Rule 37BA of the Income Tax Rules 1962, if dividend income on which tax has been deducted at source is assessable in the hands of a person other than the deductee, then such deductee should file declaration with Company in the manner prescribed in the Rules.

SUBMISSION OF TAX RELATED DOCUMENTS:

Resident Shareholders

The aforesaid documents such as Form 15G/ 15H, documents under section 196, 197A, etc. can be sent by email to CompanySecretary_WCL@welspun.com; rnt.helpdesk@linkintime.co.in on or before July 22, 2022 to enable the Company to determine the appropriate TDS / withholding tax rate applicable. Any communication on the tax determination/deduction received post July 22, 2022 shall not be considered.

Non-Resident Shareholders

Shareholders are requested to send the scanned copies of the documents mentioned above at the email id CompanySecretary_WCL@welspun.com; rnt.helpdesk@linkintime.co.in.

Documents sent to any other email ids may lead to non-submission of documents and attract TDS as per the provisions of the Act.

These documents should reach us <u>on or before July 22, 2022.</u> In order to enable the Company to determine and deduct appropriate TDS / withholding tax rate. No communication on the tax determination / deduction shall be entertained post <u>July 22, 2022.</u> It may be further noted that in case the tax on said dividend is deducted at a higher rate in the absence of receipt of the aforementioned details/documents from you, there would still be an option available with you to file the return of income and claim an appropriate refund, if eligible.

The tax credit can also be viewed in Form 26AS by logging in with your credentials (with valid PAN) at TRACES https://www.tdscpc.gov.in/app/login.xhtml or the e-filing website of the Income Tax department of India https://www.incometaxindiaefiling.gov.in/home

- 10. Members wishing to claim dividends that remain unclaimed are requested to correspond with the RTA as mentioned above, or with the Company Secretary, at the Company's registered office. Members are requested to note that dividends that are not claimed within seven years from the date of transfer to the Company's Unpaid Dividend Account, will be transferred to the Investor Education and Protection Fund (IEPF). Shares on which dividend remains unclaimed for seven consecutive years shall be transferred to the IEPF as per Section 124 of the Act, read with applicable IEPF rules.
- 11. Pursuant to the provisions of Section 108 of the Companies Act, 2013 read with Rule 20 of the Companies (Management and Administration) Rules, 2014 (as amended) and Regulation 44 of SEBI (Listing Obligations & Disclosure Requirements) Regulations 2015 (as amended), and the MCA Circulars, the Company is providing facility of remote e-voting to its Members in respect of the business to be transacted at the General Meeting. For this purpose, the Company has entered into an agreement with National Securities Depository Limited (NSDL) for facilitating voting through electronic means, as the authorized agency. The facility of casting votes by a member using remote e-voting system as well as venue voting on the date of the General Meeting will be provided by NSDL. Members who have cast their votes by remote e-voting prior to the General Meeting may participate in the General Meeting but shall not be entitled to cast their votes again. The manner of voting remotely by members holding shares in dematerialized mode, physical mode and for members who have not registered their email addresses is provided in the Instructions For E-Voting Section which forms part of this Notice.
- 12. In line with the MCA Circulars and the SEBI Circulars, the Notice calling the General Meeting has been uploaded on the website of the Company at www.welspuncorp.com. The Notice can also be accessed from the websites of the Stock Exchanges i.e. BSE Limited and National Stock Exchange of India Limited at www.bseindia.com and www.nseindia.com respectively and the General Meeting Notice is also available on the website of NSDL (agency for providing the Remote e-Voting facility) i.e. www.evoting.nsdl.com.
- 13. In compliance with the MCA Circulars and the SEBI Circulars, the Annual Report for the Financial Year 2021-22, the Notice of the AGM, instructions for e-voting are being sent only through electronic mode to those members whose email addresses are registered with the Company / depository participant(s).
- 14. We urge members to support our commitment to environmental protection by choosing to receive the Company's communication through email. Members holding shares in demat mode, who have not registered their email addresses are requested to register their email addresses with their respective depository participants, and members holding shares in physical mode are requested to update their email addresses with the Company's RTA at rnt.helpdesk@linkintime.co.in; bonds.helpdesk@linkintime.co.in, to receive copies of the Annual Report for the Financial Year 2021-22 in electronic mode. Members may provide their detail in the sheet annexed to this Notice.
- 15. All the correspondence pertaining to shareholding, transfer of shares, transmission etc. should be lodged at the Company's Share Registrar and Transfer Agent: Link Intime India Private Ltd., Unit: Welspun Corp Limited, C 101, 247 Park, L B S Marg, Vikhroli (West) Mumbai-400 083.

Tel No: +91 22 49186000, Fax: +91 22 49186060,

Email-rnt.helpdesk@linkintime.co.in; bonds.helpdesk@linkintime.co.in.

- 16. Additional information, pursuant to Regulation 36 of the Listing Regulations, in respect of the directors seeking appointment / reappointment at the AGM, forms part of this Notice.
- 17. SEBI has mandated the submission of the Permanent Account Number (PAN) by every participant in the securities market. Members holding shares in electronic form are, therefore, requested to submit their PAN to their depository participant(s). Members holding shares in physical form are required to submit their PAN details to the RTA.
- 18. As per the provisions of Section 72 of the Act, the facility for making nomination is available for the Members in respect of the shares held by them. Members who have not yet registered their nomination are requested to register the same by submitting Form No. SH-13. Members are requested to submit these details to their DP in case the shares are held by them in electronic form, and to the RTA, in case the shares are held in physical form.
- 19. The members who wish to nominate, any person to whom his securities shall vest in the event of his death may do so by submitting the attached nomination Form to the Company or the Registrar and Transfer Agent of the Company. A nomination may be cancelled, or varied by nominating any other person in place of the present nominee, by the holder of securities who has made the nomination, by giving a notice of such cancellation or variation.
- 20. Since the General Meeting will be held through VC or OAVM in accordance with the Circulars, the route map, proxy form and attendance slip are not attached to this Notice.

21. THE INSTRUCTIONS FOR MEMBERS FOR REMOTE E-VOTING AND JOINING GENERAL MEETING ARE AS UNDER ARE AS UNDER:-

The remote e-voting period begins on Tuesday, July 26, 2022 at 09:00 a.m. and ends on Thursday, July 28, 2022 at 5:00 p.m. The remote e-voting module shall be disabled by NSDL for voting thereafter. The Members, whose names appear in the Register of Members / Beneficial Owners as on the record date (cut-off date) i.e. Friday, July 22, 2022, may cast their vote electronically. The voting right of shareholders shall be in proportion to their share in the paid-up equity share capital of the Company as on the cut-off date, being July 22, 2022.

How do I vote electronically using NSDL e-Voting system?

The way to vote electronically on NSDL e-Voting system consists of "Two Steps" which are mentioned below:

Step 1: Access to NSDL e-Voting system

A) Login method for e-Voting and joining virtual meeting for Individual shareholders holding securities in demat mode

In terms of SEBI circular dated December 9, 2020 on e-Voting facility provided by Listed Companies, Individual shareholders holding securities in demat mode are allowed to vote through their demat account maintained with Depositories and Depository Participants. Shareholders are advised to update their mobile number and email Id in their demat accounts in order to access e-Voting facility.

Login method for Individual shareholders holding securities in demat mode is given below:

Type of shareholders	Login Method
Individual Shareholders holding securities in demat mode with NSDL.	1. Existing IDeAS user can visit the e-Services website of NSDL Viz. https://eservices.nsdl.com either on a Personal Computer or on a mobile. On the e-Services home page click on the "Beneficial Owner" icon under "Login" which is available under 'IDeAS' section, this will prompt you to enter your existing User ID and Password. After successful authentication, you will be able to see e-Voting services under Value added services. Click on "Access to e-Voting" under e-Voting services and you will be able to see e-Voting page. Click on company name or e-Voting service provider i.e. NSDL and you will be re-directed to e-Voting website of NSDL for

casting your vote during the remote e-Voting period or joining virtual meeting & voting during the meeting.

- 2. If you are not registered for IDeAS e-Services, option to register is available at https://eservices.nsdl.com. Select "Register Online for IDeAS Portal" or click at https://eservices.nsdl.com/SecureWeb/IdeasDirectReg.jsp
- 3. Visit the e-Voting website of NSDL. Open web browser by typing the following URL: https://www.evoting.nsdl.com/ either on a Personal Computer or on a mobile. Once the home page of e-Voting system is launched, click on the icon "Login" which is available under 'Shareholder/Member' section. A new screen will open. You will have to enter your User ID (i.e. your sixteen digit demat account number hold with NSDL), Password/OTP and a Verification Code as shown on the screen. After successful authentication, you will be redirected to NSDL Depository site wherein you can see e-Voting page. Click on company name or e-Voting service provider i.e. NSDL and you will be redirected to e-Voting website of NSDL for casting your vote during the remote e-Voting period or joining virtual meeting & voting during the meeting.
- 4. Shareholders/Members can also download NSDL Mobile App "NSDL Speede" facility by scanning the QR code mentioned below for seamless voting experience.

NSDL Mobile App is available on







Individual
Shareholders holding securities in demat mode with CDSL

- 1) Existing users who have opted for Easi / Easiest, they can login through their user id and password. Option will be made available to reach e-Voting page without any further authentication. The URL for users to login to Easi / Easiest are https://web.cdslindia.com/myeasi/home/login or www.cdslindia.com and click on New System Myeasi.
- 2) After successful login of Easi/Easiest the user will be also able to see the E Voting Menu. The Menu will have links of e-Voting service provider i.e. NSDL. Click on NSDL to cast your vote.
- 3) If the user is not registered for Easi/Easiest, option to register is available at https://web.cdslindia.com/myeasi/Registration/EasiRegistration
- 4) Alternatively, the user can directly access e-Voting page by providing demat Account Number and PAN No. from a link in www.cdslindia.com home page. The system will authenticate the user by sending OTP on registered Mobile & Email as recorded in the demat Account. After successful authentication, user will be provided links for the respective ESP i.e. NSDL where the e-Voting is in progress.

Individual	You can also login using the login credentials of your demat account
Shareholders (holding	through your Depository Participant registered with NSDL/CDSL for e-
securities in demat	Voting facility. upon logging in, you will be able to see e-Voting option.
mode) login through	Click on e-Voting option, you will be redirected to NSDL/CDSL
their depository	Depository site after successful authentication, wherein you can see e-
participants	Voting feature. Click on company name or e-Voting service provider i.e.
	NSDL and you will be redirected to e-Voting website of NSDL for
	casting your vote during the remote e-Voting period or joining virtual
	meeting & voting during the meeting.

Important note: Members who are unable to retrieve User ID/ Password are advised to use Forget User ID and Forget Password option available at abovementioned website.

Helpdesk for Individual Shareholders holding securities in demat mode for any technical issues related to login through Depository i.e. NSDL and CDSL.

Login type	Helpdesk details
Individual Shareholders holding securities in demat mode with NSDL	Members facing any technical issue in login can contact NSDL helpdesk by sending a request at evoting@nsdl.co.in or call at toll free no.: 1800 1020 990 and 1800 22 44 30
Individual Shareholders holding securities in demat mode with CDSL	Members facing any technical issue in login can contact CDSL helpdesk by sending a request at helpdesk.evoting@cdslindia.com or contact at 022-23058738 or 022-23058542-43

B) Login Method for e-Voting and joining virtual meeting for shareholders other than Individual shareholders holding securities in demat mode and shareholders holding securities in physical mode.

How to Log-in to NSDL e-Voting website?

- 1. Visit the e-Voting website of NSDL. Open web browser by typing the following URL: https://www.evoting.nsdl.com/ either on a Personal Computer or on a mobile.
- 2. Once the home page of e-Voting system is launched, click on the icon "Login" which is available under 'Shareholder/Member' section.
- 3. A new screen will open. You will have to enter your User ID, your Password/OTP and a Verification Code as shown on the screen.

 Alternatively, if you are registered for NSDL eservices i.e. IDEAS, you can log-in at https://eservices.nsdl.com/ with your existing IDEAS login. Once you log-in to NSDL eservices after using your log-in credentials, click on e-Voting and you can proceed to Step 2 i.e. Cast your vote electronically.
- 4. Your User ID details are given below:

Manner of holding shares i.e. Demat	Your User ID is:
(NSDL or CDSL) or Physical	
a) For Members who hold shares in	8 Character DP ID followed by 8 Digit Client ID
demat account with NSDL.	For example if your DP ID is IN300*** and Client
	ID is 12***** then your user ID is IN300***12*****.
b) For Members who hold shares in	16 Digit Beneficiary ID
demat account with CDSL.	For example if your Beneficiary ID is
	12******* then your user ID is 12*********
c) For Members holding shares in	EVEN Number followed by Folio Number
Physical Form.	registered with the company
	For example if folio number is 001*** and EVEN is
	101456 then user ID is 101456001***

- 5. Password details for shareholders other than Individual shareholders are given below:
 - a) If you are already registered for e-Voting, then you can user your existing password to login and cast your vote.
 - b) If you are using NSDL e-Voting system for the first time, you will need to retrieve the 'initial password' which was communicated to you. Once you retrieve your 'initial password', you need to enter the 'initial password' and the system will force you to change your password.
 - c) How to retrieve your 'initial password'?
 - (i) If your email ID is registered in your demat account or with the company, your 'initial password' is communicated to you on your email ID. Trace the email sent to you from NSDL from your mailbox. Open the email and open the attachment i.e. a .pdf file. Open the .pdf file. The password to open the .pdf file is your 8 digit client ID for NSDL account, last 8 digits of client ID for CDSL account or folio number for shares held in physical form. The .pdf file contains your 'User ID' and your 'initial password'.
 - (ii) If your email ID is not registered, please follow steps mentioned below in **process for those shareholders whose email ids are not registered.**
- 6. If you are unable to retrieve or have not received the "Initial password" or have forgotten your password:
 - a) Click on "Forgot User Details/Password?" (If you are holding shares in your demat account with NSDL or CDSL) option available on www.evoting.nsdl.com.
 - b) <u>Physical User Reset Password?</u>" (If you are holding shares in physical mode) option available on <u>www.evoting.nsdl.com</u>.
 - c) If you are still unable to get the password by aforesaid two options, you can send a request at evoting@nsdl.co.in mentioning your demat account number/folio number, your PAN, your name and your registered address etc.
 - d) Members can also use the OTP (One Time Password) based login for casting the votes on the e-Voting system of NSDL.
- 7. After entering your password, tick on Agree to "Terms and Conditions" by selecting on the check box.
- 8. Now, you will have to click on "Login" button.
- 9. After you click on the "Login" button, Home page of e-Voting will open.

Step 2: Cast your vote electronically and join General Meeting on NSDL e-Voting system.

How to cast your vote electronically and join General Meeting on NSDL e-Voting system?

- 1. After successful login at Step 1, you will be able to see all the companies "EVEN" in which you are holding shares and whose voting cycle and General Meeting is in active status.
- 2. Select "EVEN" of company for which you wish to cast your vote during the remote e-Voting period and casting your vote during the General Meeting. For joining virtual meeting, you need to click on "VC/OAVM" link placed under "Join Meeting".
- 3. Now you are ready for e-Voting as the Voting page opens.
- 4. Cast your vote by selecting appropriate options i.e. assent or dissent, verify/modify the number of shares for which you wish to cast your vote and click on "Submit" and also "Confirm" when prompted.
- 5. Upon confirmation, the message "Vote cast successfully" will be displayed.

- 6. You can also take the printout of the votes cast by you by clicking on the print option on the confirmation page.
- 7. Once you confirm your vote on the resolution, you will not be allowed to modify your vote.

General Guidelines for shareholders

- 1. Institutional shareholders (i.e. other than individuals, HUF, NRI etc.) are required to send scanned copy (PDF/JPG Format) of the relevant Board Resolution/ Authority letter etc. with attested specimen signature of the duly authorized signatory(ies) who are authorized to vote, to the Scrutinizer by e-mail to mansi@jmja.in with a copy marked to evoting@nsdl.co.in. Institutional shareholders (i.e. other than individuals, HUF, NRI etc.) can also upload their Board Resolution / Power of Attorney / Authority Letter etc. by clicking on "Upload Board Resolution / Authority Letter" displayed under "e-Voting" tab in their login.
- 2. It is strongly recommended not to share your password with any other person and take utmost care to keep your password confidential. Login to the e-voting website will be disabled upon five unsuccessful attempts to key in the correct password. In such an event, you will need to go through the "Forgot User Details/Password?" or "Physical User Reset Password?" option available on www.evoting.nsdl.com to reset the password.
- 3. In case of any queries, you may refer the Frequently Asked Questions (FAQs) for Shareholders and e-voting user manual for Shareholders available at the download section of www.evoting.nsdl.com or call on toll free no.: 1800 1020 990 and 1800 22 44 30 or send a request at evoting@nsdl.co.in.

Process for those shareholders whose email ids are not registered with the depositories for procuring user id and password and registration of e mail ids for e-voting for the resolutions set out in this notice:

- In case shares are held in physical mode please provide Folio No., Name of shareholder, scanned copy of the share certificate (front and back), PAN (self-attested scanned copy of PAN card), AADHAR (self-attested scanned copy of Aadhar Card) by email to CompanySecretary_WCL@welspun.com.
- 2. In case shares are held in demat mode, please provide DPID-CLID (16 digit DPID + CLID or 16 digit beneficiary ID), Name, client master or copy of Consolidated Account statement, PAN (self attested scanned copy of PAN card), AADHAR (self-attested scanned copy of Aadhar Card) to CompanySecretary_WCL@welspun.com. If you are an Individual shareholders holding securities in demat mode, you are requested to refer to the login method explained at step 1 (A) i.e. Login method for e-Voting and joining virtual meeting for Individual shareholders holding securities in demat mode.
- 3. Alternatively shareholder/members may send a request to evoting@nsdl.co.in for procuring user id and password for e-voting by providing above mentioned documents.
- 4. In terms of SEBI circular dated December 9, 2020 on e-Voting facility provided by Listed Companies, Individual shareholders holding securities in demat mode are allowed to vote through their demat account maintained with Depositories and Depository Participants. Shareholders are required to update their mobile number and email ID correctly in their demat account in order to access e-Voting facility.

THE INSTRUCTIONS FOR MEMBERS FOR e-VOTING ON THE DAY OF THE AGM ARE AS UNDER:-

- 1. The procedure for e-Voting on the day of the AGM is same as the instructions mentioned above for remote e-voting.
- 2. Only those Members/ shareholders, who will be present in the AGM through VC/OAVM facility and have not casted their vote on the Resolutions through remote e-Voting and are otherwise not barred from doing so, shall be eligible to vote through e-Voting system in the AGM.

- 3. Members who have voted through Remote e-Voting will be eligible to attend the AGM. However, they will not be eligible to vote at the AGM.
- 4. The details of the person who may be contacted for any grievances connected with the facility for e-Voting on the day of the AGM shall be the same person mentioned for Remote e-voting.

INSTRUCTIONS FOR MEMBERS FOR ATTENDING THE AGM THROUGH VC/OAVM ARE AS UNDER:

- 1. Member will be provided with a facility to attend the AGM through VC/OAVM through the NSDL e-Voting system. Members may access by following the steps mentioned above for Access to NSDL e-Voting system. After successful login, you can see link of "VC/OAVM link" placed under "Join meeting" menu against company name. You are requested to click on VC/OAVM link placed under Join General Meeting menu. The link for VC/OAVM will be available in Shareholder/Member login where the EVEN of Company will be displayed. Please note that the members who do not have the User ID and Password for e-Voting or have forgotten the User ID and Password may retrieve the same by following the remote e-Voting instructions mentioned in the notice to avoid last minute rush.
- 2. Members are encouraged to join the Meeting through Laptops for better experience.
- 3. Further Members will be required to allow Camera and use Internet with a good speed to avoid any disturbance during the meeting.
- 4. Please note that Participants Connecting from Mobile Devices or Tablets or through Laptop connecting via Mobile Hotspot may experience Audio/Video loss due to Fluctuation in their respective network. It is therefore recommended to use Stable Wi-Fi or LAN Connection to mitigate any kind of aforesaid glitches.
- 22. Shareholders who would like to express their views/ask questions during the meeting may register themselves as a speaker by sending their request in advance atleast 3 days prior to meeting mentioning their name, demat account number/folio number, email id, mobile number CompanySecretary_WCL@welspun.com. The shareholders who do not wish to speak during the AGM but have queries may send their queries in advance 3 days prior to meeting mentioning their name, demat account number/folio number, email id, mobile number at CompanySecretary_WCL@welspun.com. These queries will be replied by the company suitably.
- 23. **Ms. Mansi Shah of M/s. JMJA & Associates, Company Secretaries** (e-mail: mansi@jmja.in), has been appointed as the Scrutinizer to scrutinize the voting and remote e-voting process in a fair and transparent manner.
- 24. The Scrutinizer shall after the conclusion of voting at the general meeting, will first count the votes cast at the meeting and thereafter unblock the votes cast through remote e-voting in the presence of at least two witnesses not in the employment of the Company and shall make a consolidated scrutinizer's report of the total votes cast in favour or against, if any, to the Chairman or a person authorized by him in writing, who shall countersign the same and declare the result of the voting forthwith.
- 25. The Results declared along with the report of the Scrutinizer shall be placed on the website of the Company www.welspuncorp.com, notice board of the Company at the registered office as well as the corporate office and on the website of NSDL immediately after the declaration of result by the Chairman or a person authorized by him in writing. The results shall also be immediately forwarded to the stock exchanges at which the securities of the Company are listed.

Notice to the shareholders who have not en-cashed dividend for last seven consecutive years commencing from the unpaid Final Dividend for the Financial Year 2014-2015.

Pursuant to the provisions of Section 124(6) of the Companies Act, 2013 read with the Investor Education and Protection Fund Authority (Accounting, Auditing, Transfer and Refund) Rules, 2016 which have come into effect from September 7, 2016 and amended from time to time, this is to inform to those shareholders who have not encashed the dividend or who's dividend remained unclaimed for last seven consecutive years commencing from the Financial Year 2014-2015 then those shares shall be transferred to the "Investor Education and Protection Fund" (IEPF) i.e. a fund constituted by the Government of India under Section 125 of the Companies Act, 2013. The names of such shareholders and their folio number or DP ID - Client ID will be available on the website of the Company at www.welspuncorp.com.

To claim unpaid / unclaimed dividend or in case you need any information/clarification, please write to or contact to the Company's Registrars and Transfer Agent or The Company Secretary of the Company at the Registered Office or at the Corporate Office address.

By Order of the Board

Place: Mumbai Date: June 27, 2022 Sd/-Pradeep Joshi Company Secretary FCS-4959

Dear Investors,

SEBI vide its circular SEBI /HO /MIRSD /MIRSD_RTAMB / P / CIR / 2021 / 655 dated November 03, 2021 has notified common and simplified norms for processing investor's service request by the Registrars and Transfer Agents (RTAs) and norms for furnishing Permanent Account Number ("PAN"), Know Your Client ("KYC") details and Nomination.

In terms of the aforesaid circular, all holders of physical securities of the Company are mandatorily required to furnish the following documents / details to the Company's RTA i.e. Link Intime India Private Limited ("Link Intime") along with Form ISR-1 for updating their KYC detail:-

- a. PAN
- b. Nomination
- c. Contact Details
- d. Bank Account details
- e. Specimen Signature

In case of mismatch in the signature of the holder in the records of Link Intime, the investor shall furnish original cancelled cheque and banker's attestation of the signature as per **Form ISR-2**.

Investors shall continue to use form SH-13 and SH-14 for declaration of nomination and change in nomination respectively. However, in case investor wants to opt-out of nomination, Form ISR-3 shall be filed.

Investors are requested to ensure the above details are updated with Link Intime at the earliest. The folios for which the above details are not available thereafter shall be frozen from April 1, 2023.

Relevant Forms are attached herewith for ready reference and the same can also be downloaded from the website of the Company or the Company's Registrar & Transfer Agent viz. M/s Link Intime India Private Limited.

Form ISR - 1

(see SEBI circular No. SEBI/HO/MIRSD/MIRSD_RTAMB/P/CIR/2021/655 dated November 03, 2021 on Common and Simplified Norms for processing investor's service request by RTAs and norms for furnishing PAN, KYC details and Nomination)

REQUEST FOR REGISTERING PAN, KYC DETAILS OR CHANGES / UPDATION THEREOF

[For Securities (Shares / Debentures / Bonds, etc.) of listed companies held in physical form]

Date: ___ /___ /_____

Α.	A. I / We request you to Register / Change / Update the following (Tick ✓ relevant box)					
☐ PAN		***************************************	Bank details	Signature		
		Mobile numbe	r	E-mail ID	Address	
В.	Se	ecurity Details):			
1	Vame	e of the Issuer (Company		Folio No.:	
		e(s) of the Secu r the Certificate	• \ /	1. 2. 3.		
S	Numl secur	ities				
		nctive number onal)	of securities	From	То	
C.		/ We are subn structions):	nitting docum	nents as per Table below (tick	✓ as relevant, refer to the	
	•	Document / Information / Details		Instruction / Re	emark	
1	PAI	Information / Details N of (all) the (jo	oint) holder(s)	Instruction / Re	emark	
1	PAI	Information / Details N of (all) the (jo	pint) holder(s)	Instruction / Re	emark	
1	PAI	Information / Details N of (all) the (journal pannounce) Whether it is Valid (linked to	pint) holder(s)	Instruction / Re	emark	
1	PAI	Information / Details N of (all) the (journal pane) PAN Whether it is Valid	oint) holder(s)	Instruction / Re	emark	
	PAI	Information / Details N of (all) the (journal pannounce) PAN Whether it is Valid (linked to Aadhaar):	PAN shall be	Instruction / Re	nar by March 31, 2022*	
2	PAI	Information / Details N of (all) the (journal pann) Whether it is Valid (linked to Aadhaar):	PAN shall be	oralid only if it is linked to Aadha	nar by March 31, 2022*	
	PAI	Information / Details N of (all) the (journal pann) Whether it is Valid (linked to Aadhaar): Yes □No Demat	PAN shall be	oralid only if it is linked to Aadha	nar by March 31, 2022*	

3	Proof of Address of	, , , , , , , , , , , , , , , , , , , ,					
	the first	Client	Master List (CML) of your Dema	t Account, provided by DP.			
			Passport/ Registered Lease or ense / Flat Maintenance bill.	Sale Agreement of Residence	/		
		Utility	bills like Telephone Bill (only la	nd line), Electricity bill or Gas bill	_		
		_	han 3 months old.	,			
		☐ Identif	ty card / document with addres	ss, issued by any of the following	ζ:		
		Central/Sta	ate Government and its Depa , Public Sector Undertakings, Scl	rtments, Statutory / Regulatory heduled Commercial Banks, Public	у		
		For FII	/ sub account, Power of Attorne	ey given by FII / sub-account to the	e		
			(which are duly notarized and / egistered address should be take	or apostilled or consularised) tha	t		
		☐ The pr	The proof of address in the name of the spouse				
4	Bank details	Account Number: Bank Name:					
		Branch Name	 e:				
			Provide the follo	wing:			
				of security holder printed on it o	r		
5	E-mail	Bank Passboo	ok or Bank Statement attested b	<u>y tne Bank</u> #			
	address			#			
6	Mobile		#				
* 01	r any date as may b	e specified by		pository Participant)			
		1 0	ls available in the CML will be i				
Auth	orization: I / We	authorise you	(RTA) to update the above PAI	N and KYC details in my / our fol	lio		
(s)	,,	,(use Separ	rate Annexure if extra space is	required) in which I / We are the	h		
	er(s) (strike off wha		able). d are true and correct.				
Deci	Holde		Holder 2	Holder 3			
Signature	I						
Nama							
Name							
Full address	V						
244.033							

PIN		
1		

Mode of submission of documents to the RTA

Please use any one of the following mode;

- 1. In Person Verification (IPV): by producing the originals to the authorized person of the RTA, who will retain copy(ies) of the document(s)
- 2. In hard copy: by furnishing self-attested photocopy(ies) of the relevant document, with date
- 3. Through e-mail address already registered with the RTA, with e-sign of scanned copies of documents
- 4. Service portal of the RTA with e-sign with scanned copies of documents, if the RTA is providing such facility

Note

Specimen

- It is mandatory for holders of physical securities in listed company to furnish PAN, full KYC details (address proof, bank details, e-mail address, mobile number) and Nomination (for all the eligible folios).
- Upon receipt or up-dation of bank details, the RTA will automatically, pay electronically, all the moneys of / payments to the holder that were previous unclaimed / unsuccessful.
- RTA shall update the folio with PAN, KYC details and Nominee, within seven working days of
 its receipt. However, cancellation of nomination, shall take effect from the date on which
 this intimation is received by the company / RTA.
- RTA shall not insist on Affidavits or Attestation / Notarization or indemnity for registering / up-dating / changing PAN, KYC details and Nomination.

• Provide banker's attestation of the signature of the holder(s) as per Form

Signature

ISR - 2 in SEBI circular SEBI/HO/MIRSD/MIRSD RTAMB/P/CIR/2021/655

dated November 03, 2021) and

original cancelled cheque with name of security holder printed on it or
Bank Passbook or Bank Statement attested by the Bank

Providing Nomination: Please submit the duly filled up Nomination Form
(SH-13) or 'Declaration to Opt out of Nomination' as per Form ISR-3, in
SEBI circular SEBI/HO/MIRSD/MIRSD RTAMB/P/ CIR/2021/655 dated
November 03, 2021

Change in Existing Nomination: Please use Form SH-14 in SEBI circular
SEBI/HO/MIRSD/MIRSD_RTAMB/P/CIR/2021/655

Cancellation of Existing Nomination: use Form SH-14 & Form ISR - 3

^{**} Nomination (Form SH-13 or SH-14) / 'Declaration to Opt-Out of nomination' (Form ISR - 3), has to be furnished by the holder(s) separately for each listed company.

Form ISR - 2

(see circular No. SEBI/HO/MIRSD/MIRSD_RTAMB/P/CIR/2021/655 dated November 03, 2021 on Common and Simplified Norms for processing investor's service request by RTAs and norms for furnishing PAN, KYC details and Nomination)

Confirmation of Signature of securities holder by the Banker

1. Bank Name	and Branch						
Bank contact details Postal Address Phone number E-mail address							
3. Bank Accoui	nt number						
4. Account ope	ening date						
5. Account hol	der(s) name(s)			1)			
				2)			
				. 3)			
6. Latest photo	ograph of the acc	count hold	der(s)				
_			Г		1		1
	1 st Holder		2 nd He	older		3 rd Holder	
7. Account hol a) Address		per Bank	Records]
c) Email address d) Signature(s)							
1)		2)			3)	
Seal of the Bank			Signatur	e verifie	d as recorded wit	h the Bank	
				(Signatu	re)		1
Place: Date:				Name of Employe	ee Code	k Manager	

Form ISR - 3

Declaration Form for Opting-out of Nomination by holders of physical securities in Listed Companies

(see SEBI circular No. SEBI/HO/MIRSD/MIRSD_RTAMB/P/CIR/2021/655 dated November 03, 2021 on Common and Simplified Norms for processing investor's service request by RTAs and norms for furnishing PAN, KYC details and Nomination)

[Under Section 72 r/w Section 24 (1) (a) of Companies Act, 2013 r/w Section 11(1) and 11B of SEBI Act, 1992 and Clause C in Schedule VII and Regulation 101 of SEBI (Listing Obligations and Disclosure Requirements) Regulations, 2015)]

Name of the Company : Re		: Registere	ed Addre	ss of the Company	:
given hereunder, rights in respect o	the holde do not wish to no of such securities in	ominate and the even	any person t of my /o spect of v	on(s) in whom sha our death.	ll vest, all the
Nature of	Folio No.	No.		Certificate No.	Distinctive No.
Securities		Secur	rities		
aware that in case of my / our death, my / our legal heir(s) / representative(s) are required to furnish the requisite documents / details, including, Will or documents issued by the Court like Decree or Succession Certificate or Letter of Administration / Probate of Will or any other document as may be prescribed by the competent authority, for claiming my / our aforesaid securities.					Administration
Sole / First Holder	ress of Security hol r Name	iuers(s)	Signatu	ne(s)	
Second Holder Na	ame				
Third Holder Nam	ne				
Name and Addres	ss of Witness				Signature

Form ISR-4

(see circular No. SEBI/HO/MIRSD/MIRSD_RTAMB/P/CIR/2022/8 dated January 25, 2022 on Issuance of Securities in dematerialized form in case of Investor Service Requests)

Request for issue of Duplicate Certificate and other Service Requests (for Securities - Shares / Debentures / Bonds, etc., held in physical form)

Date:	/	/
-------	---	---

Α.	Mandatory	Documents /	details required for	processing all service reques

I / We are submitting the following documents / details and undertake to request the Depository Participant to dematerialize my / our securities within 120 days from the date of issuance of Letter of Confirmation, received from the RTA/Issuer Company (tick ✓ as relevant, refer to the instructions):

• Demat Account No. (If available):

Provide Client Master List (CML) of your Demat Account from the Depository Participant*

 Provide the following details, if they are not already available with the RTA (see <u>SEBI circular dated</u> November 03, 2021 in this regard)

PAN	Specimen Signature
Nomination / Declaration to Opt-out	

^{* (}Your address, e-mail address, mobile number and bank details shall be updated in your folio from the information available in your CML). You can authorize the RTA to update the above details for all your folios. In this regard, please refer to and use <u>Form ISR-1</u> in <u>SEBI circular dated November 03, 2021</u>.

B. I / We request you for the following (tick ✓ relevant box)

☐ Issue of Duplicate certificate	☐Claim from Unclaimed Suspense Account		
☐ Replacement / Renewal / Exchange of securities certificate	☐ Endorsement		
☐ Sub-division / Splitting of securities certificate	☐ Consolidation of Folios		
☐ Consolidation of Securities certificate	☐ Transmission		
☐ Transposition (Mention the new order of holders here)			

C. I/We are enclosing certificate(s) as detailed below**:

Name of the Issuer Company	
Folio Number	
Name(s) of the security holder(s) as per the certificate(s)	1. 2. 3.
Certificate numbers	
Distinctive numbers	
Number & Face value of securities	

^{**} Wherever applicable / whichever details are available

D.	Document / details required for specific service request:		
I.	☐ Duplicate securities certificate		
II.	☐ Claim from Unclaimed Suspense Account		
	Securities claimed (in numbers) (in words)		
III.	☐ Replacement / Renewal / Exchange of securities certificate (that is defaced, mutilated, torn, decrepit, worn out or where the page on the reverse is fully utilized)	7	
IV.	☐ Endorsement		
V.	☐ Sub-division / Splitting of securities certificate		
VI.	☐ Consolidation of securities certificate/Folios		
VII.	☐ Transmission		
VIII.	☐ Transposition		

Provide / attach original securities certificate(s) for request for item numbers III to VIII above.

Declaration: All the above facts stated are true and correct to best of my / our knowledge and belief.

	Security Holder 1 / Claimant	Security Holder 2	Security Holder 3
Signature	V	√	J
Name	<u> </u>	<u> </u>	
Full address	√		
PIN	<u></u>		

After processing the service request, the RTA shall issue a 'Letter of Confirmation' to the securities holder/claimant, which is valid only for 120 days. Using this 'Letter of Confirmation', the securities holder/claimant shall request the DP to dematerialize the securities, failing which the securities shall be credited to the Suspense Escrow Demat Account of the Company.

Form No. SH-13 Nomination Form

(Pursuant to Section 72 of the Companies Act, 2013 and Rule 19(1) of the Companies (Share Capital and Debentures) Rules 2014)

We Tai Gu I/ pai	e Comelspunelspun elspun luka A ijarat, We_ rticula minato	Anjar, Dist Pin – 370: ars of whe	mited lage Versamedi, t. Kutch,	whom shall ves	make nominatio	•
		TICULAI	RS OF THE SECU		pect of which no	nination is being
		ıre of rities	Folio No.	No. of Securities	Certificate No.	Distinctive No.
2.	(a) (b) (c) (d) (e) (f) (g) (h)	Name: Date of Father' Occupa Nation Addres E-mail Relatio	f Birth: 's/Mother's/Spousation: ality: ss: id: onship with the sec	se's name: urity holder:		
	(a) (b) (c) (d)	Date of Date of Name Addres Name: Addres	f attaining majority of guardian: ss of guardian: ss:	7		
Się Wi	gnatur	es: with nam	ne and address:			

Form No. SH-14 Cancellation or Variation of Nomination

(Pursuant to sub-section (3) of section 72 of the Companies Act, 2013 and rule 19(9) of the Companies (Share Capital and Debenture) Rules, 2014)

Companies (Share Capital and Debenture) Rules, 2014)				
/ersamedi,				
	hereby can	cel the nomination(s) made by me	
of				
ne nominee).				
,	OR			
	OK			
	•	•		
Folio No.	No. of Securities	Certificate No.	Distinctive No.	
rh: (other's/Spouse's na 1:				
	Versamedi, ch, of he nominee). Il vest all rights in re F THE SECURITIES Folio No. F THE NEW NOMI th:	Versamedi, ch,	wersamedi, ch, hereby cancel the nomination(s of	

- 6. IN CASE NOMINEE IS A MINOR--
 - (e) Date of birth:
 - (f) Date of attaining majority
 - (g) Name of guardian:
 - (h) Address of guardian:
- 7. PARTICULARS OF NOMINEE IN CASE MINOR NOMINEE DIES BEFORE ATTAINING AGE OF MAJORITY
 - (a) Name:
 - (b) Date of Birth
 - (c) Father's/Mother's/Spouse's name:
 - (d) Occupation:
 - (e) Nationality:
 - (f) Address:
 - (g) E-mail id:

Signature Name of the Security Holder(s)	
Signatures: Witness with name and address:	

Special Window Facility for Senior-Citizens of age 75 Years & above

Relationship with the security holder:

Relationship with the minor nominee

(h)

(i)

Investor Education and Protection Fund Authority as a part of Azadi Ka Amrit Mahotsav (AKAM) has launched a special window facility for senior citizens of age 75 years & above. As a part of this facility, the claims filed by these claimant with the Investor Education and Protection Fund Authority shall be auto-prioritized in MCA 21 system after receipt of e-verification report from the companies.

For facilitation of these claimants, a dedicated telephone number 011-23441727 and email id "seniorcitizen.iepfa@mca.gov.in" has been established by the Investor Education and Protection Fund Authority.



Transforming.



What's Inside

CORPORATE OVERVIEW

1

Corporate Information 01

Transforming. Delivering Value 02

Contributing to India's Infrastructure Building 04

Taking the Welspun Legacy Forward 08

A World-Class Product Portfolio 10

A Reflection of Our Sustained Value Creation 12

Spreading Our Wings Across Continents 14

From the Chairman's Desk 16

Lead Independent Director's Message 18

Our Financial Performance 20

Key Operational Highlights 21

Incubating New Growth Platforms 22

Supporting India's Clean Fuel Transition 24

Nurturing Our Human Capital 26

Building India's Social Infrastructure 30

Translating Sustainability Into Lasting Outcomes 32

Awards & Recognition 41

STATUTORY REPORTS

2

Management Discussion and Analysis 42

Directors' Report 72

Corporate Governance Report 107

Business Responsibility and

Sustainability Report (BRSR) 123

FINANCIAL STATEMENTS

3

Standalone

Independent Auditors' Report 157

Balance Sheet 170

Statement of Profit and Loss 171

Cash Flow Statement 172

Statement of Changes in Equity 174

Notes **176**

Consolidated

Independent Auditors' Report 264

Balance Sheet 276

Statement of Profit and Loss 277

Cash Flow Statement 278

Statement of Changes in Equity 280

Notes 282

Corporate Information

Company Identification Number:

L27100GJ1995PLC025609

Date of Incorporation: April 26, 1995

Date of Being Listed on Stock Exchange:

BSE: March 27, 1997 NSE: December 4, 2003

Type of Business: Manufacturing of Steel Pipes & Coating, DRI, Billets, TMT, Pig Iron, Ductile Iron Pipes, SS Bars & Tubes

Registered Capital: ₹ 5,520.50 million

Paid-up Capital: ₹ 4,819.86 million divided into 260,949,395 Equity Shares of ₹ 5 each fully paid-up and 351,511,571 Preference Shares of ₹ 10 each fully paid-up

Securities Registrar & Transfer Agent:

Link Intime India Private Ltd., C-101, 247 Park, LBS Marg, Vikhroli (West), Mumbai - 400 083

Registered Office:

Welspun City, Village Versamedi, Tal. Anjar, Dist. Kutch, Gujarat - 370 110, India

Tel: +91 - 2836 - 662079 Fax: +91 - 2836 - 279060

Corporate Office:

"Welspun House", 5th Floor, Kamala Mills Compound, Senapati Bapat Marg, Lower Parel, Mumbai - 400 O13, India

Tel: +91-22-6613 6000/2490 8000

Fax: +91 - 22 - 2490 8020/21

 $E\text{-mail: }Company Secretary_wcl@welspun.com$

Website: www.welspuncorp.com

Marketing Offices:

Mumbai, Lucknow, Gandhinagar, Bhopal, Houston (USA), Dammam (KSA)

Manufacturing Units of the Company:

- Village Jolva & Vadadla, Near Dahej, Taluka Vagra, Dist. Bharuch, Gujarat - 392 130 (Pipes & Coating)
- Village Versamedi, Taluka Anjar, Dist. Kutch, Gujarat - 370 110 (Pipes & Coating)
- KIADB Industrial Area, Gejjalagere, Taluka Maddur, Dist. Mandya, Karnataka - 571 428 (Pipes)
- Survey No. 228-229, Village Jamunia & Khejda,
 Dist. Raisen, Madhya Pradesh 464 551 (Pipes & Coatings)

Forward-looking Statements

In this Annual Report, we have disclosed forward-looking information to enable investors to comprehend our prospects and take investment decisions. This Report and other statements - written and oral - that we periodically make contain forward-looking statements that set out anticipated results based on the management's plans and assumptions. We have tried, wherever possible, to identify such statements by using words such as 'anticipate', 'estimate', 'expects', 'projects', 'intends', 'plans', 'believes' and words of similar substance in connection with any discussion of future performance. We cannot guarantee that these forward-looking statements will be realized, although we believe we have been prudent in our assumptions. The achievements of results are subject to risks, uncertainties and even inaccurate assumptions. Should known or unknown risks or uncertainties materialize, or should underlying assumptions prove inaccurate, actual results could vary materially from those anticipated, estimated or projected. Readers should keep this in mind. We undertake no obligation to publicly update any forward-looking statement, whether as a result of new information, future events or otherwise.

Manufacturing Units of the Subsidiaries/JVs/Associates:

- 9301, Frazier Pike, Little Rock, Arkansas 72205, USA (Pipes & Coating)
- 2nd Ind City Dammam, Kingdom of Saudi Arabia, P. O. Box 12943, Postal Code 31483 (Pipes & Coating)
- Village Versamedi, Tal.- Anjar, Dist.- Kutch, Gujarat - 370 110 (Concrete Weight Coating)
- Village Versamedi, Tal.- Anjar, Dist.- Kutch, Gujarat - 370 110 (Pig Iron & DI Pipes)
- Plot No. 01, G.I.D.C. Industrial Estate, Valia Road, Jhagadia, Bharuch, Gujarat - 393 110 (Steel and Seamless Pipes/tubes)

Stock Exchanges where the Company's securities are listed:

BSE Ltd.

Phiroze Jeejeebhoy Towers, Dalal Street, Mumbai - 400 001

The National Stock Exchange of India Ltd. Exchange Plaza, Bandra-Kurla Complex, Bandra (E), Mumbai - 400 OO1

Board of Directors:

Mr. Balkrishan Goenka - Chairman, Non-Executive

Mr. Vipul Mathur - Managing Director & CEO

Ms. Amita Misra - Independent Director

Mr. Arun Todarwal - Lead Independent Director
(Appointed w.e.f. July 1, 2022)

Mr. Deshraj Dogra - Independent Director

Ms. Dipali Goenka - Director

Mr. K. H. Viswanathan - Lead Independent Director (Resigned w.e.f. July 1, 2022)

Mr. Rajesh R. Mandawewala - Director

Ms. Revathy Ashok - Independent Director

Committees of the Board:

Audit Committee

Mr. K. H. Viswanathan - Chairman, Independent Director (Resigned w.e.f. July 1, 2022)

Ms. Amita Misra - Member, Independent Director

Mr. Arun Todarwal - Chairman, Independent Director (Appointed w.e.f. July 1, 2022)

Mr. Deshraj Dogra - Member, Independent Director

Risk Management Committee

Ms. Amita Misra - Chairperson, Independent Director

Mr. Arun Todarwal - Member, Independent Director (Appointed w.e.f. July 1, 2022)

Mr. Vipul Mathur - Member, Managing Director & CEO

Mr. K. H. Viswanathan - Member, Independent Director (Resigned w.e.f. July 1, 2022)

Mr. Deshraj Dogra - Member, Independent Director

Mr. Percy Birdy - Member, CFO

ESG & CSR Committee

Mr. K.H. Viswanathan - Chairman, Independent Director (Resigned w.e.f. July 1, 2022)

Ms. Revathy Ashok - Chairperson, Independent Director

Mr. Arun Todarwal - Member, Independent Director (appointed w.e.f. July 1, 2022)

Mr. Vipul Mathur - Member & CEO

Ms. Dipali Goenka - Member, Non-Independent,
Non-Executive Director

Nomination & Remuneration Committee

Mr. K.H. Viswanathan - Chairman, Independent Director (Resigned w.e.f. July 1, 2022)

Mr. Arun Todarwal - Chairman, Independent Director (appointed w.e.f. July 1, 2022)

Mr. Deshraj Dogra - Member, Independent Director

Ms. Revathy Ashok - Member, Independent Director

Share Transfer & Investor Grievance and Stakeholders' Relationship Committee

Mr. K.H. Viswanathan - Chairman, Independent Director (Resigned w.e.f. July 1, 2022)

Mr. Arun Todarwal - Chairman, Independent Director (appointed w.e.f. July 1, 2022)

Ms. Revathy Ashok - Member, Independent Director

Mr. Vipul Mathur - Member, Managing Director & CEO

Chief Financial Officer:

Mr. Percy Birdy

Company Secretary:

Mr. Pradeep Joshi

Auditors:

Price Waterhouse Chartered Accountants LLP

Key Management Team:

Mr. Vipul Mathur - Managing Director & CEO

Mr. Percy Birdy - CFO

Mr. Godfrey John - CEO, Pipe Vertical

Mr. Anuj Burakia - CEO & Managing Director, (WSSL)

Mr. T. S. Kathayat - President, Head QA & TS

Mr. Rahul Yenurkar - COO & President - Steel Vertical

Mr. Snehal Patel - VP - Operations, USA

Mr. Todd Phillips- VP - Marketing, USA

Md. Al Shaheen - CEO, (EPIC)

Mr. Pradeep Joshi - Company Secretary

Bankers:

Bank of Baroda

Axis Bank Ltd

Bank of India

HDFC Bank Limited

ICICI Bank Limited

IDBI Bank Limited

IDFC First Bank Ltd

Punjab National Bank

State Bank of India

YES Bank Limited



Transforming.

Delivering Value

A purpose-led and high-order transformation is underway at Welspun Corp. We are transforming by building on our strengths and transcending boundaries. We are expanding the ambit of our businesses by making them more consumer-centric. From a point of inflection, we are changing our shape and silhouette through persistent innovation, product diversification, capacity growth, and by single-mindedly sharpening each of our business verticals.

We are building a future-ready organization by diversifying our portfolio and scaling higher by securing significant and prestigious orders and by exhibiting our strong customer connect, technical excellence and execution capabilities. By foraying into newer segments and setting up super specialty businesses, we are persevering our market leadership and seizing further growth opportunities.

As we continue to evolve, we are embracing sustainability, integrating ESG principles, changing how we interact with the environment and our people, and making a positive contribution to the society. By participating in global-scale clean energy projects, we are supporting the world's energy transition and creating a smarter and a more sustainable world.







Contributing to India's Infrastructure Building

Welspun Corp Limited - At a Glance

Among the Top Line Pipe Manufacturers Globally Undertaken Several Challenging Projects around the World

WCL - BY THE NUMBERS

PIPES

655 KMT
Global production of Line Pipes

796 KMT
Global sale of Line
Pipes

925 KMT
₹ 12,250 crore
Current order book

1,250 KMT

OTHER VERTICALS

112 KMT Sale of Billets

2,915 MT Sale of SS Pipes

1,531 MT Sale of SS Bars

CONSOLIDATED

2.55 Million MT

Combined installed manufacturing capacity

Out of last 10 years, achieved sales volume >1,000 KMT

in 8 years

1,193 кмт

Orders won during the year

15+ Million MT

Pipes delivered till date, with multiple repeat orders

6 Manufacturing facilities

in **3** Countries

50+

Approvals from Oil & Gas majors; Qualifies for global bidding

OUR LEGACY

We are a flagship company of the global conglomerate Welspun Group, one of India's fastest-growing multinationals with a leadership position in line pipes, home textiles, infrastructure, warehousing, retail, advanced textiles, and flooring solutions.

BEING A PREFERRED SUPPLIER OF LINE PIPES

Welspun Corp Limited (WCL) is among the top welded line pipe manufacturers globally, providing complete solutions and capabilities to manufacture a diverse variety of welded line pipes namely, HFW (High-Frequency Welded), ERW (Electric Resistance Welded), HSAW (Horizontal Submerged Arc Welded), and LSAW (Longitudinal Submerged Arc Welded), ranging from 1½ inch to 140 inches. Specialized coating, double jointing, and bending are some of our core competencies. We have a current capacity of over 2.5 million MTPA at Dahej, Anjar, Mandya, and Bhopal in India; Little Rock in the USA; and Dammam in the Kingdom of Saudi Arabia. Our ever-expanding goals and targets have helped us reach out to several parts of the world - six continents and fifty countries - where we've successfully supplied pipes to massive projects, which have yielded promising results.

UNDERTAKING CHALLENGING PROJECTS

WCL is synonymous with outstanding quality and an impeccable execution track record. With our 360-degree abilities in pipe products, our operational excellence, and technological innovation, we deliver some of the most critical pipelines in executing complex and large onshore and offshore projects. We continue to undertake some of the most challenging projects around the world.

GROWTH STRATEGY

Our growth strategy entails creating a diversified product portfolio, repurposing our business to add new target segments, expanding our offerings to address both the B2B and B2C markets, and making well-considered strategic acquisitions.

The diversification into the B2C segment will help us significantly expand our base, enhance the brand, penetrate new markets, build a distribution network and provide opportunities to develop new products. In this pursuit, we will soon commence our TMT facility and foray into the polymer/plastic business segment, thereby transforming ourselves from being a large-scale B2B business to a B2C business in the next few months.

Additionally, we also manufacture BIS Certified Steel Billets, Direct Reduced Iron, Stainless and Alloy Steel Bars, and Stainless-Steel Tubes & Pipes. Our foray into the DI Pipes segment will cater to growing water infrastructure requirements.

CAPEX ON GREENFIELD EXPANSION FOR DI PIPES

We are setting up a Greenfield facility at Anjar, Gujarat to enter the Ductile Iron Pipes business that will facilitate potable water transportation to households around the country, in line with the Government's vision of 'Har Ghar Nal Se Jal'. The total capacity is proposed to be 400 KMTPA.




SECTORS WE CATER TO







Water Industry (Line Pipes and DI Pipes)



Infrastructure (TMT Bars)



Others (SS Tubes, Pipes, Bars)

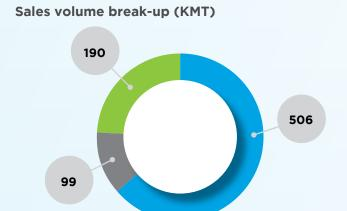
OUR KEY FOCUS ON ESG

With sustainability as the core of our business, we continue to strengthen our business drivers, fortify our position and deliver value for all our stakeholders. With tangible and result-focused sustainability strategies, we are aligning our ESG commitments with strategic growth areas. By integrating our ESG initiatives with our business model, we aim to not only deliver financial performance, but also intend to make a positive contribution to the society and enhance our overall value creation.

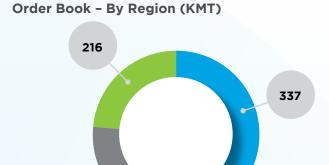
OUR STRATEGIC PRIORITIES



PIPE VERTICAL

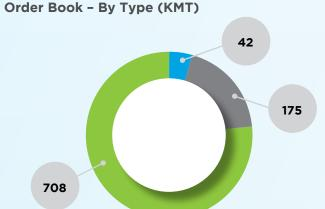


🔵 India 🌑 United States 🔵 Saudi Arabia



🔵 India 🌑 United States 🛑 Saudi Arabia

372



🔵 ERW 🌑 LSAW 🛑 HSAW

ENJOYING A MARKET EDGE THROUGH

Among the top Line Manufacturers globally **Global Leadership** All-round capability in manufacturing of Pipes, Bends, Internal and External Coating, Concrete Weight Coating **Accreditations** Approvals from 50+ Oil & Gas majors; Qualifies for global bidding Executed critical and complex projects worldwide **Expertise** Heaviest LSAW mill in India Ideal to cater to export and domestic businesses **Locational Advantage** Close proximity with key demand centers Delivered 15+ Million MT Pipes with multiple repeat orders **Customer Centricity** Healthy relationships with international and domestic steel suppliers **Supplier Relationship** Long-term association with global steel and other vendors **Innovation** Patented technology leading to higher productivity and high entry barriers **Global But Local** Domestic presence in key demand areas - USA, Saudi Arabia and India **One-Stop Shop** Steel sourcing to ROW/Laying Site - Managing complete SCM **ESG** Independent Board; Focus on Diversity, CSR and Sustainability



Taking the Welspun Legacy Forward

Leading tomorrow together

About Welspun Group

Welspun Group is one of the fastest growing global conglomerates with businesses in Line Pipes, Home Textiles and Advanced Textiles, Infrastructure, Warehousing, Oil & Gas, Steel and Flooring Solutions.

Among the

global leaders in Home Textiles

Presence in more than

50 countries

Among the top

Large Diameter Pipes producer in the world

26,000

employees across global locations

On track to become among the Top 2 Value Creators in every business we have presence in.



Our Vision

To delight our customers through innovation and technology, and to achieve inclusive and sustainable growth to remain eminent in all our businesses.



Our Mission

We aim to be amongst the:

- Top 2 value creators in each of our businesses
- Top 10 most respected Indian brands
- Top 50 groups in India in terms of market value

Our Purpose

To delight customers through innovation and technology, achieve inclusive and sustainable growth and creating a more sustainable world.

THE WELSPUN GROUP



WELSPUN ENTERPRISES

India's fastest growing infrastructure player



WELSPUN CORP

Global leader in line pipes



WELSPUN INDIA

Global leader in home textiles



WELSPUN ONE

India's leading warehousing & logistics solution provider

Key achievement

Completed India's first 14-lane Expressway in a record time of 18 months

Key achievement

Global leader in line pipes, embarking on new forays into other businesses such as DI Pipes and TMT

Key achievement

Global leader in home textiles with presence in more than 50 countries and a strategic partner to top retailers

Key achievement

A flagship 110-acre Grade A logistics park





A World-Class Product Portfolio

ADDING RELEVANT OFFERINGS TO THE PRODUCT BASKET AND MEETING CUSTOMER **REQUIREMENTS**

PIPE VERTICAL



HSAW Pipes (Helically Welded)

18-140 inch diameter 6-27 mm thickness

Utility for: Onshore Oil, Gas & Water Transmission



LSAW Pipes (Longitudinally Welded)

16-60 inch diameter 6-50.8 mm thickness

Utility for: Onshore/Offshore Oil & Gas Transmission



ERW Pipes

(Electric Resistance Welded)

1.6-16 inch diameter 4-14 mm thickness

Utility for:

Onshore Oil & Gas Transmission and Downstream Oil & Gas Distribution



Coating System

3LPE, FBE, 3LPP, Concrete Weight Coating, Internal Epoxy, Coal Tar Enamel, Inside Cement Mortar Lining


Utility for: Anti-Corrosion



Value-added Service

Utility for:

Double Jointing, Pipe Bending, ID Machining,




STEEL VERTICAL



DI Pipes & Pig Iron (Ductile Iron)

80-1,200 mm diameter K7 and K9 class

Utility for:Potable water distribution



Billets & TMT Rebars

(Thermo Mechanically Treated)

8mm - 32mm

Utility for:

Infrastructure and Housing construction

OTHERS



SS Pipes and Tubes

(Stainless Steel)

6 mm outside diameter (OD) - 168.3 mm OD 0.5 mm to 10.97 mm thickness

Utility for:

Oil & Gas, Refinery, Petrochemicals, Nuclear power, Fertilizers, Energy & Power, Defence, Railways and Aerospace



SS Bars

(Stainless Steel)

Cast Products:

Square - 150 X 150 mm Rectangle - 280 X 350 mm Octagon - 198, 232, 262, 308 mm (Crest to Crest)

Rolled Products:

45 mm to **250** mm diameter

Utility for:

Oil & Gas, Defence, Automobile, Forging Industries, Engineering Industries





Spreading Our Wings Across Continents

Port-based facilities

All major accreditations

Best-in-class equipment and practices

OUR MANUFACTURING FACILITIES

Line Pipes

1,655 кмтра

Total capacity in India

525 KMTPA

Total capacity in United States

375 KMTPA

Total capacity in Saudi Arabia

Other Forays

400 KMTPA

Ductile Iron Pipes & Pig Iron in India

350 KMTPA

TMT (upcoming) in India

150 KMTPA

SS Bars in India

18 KMTPA

SS Pipes & Tubes

MARKETING OFFICES

India

Mumbai, Maharashtra; Lucknow, Uttar Pradesh; Gandhinagar, Gujarat; Bhopal, Madhya Pradesh

- Houston, USA
- Oammam, Saudi Arabia

PLANT LOCATIONS

- Anjar, Gujarat
- Dahej, Gujarat
- Mandya, Karnataka
- Bhopal, MP
- Jhagadia, Gujarat
- Little Rock, United States
- Dammam, Saudi Arabia



14



From the Chairman's Desk



My dear Stakeholders,

THE WORLD, AS WE KNOW

The COVID-19 pandemic has had an overwhelming impact on global businesses and has been the single biggest driver of transformation in the world.

Further, sanctions on Russia contributed to rising crude prices with significant market uncertainties, which led the global commodity markets to witness one of the largest supply shocks in decades, altering global patterns of trade, production, and consumption.

RAKING IN TRANSFORMATIONAL CHANGES

Despite external environmental challenges, Welspun Corp has continued to demonstrate resilience. We relentlessly focused on our 'Business Growth & Diversification' strategy, to consistently deliver a stronger future-ready conglomerate.

This positions us as a global leader in the niche line pipe industry, with geographical diversification, and a steady order inflow from world-renowned customers. From this vantage point, we foresee a bright future with sustainable progress as we advance on our strategic business transformation. In other words, we are changing the shape, color, and contours of Welspun Corp.

We are diversifying our product portfolio and expanding our businesses to enter the B2C segment. Our foray into Ductile Iron (DI) pipes, entry into long products, stainless steel, and the acquisition of Sintex BAPL's NCDs shall enable our B2C transformation.

FY2022: FINANCIAL AND OPERATIONAL HIGHLIGHTS

Today, we have an enviable order book of 925 KMT valued at ₹ 12,250 crores, from global marquee clients. We have been partnering with most of them for over 15 years, having delivered repeat orders worth more than 15 million MT of Pipes. Our US-based Little Rock plant, recently won an order of 325 KMT, valued at over ₹ 5,000+ crores in the United States. This is by far the single largest order and will transport natural gas from the Permian Basin to Houston, the energy capital of the world. Apart from this, the company also secured various prestigious marquee orders globally during the year.

These significant and prestigious orders exhibit an improvement in the overall business sentiments, our strong customer connections, their confidence in our technical expertise, and our project execution capabilities.

Our operational excellence, and our financial discipline, have resulted in a healthy balance sheet which allows us to maintain a sharp focus on emerging opportunities. I am happy to share that this year our Joint Venture Company in the Kingdom of Saudi Arabia was successfully listed on the Saudi Exchange main market. The IPO witnessed a strong demand with an oversubscription of 71.8x from institutional investors and 16.1x from retail investors.

TOWARDS A STRONGER TOMORROW

As energy demands rapidly evolve, we are developing the world's first guideline for the transportation of hydrogen gas in existing and new offshore pipelines, becoming the first Indian company to join the H2Pipe hydrogen pipeline project. We are excited to drive this research supporting the world's energy transition. The project has placed us at the forefront of creating a smarter and more sustainable world.

Further, with an exciting transformation, our immediate priorities will be to create a diversified portfolio, add new target segments, expand our offerings, and stabilize our new businesses. Our foray into the B2C segment will help us strengthen our competitiveness, enhance our brand, penetrate new markets, build a distribution network and provide opportunities to develop new markets.

We are heading into a new horizon with optimism and ambition underpinned by our strong fundamentals. We expect to continue to grow profitably while creating sustainable value for all our stakeholders. Post-pandemic, with demand coming back on track in regions where we operate, we remain geared to support development in the oil, gas, and water industries.

We look forward to your continued support as we embark on this new phase of growth - one that will not only build a stronger future but also contribute to a cleaner, greener planet for generations to come.

I thank all stakeholders for their support, our customers for believing in us; and our employees for their relentless efforts.

Sincerely,

B. K. Goenka

Chairman



Lead Independent Director's Message



Dear Shareholders,

As your Lead Independent Director, I take this opportunity to share insights into the functioning of the Board and the Key Board priorities of the year. The last year has been an exciting one for the Company with various strategic initiatives. Your Board met 9 times during the year for strategic deliberations.

Key Board Priorities during the year:

- Diversification and de-risking initiatives Amendment of MoA, exploring the acquisition of ancillary businesses
- IPO of the Saudi Arabia Joint Venture Company
- Approval for investment in Hybrid Energy Business as part of the Company's ESG-aligned capital allocation strategy
- Approval for investment in IT/ITeS Business Transformation for consolidating and scaling up its digital journey and business transformation
- Oversight of risk management and strengthening resilience
- Sustainability and long-term value creation
- Accelerating digitization and analytics initiatives

CORPORATE GOVERNANCE

Your Board is committed to maintaining the highest standards of corporate governance, transparency and fairness in dealing with all its stakeholders. The Board continues to take various initiatives from time to sustain and further advance the governance practices.

Key enhancements undertaken during the year were as follows:

Themes	Key Initiatives
I. Strengthening governance structure	 a. Expanding the role of the 'Stakeholder Relationship Committee' of the Board from shareholders' grievances to focus on wider stakeholder grievances and feedback. b. Separate meetings between Audit Committee and Internal Auditors & Statutory Auditors (without management presence). c. Review & revision of the Board Evaluation framework and criteria in line with the ESG journey. d. Robust process for selection of Internal Auditors and rotation of Internal Auditors. e. Formalized the role of the Chief Information & Security Officer and the Chief Risk Officer.
II. Unlocking ESG's strategic value	 Making ESG a strategic priority a. ESG Rating from DJSI (ESG Score: 41). b. Strengthening ESG Data Governance by embedding digitization and analytics into the ESG journey – deployed 'ESG Compass', an integrated digital platform to sustain the ESG journey (automating manual data collection and reporting processes in an automated manner). c. Robust monitoring of ESG Goals & Initiatives during CSR & ESG Committee meetings. d. Embedding ESG elements into three lines of defense. e. Establishing a whistle-blower platform for anonymous reporting.

As a Lead Independent Director of your Company, I want to emphasize about the Board's collective commitment towards the highest standards of governance, transparency, and fairness in dealing with all its stakeholders.

Should you have any suggestions, please share your views during the upcoming annual general meeting or write to the Company Secretary. We value your feedback.

Thank you for your continued faith in the Board of your Company. We would continue to work to represent the interest of all the stakeholders.

Sincerely,

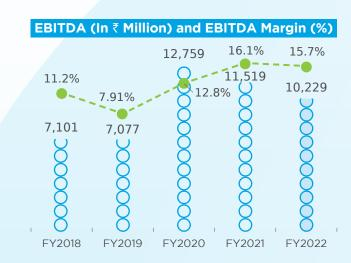
K. H. Viswanathan

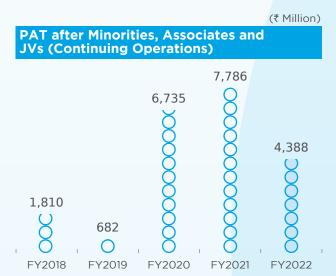
Lead Independent Director




Our Financial Performance

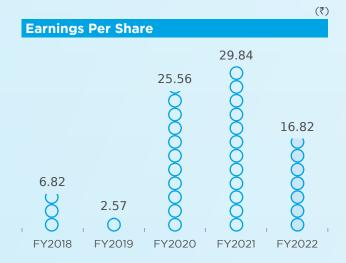






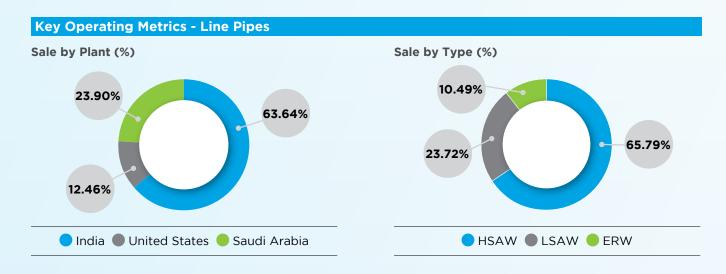


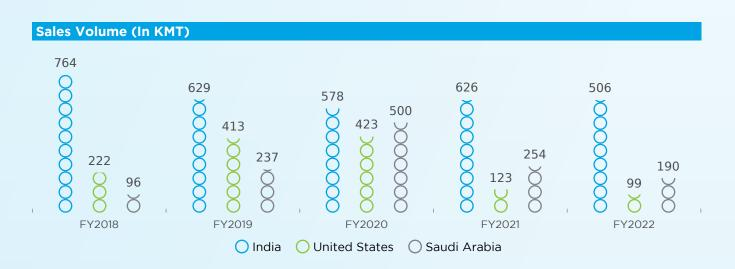




Key Operational Highlights







Specialty



Incubating New Growth Platforms

Having built a strong foundation, we are confident of executing our business growth and diversification plans. Our growth strategy entails diversifying our portfolio mix, improving competitiveness, adding new target segments, expanding the offerings, achieving greater economies of scale and evaluating new opportunities for organic and inorganic growth.

Ductile

Our growth strategy involves creating a diversified product portfolio, repurposing our business to add new target segments, expanding our offerings to address B2B and B2C markets, and making well-considered strategic acquisitions. The diversification into the B2C segment will help the Company significantly extend its base, enhance the brand, penetrate new markets, build a distribution network and provide opportunities to develop new

NEW VENTURES: ORGANIC AND INORGANIC Billets

and TMT

01



MANUFACTURING OF DUCTILE IRON PIPES

With a global leadership in large diameter pipes segment, our recent focus has been on expanding the customer base and overall presence in the segment. In addition, we are also setting up a state-of-the-art Greenfield facility at Anjar, in Gujarat, with capacity of 400 KMTPA to enter the Ductile Iron Pipe business, commissioned to operationalize by early FY 2022-23. Initiatives focused on creating drinking water supply infrastructure add to the optimism.

The Union Budget 2022-23 earmarked ₹ 60,000 crore to the Jal Jeevan Mission, with an aim to provide a functional tap connection to every rural household and supply potable water to 3.8 crore households in FY23. Further, the Jal Shakti Ministry allocated a higher amount of ₹ 86,189 crore, compared to ₹ 69,052 crore earlier. Our projection indicates robust demand for DI Pipes over the next 5-7 years.

TRANSITIONING TO B2C

As part of our growth and diversification strategies, we are setting up a solid platform for higher value-added products and B2C initiatives. Through these planned forays and acquisitions, we plan to leverage synergies in raw material sourcing, common infrastructure, and technical manpower.

To strengthen our Company, we acquired the steel business of Welspun Steel to gain a footprint in the B2C business. The acquisition enlarges our B2C presence and makes us an integrated producer from steel-making to finished products. Our upcoming foray into the TMT bars segment will further solidify our B2C product portfolio.

In addition, we plan to foray into polymer products by way of an acquisition of a national-level brand with an extensive distribution network. Our aim is to leverage the potential synergy of its distribution platform for TMT, and ERW pipes.

OUR PLANNED DIVERSIFICATION STRATEGY

	BU	то	PLANNED BUSINESS	
	Pig Iron and DI Pipes	Specialty Steel	Billets and TMT	Polymer Products
Aim	One of the largest standalone single location facility	Integrated producer from steel-making to finished products	One of the largest key players in the key growth markets of western India	Acquisition of a national level brand
Segment	B2B	B2B	B2B and B2C	B2C
Method of Foray	Greenfield		Acquisitions	



Supporting India's Clean Fuel Transition

As energy demands across the world evolve rapidly, we are confident in undertaking strategic interventions in new opportunities and segments. By laying the foundation for hydrogen gas transportation infrastructure, we not only charted the course for the development of futuristic hydrogen pipelines across markets, but we are also creating a smarter and a more sustainable world.

At Welspun Corp, we take pride in being the first Indian company to have joined the H2Pipe Joint Industry Project on hydrogen pipelines. As part of the project, we are developing the "world's first guideline" for the transportation of hydrogen gas in existing and new offshore pipelines. In addition to enhancing global focus and leveraging our technical expertise, this is leading us towards playing an active role in adding sustainable gains for the industry and creating economic value for the nation.

JOINING THE H2PIPE PROJECT

As a steering member of the committee, Welspun Corp is collaborating with 24 of the world's premier energy companies to provide technical expertise in the project and develop the world's first guideline for the transport of hydrogen gas in existing and new offshore pipelines. With hydrogen emerging as an important pillar for energy transition, the industry-first project targets at providing guidance to the global energy sector as it gradually shifts towards clean energy.



Developing a recommended practice (RP) for design and re-qualification

Complementing existing standards such as DNVGL ST F101 (submarine pipeline systems)

03

WELSPUN
CORP'S ROLE
IN THE H2PIPE
PROJECT

02

Construction and operation of pipelines for hydrogen gas transportation in offshore pipelines

GEARED FOR MULTIPLE PROJECT PHASES

The H2Pipe project will be executed in multiple phases. The first phase will focus on the assessment of existing standards, including the offshore standard DNVGL-ST-F101, to identify the scope and additional considerations for hydrogen transportation. This

will be captured in an industry guideline and will include preliminary experimental activities. The subsequent phases will be experimental to define the requirements and acceptance criteria for offshore hydrogen pipelines.

COLLABORATING WITH OIL & GAS MAJORS





Nurturing Our Human Capital

At Welspun Corp, human capital is an essential building block for creating value. People are our most precious resource and their effective management is critical to our continued success. We proactively seek out, engage and develop people's potential.

We understand the role of human capital in the value creation process and strongly believe that investment in human capital contributes to economic and business growth for the benefit of our employees, employers, and the wider economy. Our constant objective is to groom and develop internal talent and provide them with suitable career opportunities.

With a belief that a better-trained workforce brings increased productivity, and with a commitment to be dynamic and adaptive to change, we strive to bring in the right fit, aligned with our philosophy of fostering diversity and inclusion. With a key focus on employee development and well-being, we are targeting to have an engaged workforce and enhanced productivity.



EMPLOYEE DEVELOPMENT AND ENGAGEMENT

We have structured talent management framework to provide the requisite skillsets to our employees. These are the skillsets that will make them future-ready and help them get better outcomes and results to boost organizational profitability.



As effective communication and transparency play a key role in boosting employee morale, we work on updating the employees on business updates, challenges and way forward. We utilize various communication channels to ensure this. Our platforms and tools ensure the right set of communication with the employees. These platforms also encompass transparency to our employees and the customers. Employee Communication, Employee Connect & Branding, Learning Interventions and Reward & Recognition, to name a few.

To keep them informed about the organization's progress and initiatives, and to understand their aspirations and concerns, we use platforms like periodic Town Halls, monthly collaboration meetings and skip meetings. Apart from this, we have initiated several engagement drives to engage our employees. Monthly birthdays and anniversaries, festivals, International and National Day celebrations, Safety Week celebrations are a few of these initiatives that keep our employees' engagement levels high.



Employee hiring and retention

Employer branding through campus hiring and technical tie-up for skill availability were some of the initiatives adopted to achieve a blended workforce and bring in fresh ideas to work. We designed and implemented Campus-to-Corporate programs with structured periodical assessment and panel interviews to evaluate Graduate Engineer Trainees, Diploma Engineer Trainees, and Management Trainees. They were also given exposure on behavioral training programs that helped them acclimatize themselves to the organization's culture. During this year, we joined our hands with technical institutions like GEC, Bhuj, Polytechnic College, ITI Bhuj, Global Skill Park and CIPET. With this, we aim to hire technically-skilled workforce and gain the engineering know-how, raking in technological enhancement within the organization.

Employee well-being

Our employees are our greatest resource and we ensure that we provide them with adequate opportunities for our professional development and well-being. We diligently promote a conducive work environment with a good work-life balance for all our employees.

- Our comprehensive employee benefit plan includes parental leave, a mediclaim policy covering immediate family, personal accident insurance, term-life insurance, travel insurance, leave benefits, provident fund, and car lease to name a few
- Socio-cultural activities like get-togethers, yoga, meditation, sports competitions, festival celebrations and community programs are organized. Wellness corner, Welspun Radio and WeVolunteer app provides a technical edge, in line with continual improvement process



Learning interventions are crafted considering diverse strata of talent within the organization. Our customized learning journey covers functional, behavioral and leadership development programs. Our programs focus on various drives designed in line with Welspun's values.

Our Learning & Development programs

- Our self-learning platforms, WeWisdom and WeLearn, provide our employees an opportunity to learn anywhere, any time through micro-learning modules, book reviews and videos designed on various practices and success stories across the globe
- To create a competitive learning environment, we have initiated challenges and leaderboards to ensure the employees endeavor to get top ranks. Recognizing the Top Learners boosts their confidence and increases their urge for learning
- We adopted some focused group initiatives catering to the learning needs of special initiatives. Gamified learning opportunities during Learning Week; special initiatives for Women of Welspun with conscious women-related programs to develop women leadership pipeline; and iEmpower program for managers of women employees to create a top-down approach for an inclusive workplace
- Wisdom Through Video (WTV) is an initiative whereby employees are invited to watch TED Talk videos together and brainstorm on various learnings. Topics for WTV are also recommended by eminent team members
- We send a fable on Monday mornings to all employees to kickstart the new week and conquer the Monday morning blues
- Welspun Culture & Values Integration
 Workshop is organized regularly, referring to
 the expansion of WCL Family with new SBUs.
 This was arranged to imbibe and cascade our
 Welspun values to the upcoming Ductile Iron
 Pipe business
- To standardize the functional competencies of employees across functions and locations, a Functional Competency Framework has been created for job functions across WCL. With this defined competency framework, we will have a clear visibility on career maps and development plans for all the employees



During the pandemic, we conducted santization and fumigation exercises, and plotted Bus Marshals to keep social distancing and mask checks. We also took the challenge to ensure 100% employee vaccination. We established employee connect across locations not only for our employees, but also checked on family's well-being. As our employees appreciated this connect drive, it helped to establish a personal touch and care among the workforce. As a tribute to some of our employees who lost their lives during the second wave, we planted saplings at the VIP garden area during the Environment Week.



Building India's Social Infrastructure

We are proactive to the immediate global need for sustainable practices and share a cherished bond with the communities around us. With a steadfast commitment to areas of Education, Empowerment, Environment & Health, we work closely within our surrounding villages to touch, heal, and better the quality of lives around the world.

We have a pledge to behave ethically and contribute to economic development while improving the quality of life of the local communities and the society at large. In everything

we do, there is a strong commitment to sustainable development, and balancing the needs of the present with those of the future.

Some of our key community initiatives



Welshiksha

To enhance the teaching and learning process for teachers and students by using the latest technologies, we have taken up an initiative to digitalize primary and secondary school classrooms of government schools and make them more conducive towards learning. Moreover, community-driven initiatives have been executed to ensure that not only students, but the community as a whole understands the importance of education and supports these initiatives.

436

Classroom installations

70,000 Students benefited



VelNetrotva

In our endeavor to empower women from identified locations towards better health and sustainable livelihood, we work towards improving the preventive and curative health practices in rural India. The initiative also focuses on creating sustainable farm and non-farm-based livelihood opportunities for women, farmers and Self-Help Group members. Free consultations and medicines are provided, health camps are conducted for the community at large, and a mobile medical unit travels to remote locations across many villages to assist people in healthcare.

1,350

Women Entrepreneurs across 90 villages 70,000

Women Beneficiaries



The Welspun Super Sport Women Program is a pioneering initiative designed to support female athletes across different life stages – grassroots, national and international level. The program supports female athletes, especially those coming from challenging backgrounds to achieve their sporting endeavors.

31 Athletes benefited

in 20 Sports

365 Medals won





All our green initiatives and activities related to nature constitute and are factored into the Wel-Vriksha program.

40,000 Trees planted

5,000Sanitation blocks constructed

15 Ponds deepened to retrieve

115,000 cum water



Wel-Krishi

As part of the Wel-Krishi program, we work with the farmers' community. Through an integrated approach, we help them grow better produce. We also facilitate them leverage the government schemes, besides also providing support through dedicated and experienced persons in the field.

15,000

Farmers benefited



The Wel-Suraksha program aims at diving into awareness on road safety and providing certified trainings to communities living near the highways. The key objective of this initiative is to reduce road accidents and improve emergency response services towards accident cases.

45,000

Community members reached



We-Volunteer

Through We-Volunteer, we support and encourage our employees to contribute towards the community for mutual benefit.

2,456

Employees engaged for We-Volunteer 6,202

Volunteering hours clocked




Translating Sustainability Into Lasting Outcomes

We have incorporated sustainability as an integral part of our sustainable business model and of building a future-ready organization. Our ESG efforts are targeted at accelerating our aim of being recognized as the most trusted organization in the sector. With this, we remain dedicated to making a net positive contribution to the society and the environment.

At the recently concluded COP26, India took ambitious targets to reduce GHG emissions as well as increase the share of renewable energy in the overall mix, while also declaring 2070 as the target by which to achieve "Net-Zero" status. At Welspun Corp, we support this national agenda by including sustainability as an integral part of our sustainable business model and by building a future-ready organization.

The Company's sustainable business model is such that it continues to strengthen its business

drivers, fortify its position in the steel pipe market and deliver value to all the stakeholders. We are developing one-of-a-kind customer-centric solutions that can change people's lives and help them meet tomorrow's challenges. The Company's efforts to improve people's skills and process efficiencies, as well as to produce more sustainable and innovative goods, are making a real difference in the lives of our customers, while also preserving the environment and ensuring the prosperity of the communities around which we operate.



At WCL, sustainability has always been at the core of our business practices. Last year, we initiated an organized approach to clearly articulate our sustainability vision and the means to achieving it through a comprehensive roadmap with defined goals, targets and initiatives. This roadmap covers Environment, Social and Governance parameters, including energy, water, waste, safety, employee welfare, diversity, CSR and governance.

MATERIALITY ASSESSMENT

To focus our efforts, we conducted a materiality assessment to identify key focus areas which we should prioritize. There were 20 ESG material issues identified as priority material topics through this assessment which are true to the core values of the company, while also adhering to national and international frameworks. We also conducted a maturity assessment to understand where we currently stand and determine the initiatives and programs required to achieve our sustainability goals.

Through these steps, we arrived at a framework with sustainability goals with baselines and KPIs across environmental, social and governance aspects. We have taken targets on energy, carbon, water, waste, safety, community development initiatives and public disclosures in alignment with the identified critical material issues.

To achieve these goals, we have a robust governance mechanism in place which drives and monitors the progress in the achievement of these goals. The governance of our ESG initiatives is spread across the organizational levels. The KPIs are reviewed regularly at the Board level to ensure accountability and enable effective decision-making, and to monitor and manage our ESG progress.

WCL has implemented the ESG compass, a tool that enable real-time tracking of all the parameters defined across Environment, Social and Governance aspects. The compass is integrated with various enterprise resource management tools that aids automated tracking of ESG KPIs, which ensures accuracy and accessibility of information at any given time.

We have illustrated below some of the initiatives taken this year across Environmental and Social aspects, aligning with our overall sustainability goals.

Welspun Corp's approach to Environment, Social & Governance aspects



Environment

Word Er Character Characte

3,09,421 _{GJ}

Energy consumption during the year

2,28,324 kL

Water consumed

30 MLD

Capacity of Sewage Treatment Plant set up at Aniar

15,600 MT

Waste generated

12,955 MT

Waste recycled

153 MT

Waste reused



At WCL, we are committed to minimizing our impact on the environment, while maximizing our resource efficiency. This commitment flows right from the top, as evidenced by the expansion of the scope of our CSR Committee to include ESG matters, resulting in its renaming as 'ESG & CSR Committee'. We also have an ESG & CSR Policy which serves as a guideline for our sustainability initiatives.

Showcasing our inclination towards adopting the best practices for our climate change efforts, we have implemented the guidelines from the TCFD framework. The report will be made available in the public domain shortly. Using this framework, we have explored climate change risks and

opportunities across three timeframes: short-term (up to 2030), medium-term (up to 2040), and long-term (up to 2050).

All the identified climate change risks have been categorized as either physical or transition risks, and their potential financial impact as well as mitigation actions are listed in the report. Scenario analysis was conducted for transition risks utilizing IEA World Energy Outlook 2021 (WEO-2021) and Net-Zero Emissions (NZE) scenario, whereas various scenarios such as SSP 1-2.6, SSP 2-4.5, and SSP 5-8.5 were used for physical risks. Similarly, climate-related opportunities have been identified, along with their potential financial impact and strategies to harness the opportunities.

In order to effectively track and assess the climate-related risks and opportunities, the following metrics and targets were taken:

Sr. No.	KPI & Metric	Target
1	Total GHG Emissions (MT of CO2e)	WCL has set a target to become carbon neutral by 2040 and to use 10% Renewable Energy by 2025, and 20% Renewable Energy by 2030
	Scope 1 emissions (MT of CO2e)	3,365
	Scope 2 emissions (MT of CO2e)	92,435
2	Water intensity (KL/MT)	WCL has set a target of 0.55 KL/MT and 0.40 KL/MT for FY25 & FY30, respectively. It has also set an overarching target to become water neutral by 2040.
3	Waste to landfill (MT)	WCL has set a zero waste to landfill (ZWL) target by 2030 and to limit waste to landfill by 1 MT by 2025.
4	Sustainable Supply Chain (% of suppliers assessed as ESG compliant code of con	



ENERGY EFFICIENCY

To achieve these targets, we have adopted various measures such as retrofitting LED lights, using sludge as alternate fuel in boilers, improvements in the HVAC system, installing Variable Frequency Drives (VFDs), digital temperature controllers, switching to efficient pumps, and replacing the use of furnace oil and LPG with natural gas. Further, we have plans to set up a 300kW solar park at our Anjar facility.

Based on the measures taken, our total energy consumption for the reporting year is 3,09,421 GJ. We have also measured our Scope 1, 2, and 3 emissions, with figures of 3,365, 92,435, and 5,02,453 tCO2e, respectively. This translates into 14.7 tCO2e per ₹ Crore of turnover.

WATER EFFICIENCY

Sensitive to the value of water as a precious resource, we have also taken initiatives to recycle and reuse wastewater in the facility, through the installation of an STP of 30 MLD at the Anjar facility, located in a water-stressed area. This year, we consumed 2,28,324 kL of water while discharging 94,290 kL.

WASTE MANAGEMENT

We have also employed effective waste management practices at our establishments. The different types of waste are handled appropriately as per their characteristics. After collecting the waste in waste bins, they are stored at temporary storage yards at each plant. Designated Waste Storage Yards have been identified at the plants. The waste is then transported to authorized vendors for further processing. Further, co-processing disposal practices have been adopted for major classes of hazardous waste.

To reduce hazardous waste from paints, the hose length of mixed paint has been reduced from 1,500 mm to 1,250 mm, and flushing time has been optimized through automation using timers. This year, a total of 15,600 MT of waste was generated, out of 12,955 MT of waste was recycled, while 153 MT of waste was reused. Thus, almost 85% of the waste generated was either reused or recycled, serving as a testament to our sustainability efforts.



Social

742 employees and

937 permanent workers are covered with health insurance

0.53

LTIFR reported in FY22

100%

of employees and permanent workers accorded retirement benefits (PF and Gratuity)

1.5 lakh

people Beneficiaries of Health and Education programs 98%

of permanent workers undertook courses for skill upgradation

50%

of identified critical suppliers were assessed on WCL Supplier Code of Conduct





At WCL, we seek to create and maximize value for all our key stakeholders, including employees, suppliers, customers, communities, and the government.

Our people are our greatest assets. We endeavor to provide the best experience to all our employees, while nurturing their talent and fostering a culture of inclusivity and openness. All our 742 employees and 937 permanent workers are covered with health insurance. Our employees are also provided with accident insurance, and maternity benefits for women, while men have paternity benefits. There are 100% of our employees and permanent workers who are accorded retirement benefits such as Provident Fund and Gratuity.

Training of employees on necessary as well as desired skills is taken as a priority. All our employees and 98% of our permanent workers have undertaken courses for skill upgradation, whereas 60% of our employees and 88% of our permanent workforce have received safety training.

HEALTH AND SAFETY

We have a comprehensive health and safety management system in place to reduce the frequency and probability of harm at the workplace. A structured approach is taken for the identification and assessment of work-related hazards, which includes collection of existing information about workplace hazards, inspection of the workplace, identification of hazards, and investigation of incidents to ensure they do not happen again.

To further enhance safety at the workplace, we use labels and signs, ensure employees have the right tools at hand, and encourage stretch breaks. We also partner with occupational clinicians and reward employees for safe behavior. Frequent internal and external audits are also conducted. As a result of our efforts, we reported an LTIFR of 0.53 this year.



AN EQUAL OPPORTUNITY EMPLOYER

Keeping with our belief in inculcating an inclusive work culture, our premises are accessible to differently-abled employees and workers. We have also formalized an equal opportunity policy, which is available on our website.

Two of our plants are assessed and certified with SA8000. This certification, which assesses factors such as child labor, forced labor, sexual harassment, discrimination, and wages demonstrates our commitment to treating our workforce fairly.

We have a well-established mechanism for employees and workers to air their grievances. At Anjar, the Social Performance Team captures and resolves such grievances, while at Bhopal, we have a grievance register to record any grievances. We did not receive any complaints about the working conditions or health and safety.

EMPOWERING COMMUNITIES

As a responsible corporate citizen, we believe it is our duty to empower the lives of the communities around which we operate. To this end, we have initiated programs such as Wel-Shiksha, Wel-Netrutva and We-Volunteer. We aim to address social concerns such as the health and education of vulnerable groups through these initiatives, which have benefited nearly 1.5 lakh people. More details of our CSR initiatives are presented in Annexure 4 of the Directors' Report.

SUPPLY CHAIN SUSTAINABILITY

WCL strives to address this concern through its vision of creating a shared value for all its stakeholders. We believe in collaborating with our value chain partners and together create a positive environmental and social impact. With this approach, WCL endeavors to institutionalize sustainability considerations in all sourcing or procurement decisions. Through the implementation of sustainable procurement and responsible sourcing policy, we are working towards encouraging its supply chain partners to implement management systems that focus on environmental and social guiding principles outlined in this policy.

Furthermore, we have defined Suppliers Code of Conduct to address and mitigate the issues of legal and regulatory compliance and managing environmental and social aspects across its value chain operations. This Code of Conduct is aligned with local regulatory requirements, principles of United Nations Global Compact (UNGC), United Nations Guiding Principles on Human Rights and the relevant International Labour Organization (ILO) conventions. The Company encourages its partners to strictly adhere to and carry out their business activities in accordance with our Code of Conduct.

We also developed a supplier scoring methodology to quantitatively assess our suppliers based on the suppliers' Code of Conduct. The organization identified suppliers critical for WCL operations and imparted workshops with an aim to provide training and guidance to its suppliers on sustainable procurement practices and march towards the path for creating a shared value of sustainability. In FY22, 50% of the identified critical suppliers were assessed on the WCL Supplier Code of Conduct and ESG issues, thereby achieving the supply chain assessment target for the financial year.







Corporate Governance Framework

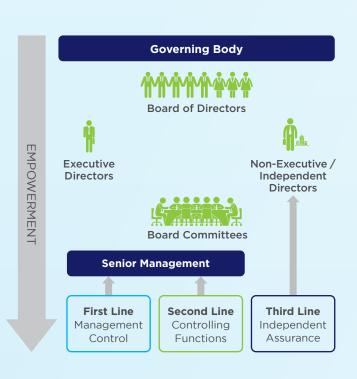
The corporate governance framework is based on diverse Board & Board Committees and separation of the Board's supervisory role from the executive management team. As a good governance practice, there is a separation in role of Board Chairman and Managing Director at Welspun. The role of the Board and Board Committees is defined in the Board and Committee charters.

CORPORATE GOVERNANCE STRUCTURE

Corporate Governance Framework

Inculcating the three lines of defense culture





OUR GOVERNING POLICIES

1	ESG Policy	7	Policy on Governance of Material and Other Subsidiaries	13	Investment Policy	19	Policy for Inquiry in the event of leak or suspected leak of UPSI
2	Sustainable Procurement Policy	8	Nomination and Remuneration Policy	14	Risk Management Policy	20	Ethics Policy
3	Policy on Investors' Grievance Redressal Mechanism	9	Quality Policy	15	Legal Compliance Policy	21	Record and Archival Management
4	Whistle Blower Policy and Vigil Mechanism	10	Code of Conduct for Board of Directors and Senior Management	16	POSH Policy	22	Internal Financial Control Framework
5	Policy on Board Diversity	11	Foreign Exchange Risk Management Policy	17	Dividend Distribution Policy		
6	Policy on Transaction with Related Parties	12	CSR Policy	18	Insider Trading Policy		

THREE LINES OF DEFENSE MODEL

The Company has a well-established three lines of defense model that governs the effective functioning of the organization. Each of the three lines play a distinct role within the organization's wider governance framework. At Welspun, all three lines of defense operate in a coordinated manner with the common objective to support the organization in achievement of its objectives and effective risk management. As part of periodic review, during the year, the Company reviewed maturity of entity level controls and three lines of defense model to embrace evolving leading practices and strengthen organizational resilience.

FIRST LINE (Prevent risks)

- Operating Management / Business Functions
- Primary ownership of risks. Owns and manages day-to-day risks as a first line of defense as per defined policies and procedures
- Reports to the senior management

Over the years, the Company has established a very robust first line of defense through a combination of people, process and technology. There are well-defined policies, procedures, responsibilities and system controls to prevent the occurrence of risks. Automation and digitization of processes have further enabled to reduce risk and enhance governance.

SECOND LINE (Prevent and detect risks)

- Monitoring and Oversight functions
- Monitors risks and controls, legal compliances, enterprise risk management; supports in establishing policies and procedures
- Reports to the senior management

Second line of defense plays an important monitoring role. The Company has established a comprehensive management reporting framework and leverages data analytics for monitoring key performance indicators (KPI) and key risk indicators (KRI).

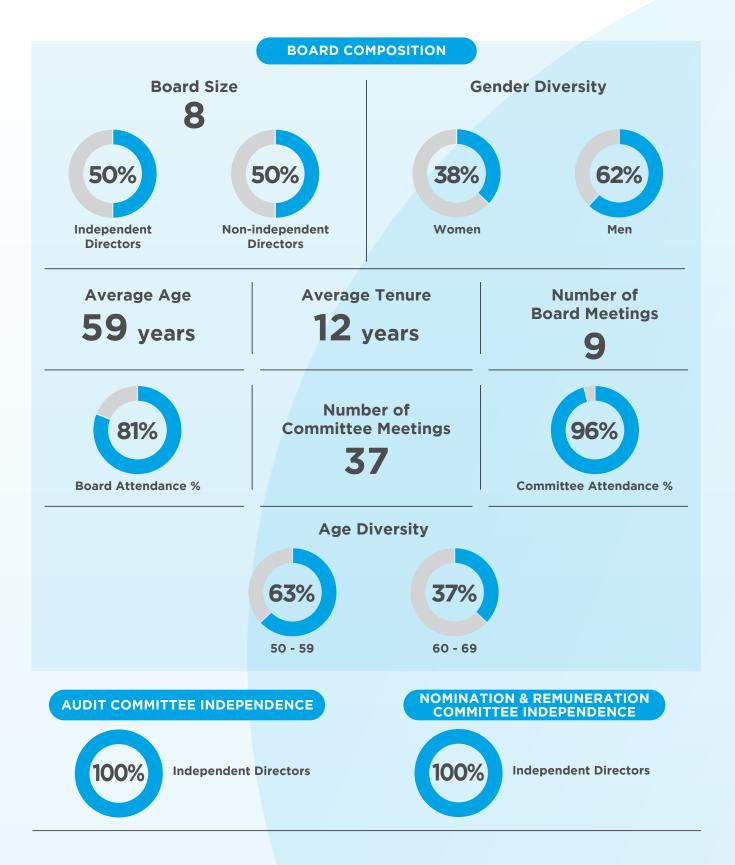
THIRD LINE (Detect risks)

- Independent assurance (Internal Audit Function)
- Reports to the governing body

Independent assurance function serves as a third line of defense. It helps accomplish objectives by bringing a systematic, disciplined approach to evaluate and improve the effectiveness of risk management, controls, and governance processes.









Awards & Recognition

4

WCL Mandya bagged the Excellence Award for Swaccha Welspun Abhiyaan WCL Bhopal awarded with Appreciation Certification from Bhopal Collector and Bhopal Industrial Minister for employment opportunity for ITI

trainees



WCL Bhopal received the Gold Award for Occupational, Health & Safety from Assam Governor

WCL's Anjar Pipe
plant won the Golden
Peacock Occupational Health
and Safety Award 2020. The
Anjar plant also won Gold Award in
Environment Preservation category
at the 7th Exceed Environment
Award 2020 under the Environment
Preservation Category in the
manufacturing sector on a
national level.

AWARDS WON BY ANJAR PIPE

- Won the National Award for Manufacturing Competitiveness 2021 - Gold Award by International Research Institute for Manufacturing
- Won an award for Digitalization in Utility
 Management System through integration of real-time data dashboard with trends and reports
- Won Gold Award for Environment Preservation in the category of Manufacturing - Pipes Sector
- Won Gold Award for Manufacturing Competitiveness 2021. Plant has received a score of 89.3 out of 100, highest in the category
- Won an award under 'National Welding Seminar 2021' conducted by Indian Institute of Welding in the category of:
 - Coil End Welds in Helical Seam Pipes Automated process control for quality
 - Implementation of Industrial 4.0 in the field of Line Pipe Welding
- Winner of Merit in International Safety Awards 2022 by British Safety Council, UK





Management Discussion and Analysis



Vipul Mathur MD & CEO

GG

FY 2021-22 was a significant year for the Company as we took decisive steps in executing on our Business Growth & Diversification Strategy. The acquisition of the Steel business of Welspun Steel was completed and significant progress was made on our upcoming Ductile Iron plant. The beginning of the financial year was marked by the onset of the deadly second COVID-19 wave in India while during the last quarter, the war between Russia and Ukraine broke out. We demonstrated tremendous resilience in a weak operating environment with strong inflationary pressures. As we move towards a new journey of growth along with sustainability at the core, we are confident of generating value for all our stakeholders. Our foray into the B2C segment will help further strengthen our business model and provide a stronger base for future growth. Overall, we are well positioned to help the development of sustainable infrastructure and meaningfully impact lives across the world.

MANAGEMENT DISCUSSION AND ANALYSIS

The Management Discussion and Analysis (MD&A) should be read in conjunction with Welspun Corp Limited's ('Welspun' or 'WCL' or the 'Company') Audited Consolidated Financial Statements and Notes for the year ended March 31, 2022. Welspun's financial situation and activities for FY 2021-22 are covered in this MD&A. Legal tender is stated in Indian Rupees unless indicated otherwise. The figures used in the analysis are on a consolidated basis, with the equivalent figures from the prior year regrouped and reclassified where needed.

FORWARD-LOOKING STATEMENT

This analysis contains forward-looking statements, which may be identified by their use of words like 'plans', 'expects', 'will', 'anticipates', 'believes', 'intends', 'projects', 'estimates' or other words of similar meaning. All statements that address expectations or projections about the future, including but not limited to statements about the

Company's strategy for growth, product development, market position, expenditures, and financial results, are forward-looking statements. Forward-looking statements are based on certain assumptions and expectations of future events. The Company assumes no responsibility to publicly amend, modify or revise any forward-looking statements, on the basis of any subsequent developments, information or events.

COMPANY OVERVIEW

Welspun Group is one of India's fastest-growing conglomerate with a leadership position in line pipes, home textiles, infrastructure, warehousing, retail, advanced textiles, and flooring solutions.

Welspun Corp Limited (WCL) is a flagship company of global conglomerate 'Welspun Group'. WCL is a one-stop service provider offering end-to-end pipe solutions ranging from a diameter of 1.5 inches to 140 inches. The business also offers specialized coating, double jointing, and bending as some of its core strengths. With a current capacity of over 2.5 million MTPA in Dahej, Anjar, Mandya, and Bhopal in India, Little Rock in the USA, and Dammam in Saudi Arabia (associate company); WCL takes pride in being a preferred supplier to most of the Fortune 100 Oil & Gas companies, globally.

As a part of its Business Growth & Diversification strategy, WCL is setting up a state-of-the-art Greenfield facility at Anjar to enter the Ductile Iron Pipe business. It has also acquired the steel business of Welspun Steel Limited (WSL) through a scheme of arrangement. Through this acquisition, the Company looks to add stakeholder value by manufacturing of BIS Certified Steel Billets, Direct Reduced Iron, TMT Bars, Stainless & Alloy Steel and Stainless Steel Tubes & Pipes.

With 360-degree abilities in pipe products, operational excellence, and technological innovation,

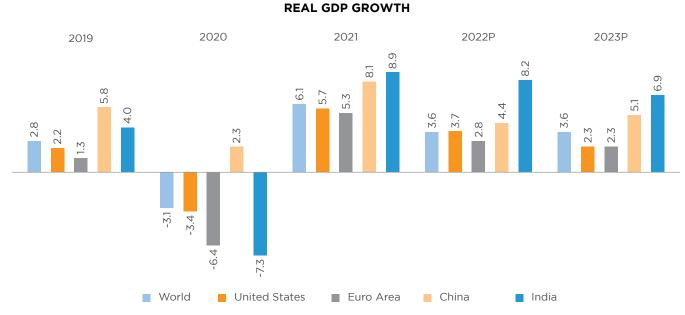
WCL has undertaken some of the most challenging projects around the world viz. world's deepest pipeline, world's heaviest pipeline, and others. Supported by its state-of-the-art facilities and global-scale operations, WCL caters to energy and water resource management for the safe and environmentally-friendly transportation of oil, gas, petro-products, and water.

GLOBAL ECONOMIC OVERVIEW

The global economy recovered in 2021 following the disruption caused by COVID-19 in 2020. On the back of international collaboration in adapting functional health policies and efficient fiscal and monetary policies, the global economy is estimated to grow by 6.1% in 2021, compared to a contraction of 3.1% in 2020. The global recovery has largely been spearheaded by emerging markets and developing economies, growing their gross domestic product (GDP) at an average of 6.8% and the advanced economies growing at an average of 5.2%. The biggest contributors to the growth in advanced economies were France, Italy and UK growing at 7.0%, 6.6% and 7.4% respectively. Similarly, the biggest contributors to the growth of developing economies were China and India estimated to be growing at 8.1% and 8.9% respectively. The crude prices saw a sharp increase of 36.0% between August 2021 and February 2022 owing to a strong demand, short-lived effects of the Omicron variant of the COVID-19 pandemic followed by the Ukraine and Russia war.







Source: IMF World Economic Outlook April 2022

Post COVID-19, the global economy was on a recovery phase. However, the ongoing Russia and Ukraine war coupled with the possibilities of another wave of COVID is expected to impact global economic growth in 2022 and 2023. Russia is a key provider of oil, gas, and metals, as well as wheat and grain, which it shares with Ukraine. Due to diminishing availability, many goods' prices have seen a sharp rise. Although, following the announcements of the US and IEA oil stock releases, crude prices dropped by over USD 10/barrel, with ICE Brent trading at USD 104/barrel in April 2022. The war has resulted in a downward revision from the World Economic Outlook (WEO) January forecast, to a growth of 3.6% in 2022 and 2023, with both Russia and Ukraine expected to experience large GDP contractions in 2022. Medium-term outlooks for most Country Groups have been revised downwards by IMF, with the exception of commodity exporters, who have benefited from the rise in energy and food prices. Advanced economies' aggregate output may take longer to return to pre-pandemic levels. Further, the divergence between advanced economies and Emerging Markets and Developing Economies (EMDEs) that emerged in 2021 is projected to persist, implying some long-term scarring from the pandemic. The crisis may also benefit EMDEs, as they may be able to acquire vacant Russian and Ukrainian markets. As a result, their output is expected to grow 3.8% in 2022 and 4.4% in 2023.

The supply-chain disruptions across the globe have resulted in a higher-than-expected broad-based inflation. Further, with the ongoing Ukraine and Russia war, inflation is expected to remain elevated for a longer timespan than previously forecasted by IMF. The inflation is projected at 5.7% for advanced economies and 8.7% for emerging and developing

economies in 2022. Further, to reduce the impact of rising energy prices, many governments will need to diversify their energy sources and boost efficiency wherever possible in the near future. Increased output in OECD nations, reduced protectionism, and multilateral logistics support will benefit the countries most harmed by a disruption in supplies from Russia and Ukraine.

GLOBAL ENERGY DEMAND

The global energy demand is set to increase from 275.4 mboe/d (million barrels of oil equivalent per day) in 2020 to 352 mboe/d by 2045. China, India, and other developing countries will continue to drive increase in global energy demand. Global demand for oil-based products is expected to reach 94.5 (mboe/d) in 2025 and 99 (mboe/d) in 2045. Oil demand in non-OECD nations is expected to rise, and despite a slowing in demand growth in the second half of the projection period, oil will continue to hold the largest proportion of the global energy mix throughout the forecast period. Consumer demand in OECD countries will have a brief period of significant growth as they recover from the COVID-19 pandemic, followed by a long period of stagnation.

The demand for natural gas is expected to rise from 64.2 mboe/d in 2020 to 85.7 mboe/d in 2045. However, growth is likely to slow over the forecast period due to rising renewables penetration and ongoing efforts to enhance energy efficiency. Almost 95% of the increase in gas demand will come from developing countries, mostly in Asia and the Middle East, and is driven by the power generating and industrial sectors. Gas is predicted to overtake coal as the second-most important fuel in the energy mix by 2030.

			Leve mboe				Growth mboe/d	Growth % p.a.	Fuel share %	
	2020	2025	2030	2035	2040	2045	2020-2045	2020-2045	2020	2045
Oil	82.5	94.5	97.3	98.6	98.9	99.0	16.5	0.7	30.0	28.1
Coal	72.9	74.4	71.7	67.9	64.4	61.3	-11.7	-0.7	26.5	17.4
Gas	64.2	69.8	74.8	79.5	83.2	85.7	21.6	1.2	23.3	24.4
Nuclear	14.3	16.0	17.5	19.0	20.7	22.0	7.6	1.7	5.2	6.2
Hydro	7.5	8.2	8.9	9.5	10.2	10.5	3.0	1.4	2.7	3.0
Biomass	27.2	29.4	31.7	33.8	35.7	37.0	9.7	1.2	9.9	10.5
Other renewables	6.8	11.3	24.0	24.0	31.2	36.6	29.8	7.0	2.5	10.4
Total	275.4	303.6	319.3	332.3	344.3	352.0	76.6	1.0	100.0	100.0

Source: OPEC-World Oil Outlook 2021

To summarize, global primary energy demand is expected to increase by 28% in the period between 2020 and 2045, with all energies required, driven by an expected doubling in size of the global economy and the addition of around 1.7 billion people worldwide by 2045. All energies will witness growth, with the exception of coal. Renewables see the largest growth, followed by gas, but oil is still expected to retain its number one position in the energy mix.

To meet this demand requires huge investments. It is clear that underinvestment remains one of the great challenges for the oil industry and this was exacerbated by the COVID-19 pandemic. Without the necessary investments, there is the potential for further volatility and a future energy shortfall, which is not in the interests of either producers or consumers.

OIL

Stringent lockdown measures owing to rising COVID-19 cases in China and the weaker-than-expected demand in OECD countries at the beginning of the year 2021 led to the moderation in global oil demand. The world

oil demand is projected to average 99.4 mb/d (million barrels/day) in 2022, up 1.9 mb/d from 2021. EIA (U.S. Energy Information Administration) estimated Global oil supply to have been increased by 450 kb/d to 99.1 mb/d, majorly led by demand in non-OPEC countries. Despite Russian oil supply disruptions, the major shortfall would be matched owing to reduced demand forecasts, continuous output increases from OPEC members as well as the US and other non-OPEC countries, and significant stock releases from IEA member countries. Global oil inventory have fallen for 14 months in a row, with February stocks 714 mb below the end-of-2020 level and OECD countries accounting for 70% of the drop. From April to August 2022, global refinery throughputs are expected to rise by 4.4 mb/d due to additional capacity and usual seasonal gains. This would allow product inventories to see their first rise in two years. providing some relief to the market's tightness. Overall, 2022 runs (quantity of crude oil processed in the refinery) are expected to increase by 3 mb/d year-on-year, but will remain below 2017 levels.



6

-4

105 world production forecast 100 world consumption 95 90 85 0 Q2 Q3 Q4 Q2 Q3 Q4 Q1 Q2 Q3 Q4 Q1 Q2 Q3 Q4 Q1 Q2 Q3 Q4 Q1 Q1 Q2 Q3 04 Q2 Q3 Q4 2017 2018 2019 2020 2021 2022 2023 8

World liquid fuels production and consumption balance (million barrels per day)

Source: EIA, U.S. Energy Information Administration (EIA) Short-Term Energy Outlook (STEO) April 2022 report

Crude oil prices have risen as a result of Russia's ongoing invasion of Ukraine. The Brent crude oil spot price averaged USD 117 per barrel in March, a USD 20/b increase from February. Sanctions against Russia and other activities contributed to a drop in oil production in Russia, raising market concerns about the possibility of more supply disruptions. In March 2022, STEO report predicted that 98.3 mb/d of petroleum and liquid fuels were consumed globally, up 2.4 mb/d from March 2021. The degree to which existing sanctions on Russia, any prospective future sanctions, and independent business actions affect Russia's oil production or sale in the global market will determine actual future oil prices.

implied stock build

implied stock draw

Lower demand expectations and sustained output increases from OPEC+ members in the Middle East, as well as the US and other non-OPEC+ countries, should bring the market back into balance. In addition, how other oil producers react to current oil prices, as well as the impact macroeconomic events may have on global oil demand, will be key factors in determining oil prices in the future months.

NATURAL GAS

Global natural gas consumption showed a strong recovery in 2021, with an estimated 4.5% y-o-y increase. This is more than twice the equivalent of the decline experienced in 2020 and the third strongest

year since 2000, after 2010 and 2018 (which grew by 7.8% and 5.2% respectively). This strong growth resulted from the combination of a rebound in economic activity after the lockdowns of 2020, boosting consumption in the industrial and power generation sectors, and a succession of extreme weather events that led to higher than expected heating and power generation needs. Growth slowed significantly in the second half of 2021 at about 3.0% in Q3 2021 and down to 1.0% in Q4 2021 due to a challenging price environment, gas supply constraints, soaring fuel prices and softening of the economic recovery.

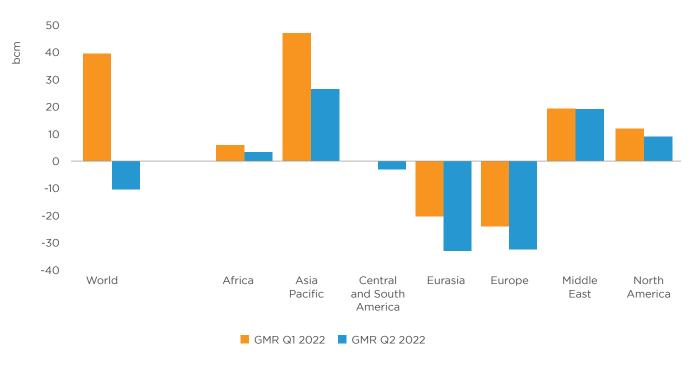
The invasion of Ukraine by Russia has sparked a huge energy supply and security crisis, sending commodities prices to new highs and threatening the world economy. The conflict has increased the pressure on natural gas prices and heightened uncertainty in an already tight market. Lower Russian supplies have been largely compensated for by LNG, transforming Europe into a premium market and diverting cargoes away from Asia Pacific and other regions. As a result of the constrained supply, high prices, and increased market uncertainty, worldwide gas consumption growth has been revised downward, and is now predicted to be negative in 2022.

As per the IEA-Gas market report Q2 2022, global natural gas consumption growth for 2022 is



lowered from 1.0% to just below zero, implying a demand reduction of 50 bcm (billion cubic meters) as compared to the previous quarterly report's prediction. Almost all areas have been revised downwards, with the Asia Pacific region bearing a substantial portion of the impact. This is due to a combination of a reduced economic outlook caused by high commodity prices and the potential of physical limits on access to LNG – particularly for price sensitive clients with a higher exposure to short-term LNG procurement.

Natural gas consumption growth for 2022 in Q1 2022 and Q2 2022 Gas Market Report (GMR)



Source: IEA, Gas Market Report, Q2-2022

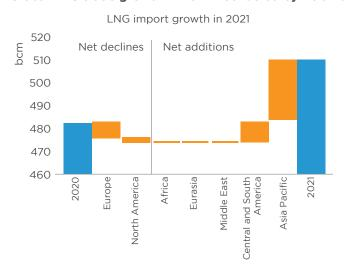
LIQUEFIED NATURAL GAS (LNG)

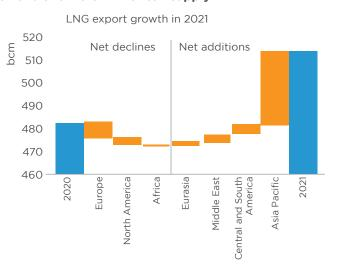
Spot or short-term LNG volumes amounted for 37.0% of worldwide LNG trade in 2021, the largest share on record. China remained the largest importer of spot and short-term LNG volumes, while the United States remained the largest exporter. The United States dominated global LNG export growth, accounting for all of the net increase in LNG supply in 2021. Australia, Qatar, the United States, and Russia remained the top four LNG exporters, accounting for more than two-thirds of worldwide LNG supply.

Global LNG trade increased by 6.0% in 2021, slightly less than the 7.0% average pace seen from 2015 to 2020, but significantly faster than the 1.0% increase seen in 2020. The Asia Pacific area increased LNG imports by 8.0% and accounted for more than 95.0% of global net growth in LNG trade. China was the world's largest LNG importer in 2021. LNG imports in Emerging Asia increased by 14.0% while Japan's imports were unchanged. India's LNG imports declined by 11.0% in 2021 which was the first annual decline since 2013.



Global LNG trade growth in 2021 was fueled by Asian demand and North American supply





Source: IEA, Gas Market Report, Q2-2022

Brent crude oil prices rose by almost 70.0% from their 2020 levels to reach an average of USD 70 per barrel in 2021. Considering that over 50.0% of traded LNG is indexed to oil and oil products, higher oil prices lifted LNG prices in contracts with oil-based formulae. In the United States, Henry Hub prices almost doubled in 2021 to an average of USD 3.9 / MBtu (Million British Thermal Unit) - its highest level since 2014. Moreover, this was worsened by Russia's decision to reduce gas delivery to Europe despite the availability of excess supply and transport capacity. Asian spot LNG prices increased fourfold to over USD 18/MBtu, their highest level. In Europe, LNG import prices increased more significantly than in other regions. In the United Kingdom, average LNG import prices more than quadrupled to over USD 10/MBtu, with monthly prices soaring to an all-time high of USD 27/MBtu in December 2021.

There is a strong drive to reduce the EU's exposure to Russian energy imports, as established in the European Commission's REPowerEU outline plan issued on March 8, 2022. This echoes the IEA's publication of a 10-Point Plan on March 3, outlining a suite of measures to reduce the volume of Russian gas imports into Europe by over a third within a year. The observed drop in Russian pipeline deliveries to Europe (and absence of spot traded volumes since the beginning of the heating season), combined with the European Union's objective of reducing its supply dependency on Russia, has led to a downward revision of Russian pipeline deliveries to Europe for 2022. This in turn necessitates higher LNG imports in order to balance consumption needs and ensure the filling of European underground storage sites, with a minimum 80% filling target by November 1, 2022 (and 90% from 2023) as part of a European Commission legislative proposal issued in late March. Higher LNG import needs in Europe are putting pressure on an

already tight global LNG market balance in 2022. The prospect of additional supply appears limited as incremental export capacity relies on a limited number of projects, while several exporters are still hampered by 2021's extended capacity outages.

SHALE GAS

Shale gas and associated natural gas from tight oil plays are the primary contributors to the long term growth of U.S. natural gas production through 2050. Natural gas and crude oil reserves in the United States fell steadily from the late 1970's to 1996. In 1997, producers adopted improvements in directional drilling and hydraulic fracturing techniques that successfully expanded proven reserves and production of natural gas from shale formations, reversing the decreasing trend for natural gas. When advancements in directional drilling and hydraulic fracturing were applied to tight oil-bearing strata in 2008, the downward trend in crude oil production was reversed. The shale gas and oil revolution in North America unleashed previously unreachable unconventional gas and oil sources. It helped the United States become the world's biggest oil and gas producer.

As per EIA Annual Energy Outlook 2022 (AEO 2022) Shale gas and associated natural gas from tight oil plays are the primary contributors to the long term growth of U.S. natural gas production through 2050. More than half of projected U.S. natural gas production growth is expected to come from associated natural gas produced from tight oil plays.

OIL AND GAS IN INDIA

The oil and gas sector is one of India's eight key industries, and it has a significant impact on decision-making in all other critical sectors of the economy. The Indian economy is directly affected by changes in crude oil prices and global demand-supply dynamics. As India's economic growth is linked to its energy demand, the demand for oil and gas is expected to increase, making the industry attractive for investment. As of 2021, India was the world's third-largest oil consumer. India's energy consumption has increased since 2000, with coal, oil, and solid biomass meeting 80.0% of its needs. India is the world's third-largest crude oil importer as it has limited crude oil reserves. During FY22, National Oil Companies (NOCs) operated fields contributed about 75.6% of total domestic crude oil production, while private businesses produced the remaining 24.4%.

Crude Oil

Total crude oil and condensate output decreased by 2.6% in FY22 to 29.7 MMT (million metric tons) compared to 30.5 MMT recorded in the same period in the previous year. India imported 212.2 MMT of crude oil in FY22, up from 196.5 MMT in FY21, an increase of 8.0% due to a decline in domestic output. From 221.8 MMT in FY21 to 241.7 MMT in FY22, overall crude oil processing grew by 9.0%. Crude oil imports from OPEC countries dropped to 71.5% of overall imports in the period April-March 2022, as compared to 71.9% in the period April-March 2021. Crude oil was imported mainly from Middle East (63.9%), Africa (13.6%), North America (13.3%), South America (4.6%) and Eurasia (3.4%) during the period April to March 2022.

Domestic Production, Imports and Processing of Crude Oil (Unit: MMT)

				Change	(y-o-y)
	FY20	FY21	FY22P	FY21	FY22P
Production	32.2	30.5	29.7	-5.3%	-2.6%
Imports	227.0	196.5	212.2	-13.4%	8.0%
Total Crude Processed	254.4	221.8	241.7	-12.8%	9.0%

Source: 1) PPAC - Snapshot of India's Oil & Gas data - March 2022

2) Production, Import and Export of Petroleum Products

Natural Gas

The overall gross natural gas production of 34,024 mmscm for FY22 was 18.7% greater than the previous year. Domestic output increased as a result of the start of two major deep-water projects, the first in December 2020 and the second in April 2021.

The total natural gas consumption of 65,307 mmscm in FY22 was 6.9% more than the previous year. For FY22, the approximate sector usage of natural gas was fertilizer (30.0%), power (15.0%), City Gas Distribution (CGD) (20.0%), refinery (9.0%), petrochemicals (5.0%), and others (21.0%). Natural gas is utilized as a feedstock in a variety of sectors, including fertilizers, polymers, and other commercially important organic chemicals, as well as a fuel for electricity production and heating in industrial and commercial units. Natural gas is also used in home residences for cooking and as a vehicle transportation fuel.

Cumulative LNG imports fell 5.9% in FY22 to 31,096 million metric standard cubic meters (mmscm). LNG imports fell sharply as high spot LNG prices and rising domestic supply dampened India's demand

for LNG imports. According to Fitch Ratings, higher domestic production and LNG spot prices are projected to weigh on imports through the first half of FY23. However, imports are expected to climb steadily in the medium term as consumption increases. As per a CRISIL report, demand for LNG will increase despite rising gas prices because the city gas and fertilizer industries are less sensitive to price increases. Although the government controls consumer prices, fertilizer manufacturers can pass on increasing gas costs to customers. However, the government provides subsidies to urea producers to compensate for any losses. Natural gas is being used as a feedstock in new fertilizer plants. India's demand for LNG is driven by city gas and fertilizers. Domestic supplies are allocated to municipal gas firms at a lower cost than imported LNG, which accounts for only a part of their volumes. According to CRISIL, domestic demand for natural gas is predicted to increase 12-14% in FY23 as infrastructure strengthens and domestic production expands (which is less expensive than imported LNG). High and volatile LNG prices, on the other hand, constitute a significant risk to this forecast.

Domestic Production, Imports and Consumption of Natural Gas (Unit: MMSCM)

				Change	(y-o-y)
	FY20	FY21	FY22P	FY21	FY22P
Production	31,184	28,673	34,024	-8.1%	18.7%
Imports	33,887	33,031	31,096	-2.5%	-5.9%
Total Crude Processed	64,144	60,815	65,037	-5.2%	6.9%

Source: PPAC - Snapshot of India's Oil & Gas data - March 2022



Infrastructure

India had 10,419 km of crude pipeline with a capacity of 147.9 million metric tons per year (mmtpa) as of April 1, 2022. In terms of length, Indian Oil Corporation Limited (IOCL) controls 50.8%, or 5,301 km, of India's crude pipeline network.

Major crude oil pipeline network as on 01.04.2022

	ONGC	OIL	Cairn	HMEL	IOCL	BPCL	HPCL	Others	Total
Length (km)	1,283	1,193	688	1,017	5,301	937			10,419
Capacity (MMTPA)	60.6	9.0	10.7	11.3	487.6	7.8			147.9

Source: PPAC - Snapshot of India's Oil & Gas data - March 2022

The gas pipeline system determines the structure and development of the gas market. Consequently, an interconnected National Gas Grid is being planned to provide adequate availability and equitable distribution of natural gas throughout the country. Natural gas pipelines with a total length of 19.398 km are now functioning in the country. Additional pipelines are being built to complete the National Gas Grid and make natural gas available throughout India. This will enable easy access to natural gas in all locations and may aid in establishing uniform economic and social improvement. The Petroleum and Natural Gas Regulatory Board (PNGRB) reduced the country's gas pipeline price system in November 2020 to make fuel more affordable for distant customers and to attract investment.

The overall authorized length of natural gas pipelines as of December 2021 is 33,816 km, of which 14,417 km is under construction. In recent years, the establishment of the National Infrastructure Pipeline and the Gati Shakti plan has necessitated investments from both the government and the private sector. The initiative will offer infrastructure development and logistics in India a much-needed boost. The National Infrastructure Pipeline covering 6,835 projects was expanded to over 9,000 projects covering 34 infrastructure sub-sectors. As per the Economic Survey report, the sectors: energy (24.0%), highways (19.0%), urban (16.0%), and railroads (13.0%) account for over 70.0% of India's estimated infrastructure capital spending between fiscal years 2020 and 2025.

Major natural gas pipeline network (Km) and Capacity (MMSCMD) as on 31.12.2021

GAIL	GSPL	PIL	IOCL	AGCL	RGPL	GGL	DFPCL	ONGC	GIGL	GITL	Others	Total
8,937	2,695	1,459	143	107	304	73	42	24				13,784
167.2	43.0	85.0	20.0	2.4	3.5	5.1	0.7	6.0				337.3
4,643			166						441	365		5,615
5,945	100		1,265						1,891	1,666	3,550	14,417
	3.0										149.0	-
19,525	2,795	1,459	1,574	107	304	73	42	24	2,332	2,031	3,550	33,815
	8,937 167.2 4,643 5,945	8,937 2,695 167.2 43.0 4,643 5,945 100 3.0	8,937 2,695 1,459 167.2 43.0 85.0 4,643 5,945 100 3.0	8,937 2,695 1,459 143 167.2 43.0 85.0 20.0 4,643 166 5,945 100 1,265 3.0	8,937 2,695 1,459 143 107 167.2 43.0 85.0 20.0 2.4 4,643 166 5,945 100 1,265 3.0	8,937 2,695 1,459 143 107 304 167.2 43.0 85.0 20.0 2.4 3.5 4,643 166 5,945 100 1,265 3.0	8,937 2,695 1,459 143 107 304 73 167.2 43.0 85.0 20.0 2.4 3.5 5.1 4,643 166 5,945 100 1,265	8,937 2,695 1,459 143 107 304 73 42 167.2 43.0 85.0 20.0 2.4 3.5 5.1 0.7 4,643 166 5,945 100 1,265	8,937 2,695 1,459 143 107 304 73 42 24 167.2 43.0 85.0 20.0 2.4 3.5 5.1 0.7 6.0 4,643 166 5,945 100 1,265	8,937 2,695 1,459 143 107 304 73 42 24 167.2 43.0 85.0 20.0 2.4 3.5 5.1 0.7 6.0 4,643 166 441 5,945 100 1,265 1,891 3.0	8,937 2,695 1,459 143 107 304 73 42 24 167.2 43.0 85.0 20.0 2.4 3.5 5.1 0.7 6.0 4,643 166 441 365 5,945 100 1,265 1,891 1,666 3.0	8,937 2,695 1,459 143 107 304 73 42 24 167.2 43.0 85.0 20.0 2.4 3.5 5.1 0.7 6.0 4,643 166 441 365 5,945 100 1,265 1,891 1,666 3,550 3.0 149.0

Source: PPAC - Snapshot of India's Oil & Gas data - March 2022

Petroleum & Natural Gas Regulatory Board (PNGRB) up to the 10th CGD bidding round had authorized 228 Geographical Areas (GAs), comprising 407 districts in 27 States/UTs covering 53% of the geographical area and 70% of the population, for the development of CGD networks. PNGRB had launched the 11th CGD Bidding Round in September 2021 and received 439 bids from 26 entities against 61 GAs. The Government plans to raise the share of natural gas in the country's energy basket to 15% from the current 6.3% by 2030 and city gas expansion is part of the roadmap.

GLOBAL OIL & GAS MARKET

Americas

Natural gas consumption in the U.S. is expected to average 84.1 Bcf/d in 2022, a 1.0% increase from 2021. The rise in natural gas consumption in the U.S. is due to colder anticipated temperatures in 2022 compared to 2021, resulting in increased demand in the residential and commercial sectors. Furthermore, the industrial sector will demand more natural gas in 2022 in response to increased economic activity. Natural gas consumption in the U.S. is expected to average to 84.7 Bcf/d in 2023.

U.S. crude oil production reached record highs and production of natural gas and petroleum and other liquids is rising amid growing demand for exports and industrial uses. As per Short term EIA – energy outlook April 2022 report, Crude oil output in the U.S. is expected to average 12.0 mb/d in 2022, up by 0.8 mb/d from 2021. EIA expects another 0.9 mb/d increase in 2023, to about 13.0 mb/d, breaking the previous annual average record of 12.3 mb/d set in 2019.

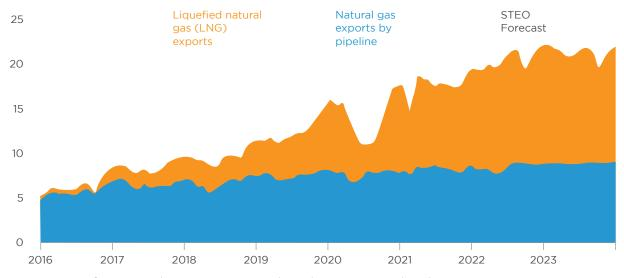
In the United States, 14 petroleum liquids pipeline projects were completed in 2021. Of the fourteen completed projects: There were six new pipeline projects, five of the projects were system expansions, two projects reversed the direction of the pipeline's

commodity flow and one project involved a change in the product transported by the pipeline as per the EIA report. This total includes seven crude oil pipeline construction projects and seven hydrocarbon gas liquid pipeline construction projects.

The United States presently ranks second in the world in terms of natural gas exports, after only Russia.

Since December 2021, U.S. LNG exports have been at an all-time high, with another record broken in March 2022. LNG exports averaged 11.9 Bcf/d in March 2022, up 0.5 Bcf/d from the previous peak in January (11.4 Bcf/d) and 0.7 Bcf/d higher than February shipments. The incremental rise in exports compared to previous months was due to the start-up of LNG production at Calcasieu Pass LNG, a new U.S. LNG export facility. The first LNG shipment from Calcasieu Pass was exported on March 1. Calcasieu Pass exported five LNG cargoes totaling 0.6 Bcf/d in March 2022. By the third quarter of this year, Calcasieu Pass should have reached its full LNG production capability of 1.3 Bcf/d baseload (1.6 Bcf/d peak). It is anticipated that strong levels of U.S. LNG exports will continue in 2022, with a year-toyear average of 12.2 Bcf/d, a 25.0% increase over 2021. EIA report anticipated that natural gas pipeline exports to Mexico and Canada will increase modestly, by 0.3 Bcf/d in 2022 and 0.4 Bcf/d in 2023, owing to increased exports to Mexico.





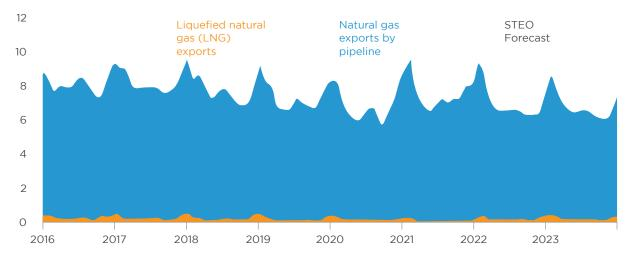
Source: U.S. Energy Information Administration - EIA - Independent Statistics and Analysis

The pipeline flows to Mexico increased by 9.0%. More natural gas was able to flow to the Mérida markets in the Yucatán Peninsula and to power plants in the Mexico City and Guadalahara regions in central and west-central Mexico as a result of increased flows via the Sur de Texas-Tuxpan Pipeline and the Trans-Pecos Pipeline (part of the Wahalajara system).

Because natural gas output from the Appalachia region will likely continue to displace imports from Canada in the Midwestern states, the report projects U.S. natural gas imports to decline by 0.5 Bcf/d in 2022 and 0.2 Bcf/d in 2023. In the next two years, it has been predicted that LNG imports, especially into New England during the winter months, to stay fairly unchanged.



Monthly U.S. natural gas imports (January 2016 - December 2023) (in BCF/D)



Source: U.S. Energy Information Administration - EIA - Independent Statistics and Analysis

On March 8, 2022, the U.S. (United States of America) government announced a restriction on Russian petroleum imports, adding to the temporary price rises associated with trade displacement. Weather-related outages at Kazakhstan's Caspian Pipeline Consortium (CPC) terminal along Russia's Black Sea Coast, as well as a fire connected to a Houthi missile attack at a Saudi Aramco oil storage and distribution complex in Jeddah, added to the volatility and risk of supply disruptions. On March 31, the White House announced the release of 1 mb/d from the U.S. Strategic Petroleum Reserve (SPR) for a six-month term to increase supply and relieve pricing pressure. These strategic reserve releases have contributed to lower oil prices by countering market perceptions of the risk of supply disruption.

Concerns over security of supply following Russia's invasion of Ukraine have prompted an uptick in interest in US LNG among European buyers. Expectations are building that the European gas crisis will accelerate the next supercycle of US LNG export projects. LNG companies have highlighted a flood of commercial deals for US LNG in recent months as supporting the buildout of new production capacity, especially as demand in Europe surges following Russia's invasion of Ukraine. Natural gas pipeline developers described new infrastructure growth opportunities, while upstream gas producers touted their exposure to the international LNG market.

Rig Count is an indicator to oil production in the US oil and gas production industry. In May 2022, the rig count rose for a record 22nd month in a row in the U.S. Since Russia invaded Ukraine on February 24, the U.S. government has urged drillers to produce more oil and gas to reduce domestic prices and help allies break their dependence on Russian energy.

According to data published by Baker Hughes, the oil and gas rig count in the US, was at 727 in the week to

June 3, 2022, up 271, or 59%, over this time last year. U.S. oil rigs were at 574 this week, while gas rigs held at their highest since September 2019 at 151.

Middle East

As per the IEA Gas Market Q2-2022 report, natural gas production in the Middle East increased by 3.0% (or 20 bcm) year over year in 2021. Domestic gas demand climbed by 2.5% y-o-y as a result of the recovery in economic activity, which was aided by greater electricity demand and decreased hydropower output. In comparison to 2020, extra-regional pipeline exports and LNG supply to the worldwide market increased by 6.0% in 2021. According to World Pipelines report, the Middle East is likely to witness 598 projects to commence operations during the period 2022-26. Out of them, upstream projects would be 79, midstream would be 140, refinery at 89 and petrochemicals would be the largest with 290 projects respectively.

The Middle East Oil & Gas landscape has changed dramatically in recent years, resulting in investment in LNG and technological offshore projects. Rystad Energy predicts offshore exploration spending to five-fold by 2025. The rise in offshore exploration and production projects is likely to generate significant opportunities for market players in the years to come, as these projects are paving the way for the pipeline sector to grow more. Saudi Arabia is projected to lead the Middle East oil and gas pipe market.

Natural gas production in Iran climbed by more than 5.0% year-on-year in 2021, given the rising domestic consumption and the restart of extra-regional pipeline exports. Domestic consumption in the country increased by 3.0% in 2021, with the electricity industry playing an important contribution. Droughts afflicted the country, reducing hydropower generation and, as a result, increasing gas consumption in the



power industry by more than 10% year over year. Iran's extra-regional pipeline deliveries to Turkey increased by 77% (or 4 bcm) to 9.4 bcm, the biggest level on record.

Qatar's natural gas production stood steady in 2021. Domestic demand was substantially driven by an increase in power generation (up 5.0% y-o-y), the majority of which is gas-based. Pipeline shipments to Oman and the United Arab Emirates via the Dolphin pipeline remained broadly flat. LNG shipments increased by less than 1.0% compared to 2021, but with a significant shift in destination; whereas supplies to Europe declined by 24%, supplies to the Asia Pacific area increased by more than 6.0%. Qatar and Germany are negotiating a long-term energy relationship as Europe's biggest economy wants to become less dependent on Russian energy suppliers. Germany recently announced intentions to develop two LNG terminals to receive direct LNG from Qatar.

Saudi Arabia boosted domestic use and production of gas by roughly 5.0% in 2021, despite the absence of cross-border gas commerce. The majority of the increase in consumption occurred in the power sector, where a nearly 7.0% increase in electricity demand boosted gas-fired output in particular (although oil burning in power plants climbed just moderately, by less than 1.0%). Incremental supplies came from the 26 bcm Fadhili gas processing facility (which finished its last phase in mid-2020 and began full-scale operation in 2021), as well as increased related gas output as the OPEC+ oil production curbs were gradually relaxed in the second half of 2021. Saudi Arabia has the fifth-largest shale gas reservoir. The country could duplicate North America's unconventional reserves expansion. Unconventional reserves will stimulate demand for pipelines in collection and treatment facilities. With gas production reaching 119 bcm in 2020, demand for pipelines is expanding.

Israel's gas demand grew by 8.0% in 2021, primarily to increased gas use for power generation. Due to the continuous ramp-up of the massive Leviathan gas field, gas output increased by over 30.0%. LNG imports fell to 0.2 billion cubic meters in 2021 (from 0.8 billion cubic meters in 2020), but pipeline gas exports surged by more than 70.0%, with significant increases in deliveries to Jordan and Egypt. Due to the situation in Ukraine, Europe wants to reduce sourcing 40% of its natural gas from Russia. Gas from Israel, the US, and Qatar would help Europe diversify. A floating LNG facility would allow Israel to ship gas to Europe. Other possibilities include the projected Eastmed pipeline, a complex project that would connect the gas resources to mainland Europe, or a shorter pipeline to Turkey.

In 2021, gas consumption in the UAE dropped by 4.0%. This was driven by the electricity sector, where the continued ramp up of renewable, nuclear and coal-fired generating resulted in a 10.0% decline in gas demand. Production was projected to be reduced by 3.0%. Imports via the Dolphin pipeline from Qatar remained constant, but net LNG exports climbed by 12.0% in 2021.

The demand for OPEC crude is predicted to reach 30.8 mb/d by 2026, 5.3 mb/d more than the cartel produced at the start of 2021. As demand recovers and upstream investments lag in other parts of the world, Saudi Arabia, Iraq, the UAE, and Kuwait may need to speed up output to ensure the world is sufficiently supplied. If Iran continues under sanctions, the Gulf heavyweights may have to produce at full capacity by the end of the year to keep up with demand.

Due to mandated lockdown limitations, pipeline projects were delayed during the COVID-19 outbreak in Q1 of 2020. It also resulted in a drop in gas demand



as a result of lower power consumption, while travel limitations had a negative impact on oil consumption. Factors such as expanding gas infrastructure development, growing investments, and increasing desalination plant capacity are expected to boost the market. The increase in offshore exploration and production projects is likely to generate an excellent opportunity for market players in the coming years, as these projects pave the way for the line pipe sector to expand further.

In the Middle East, more than 50 trunk/transmission pipeline projects are expected to start operations during the 2021 to 2025 outlook period. The gas pipeline segment constitutes over 50% of all pipeline projects that are expected to start operations from 2021 to 2025, followed by the oil pipeline and product pipeline. More than 40% of the upcoming pipeline projects are likely to be in the construction stage and are expected to start operations from 2021 to 2025. Among countries, Iran leads with the highest planned and announced pipeline length from 2021 to 2025. Israel stands second, followed by Saudi Arabia, Iraq, and Oman. In the Middle East, 10 countries are expected to collectively spend more than USD 35 billion on the development of new-build pipeline projects that are expected to start operations from 2021 to 2025. Israel is expected to lead among the countries in terms of project cost.

Source: IEA, Gas Market Report, Q2 - 2022 | Global Data PLC, Pipeline & Gas Journal, World Pipelines Report

Africa Region

As per the IEA gas market Q2-2022 report, driven by both local and export markets, Africa's gas production climbed by about 10% year over year in 2021. Natural gas consumption in the region grew by 5% year-on-year in 2021, driven mostly by expansion in Egypt and Nigeria, while demand in Algeria remains relatively steady. North African pipeline shipments to Europe surged by 60%, while LNG exports increased by 5%.

Egypt's natural gas consumption increased by about 6.0%, owing to increased power generation needs. The electricity sector, which accounts for nearly 60.0% of the country's gas demand, experienced record demand over the summer months and increased output by 9.0% in 2021. Domestic gas output increased as well, reaching a new high of about 7 Bcf/d (or more than 70 bcm for the year) mainly to increased offshore production at the massive Zohr field and the commissioning of the Raven field. Egypt's LNG shipments grew fourfold to 9 billion cubic meters in 2021, with a surge in the last months of the year due to high international spot prices.

Algeria's natural gas exports surged by about 45.0% year-on-year in 2021, following two years of being at their lowest levels since the mid-1990s. Despite a fall in capacity following the closing of the Maghreb-

Europe pipeline at the end of October, the uptick was driven by a jump in pipeline exports to Spain and Italy. Tunisia's gas consumption is said to have climbed by 5.0%, while Morocco's demand from the power industry, the country's main driver of gas demand, is said to have increased by 3%. Despite the high pricing environment, Libyan pipeline exports fell 28.0% year-on-year in 2021.

African nations that have historically been gas suppliers to Europe are well placed to scale up their exports. Africa's advantage is that it has existing pipelines connected with the wider European gas grid. Current pipeline exports from Africa to Europe run through Algeria into Spain and from Libya into Italy. Talks of long-distance pipelines connecting gas fields in Southern Nigeria to Algeria via the onshore Trans Saharan Gas Pipeline (TSGP) and the offshore Nigeria Morocco Gas Pipeline (NMGP) have picked up in recent months. While the TSGP aims to utilize existing pipelines from Algeria to tap into European markets, NMGP aims to extend the existing West Africa Gas Pipeline all the way to Europe via West African coastal nations and Morocco. Further afield, African LNG exports have predominantly come from Nigeria and Algeria, with smaller volumes from Egypt, Angola and a fraction from Equatorial Guinea. In addition, large-scale discoveries offshore in Mozambique, Tanzania, Senegal, Mauritania and South Africa have the potential to yield additional natural gas exports once developed.

Source: IEA, Gas Market Report, Q2-2022 | News Articles

Australia

Australia is the world's largest exporter of liquefied natural gas, with a vast pipeline network that runs the length and breadth of the country. In comparison to the oil pipelines, its gas pipeline capacity dominates the terrain. The pipeline and gas industry in Australia will have several prospects in 2022. With numerous significant pipeline projects in Western Australia, a variety of projects in the eastern states, and a strong focus on hydrogen everywhere, the industry is more active than ever.

In November 2021, the government outlined a plan to spur investment in new gas pipelines to beef up gas supply. In its National Gas Infrastructure Plan, the government said its modeling showed that at least one new gas basin will need to be unlocked by 2030 to meet domestic demand and export demand for gas from Australia's east coast. Gas would be needed from Santos Ltd's proposed Narrabri project in New South Wales from 2026, from the undeveloped Beetaloo shale basin in the Northern Territory from 2025 and from one or two basins in Queensland from 2028. Those developments will require five new pipelines and expansions of existing pipelines.

The government has been promoting the gas industry to drive a recovery from the pandemic-induced

economic slump, viewing cheap gas as essential for food production, manufacturing and steady power supplies.

Source: Pipeline & Gas Journal

Hydrogen Pipelines

Climate change is the biggest challenge of the 21st century. If the world is to succeed in limiting global warming, all solutions must be leveraged and accelerated. Electricity and gas will continue to fulfill complementary roles in the future integrated energy system. Electrification of all industrial and residential energy demand is not feasible, and certain industries cannot be readily electrified. In terms of low-carbon energy supply, hydrogen is a logical means to address these issues, as it is easy to transport and store using a significant proportion of repurposed infrastructure. In the medium-term, it appears inevitable that blue hydrogen - whereby hydrogen is extracted from natural gas, and the carbon dioxide is stored to prevent emissions will play a large role. Longer-term, green hydrogen predominantly generated via electrolysis using renewable energy sources is an effective solution for the storage and transportation of intermittent and excess power, providing flexibility and resilience in energy supply.

Regardless of the color of hydrogen, pipelines will be required to transport it. This has been recognized globally with initiatives such as the European Hydrogen Backbone, a growing group of now 29 European gas infrastructure companies targeting a hydrogen transmission network of 39,700 kms by 2040, with further growth expected after 2040.

Source: Global Hydrogen Review

Carbon Capture

Carbon capture, utilisation and storage (CCUS) refers to a suite of technologies that can play an important and diverse role in meeting global energy and climate goals. CCUS involves the capture of CO2 from large point sources, including power generation or industrial facilities that use either fossil fuels or biomass for fuel. The CO2 can also be captured directly from the atmosphere. If not being used on-site, the captured CO2 is compressed and transported by pipeline, ship, rail or truck to be used in a range of applications, or injected into deep geological formations (including depleted oil and gas reservoirs or saline formations) which trap the CO2 for permanent storage.

Pipelines are the cheapest way of transporting CO2 in large quantities onshore and, depending on the distance and volumes, offshore. Transport by pipeline has been practised for many years and is already deployed at large scale. There is an extensive onshore CO2 pipeline network in North America, with a combined length of more than 8,000 km.

Source: IEA Technology Report 2021

WATER SECTOR

Global Water Sector

As per the UN-World Water Development Report 2021, water and sanitation infrastructure investment will need to be around USD 0.9-1.5 trillion per year by 2030, accounting for roughly 20.0% of total infrastructure investment requirements. Around 70% of total infrastructure investment will be made in the global South, with a major portion of it concentrated in fast rising urban areas. Renovation and improvement will necessitate huge investments in industrialized countries. The number of huge water infrastructure projects in global locations with natural resources is likely to rise.

Agriculture presently accounts for 69.0% of worldwide water withdrawals, which include water needed for livestock and aquaculture as well as irrigation. In certain undeveloped countries, this percentage can exceed 95%. Industry (including energy and electricity generating) accounts for 19.0% of worldwide water withdrawals, with municipalities accounting for the remaining 12.0% of the worldwide water withdrawals.

According to the G20 Global Infrastructure Outlook, water infrastructure will cost a total of USD 6.4 trillion to meet rising water demand. Significant expenditures in water pipes will also be made as a result of this. Hydraulic infrastructure, which serves to store or move water, supports the value of water to society. However, the value of the infrastructure extends beyond the cost of the system and includes the different benefits it delivers. Renovation and upgrading will necessitate huge investments in developed countries.

Source: UN World Water Development Report 2021

Water Sector in India

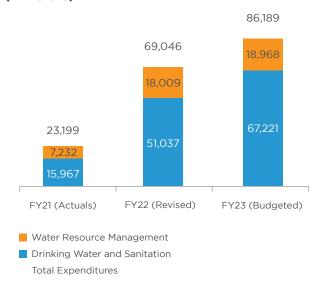
According to the UN-Water Index, India continues to trail behind other countries in terms of safe water access, with over 120 million Indian homes still lacking access. With India's population expected to reach 1.6 billion by 2050, and the pandemic adding to already-strained water resources, the situation is likely to worsen. As a result of population growth, fast urbanization, and changing lifestyles, water consumption is increasing at an exponential rate. By 2030, India's water demand is predicted to exceed available supply, resulting in severe water scarcity for hundreds of millions of people.

The Ministry of Jal Shakti has been allocated a budget of ₹ 86,189 crore for FY23. The additional funding will go toward drinking water, which aligns with the government's objective of delivering functional tap water connections to all families by 2024. The Drinking Water and Sanitation Department received ₹ 67,221 crore from the Union Budget, while the Water Resources, River Development, and Ganga Rejuvenation Department received ₹ 18,968 crore.





Budgetary allocation to the Jal Shakti Ministry (In ₹ Crore)



Source: FY 2022-23 Union Budget

Irrigation

The Union Finance Minister Nirmala Sitharaman. announced a budget of ₹ 45,000 crore for the interlinking of river Ken and Betwa in the FY 2022-23 Union Budget. The project was approved under the National Perspective Plan for interlinking of rivers. The Ken-Betwa interlinking hopes to transfer water from the Ken river to the Betwa river. The project is likely to boost irrigation in the region largely prone to water-crisis. The total cost of the project has been assessed at ₹ 44,605 crore and is to be taken up to provide irrigation to 9.05 lakh hectares, 65 lakh people drinking water, hydro and solar power. To provide greater access to irrigation and drinking water draft project reports of five river links, namely Damanganga-Pinjal, Par-Tapi-Narmada, Godavari-Krishna, Krishna-Pennar and Pennar-Cauvery have been finalized. Once a consensus is reached among the beneficiary states, the Centre will provide support for implementation.

Annual phasing of investments of Irrigation NIP (in ₹ Billion)



Source: Report of the Task Force National Infrastructure Pipeline-Volume 3

The Final Report on National Infrastructure Pipeline for FY 2020-25 unveiled the annual phasing of investments for irrigation in India. States would implement 78.0% of the NIP (National Infrastructure Pipeline), while the Centre would implement 22.0% of the irrigation NIP plan. By 2025, irrigated land would cover 61.0% of total land area, or 85 million hectares. Farmers' incomes and consumption will rise as their reliance on rains decreases. Furthermore, the significance of effective irrigation methods is stressed. Water usage would be reduced if traditional tank and canal irrigation were replaced with more effective alternatives such as micro-irrigation. Furthermore, under the NIP Plan 2025, drip and sprinkler irrigation, intelligent water usage, and water quantity-based fees would be employed as a pricing mechanism to sustain the overall water ecosystem.

Water Segment in Saudi Arabia

Saudi Arabian recent reforms have resulted in a large decrease in agricultural water consumption, the development of more energy-efficient reverse osmosis (RO), solar-powered water systems, and the elimination of long-standing water subsidies that kept the consumer cost of water between 5.0% and 10.0% of the real production cost. In 2018, the Kingdom unveiled a new National Water Strategy to address these issues in greater depth and ensure cost-effective and long-term solutions to the Kingdom's water needs over the next decade.

Despite the fact that the Saudi government has assured that more than 97.0% of its population has reliable access to clean water, the challenge of growing demand and declining supply has remained a top priority of the Kingdom's development objectives. As per the Refinitiv (Zawya report), the Kingdom

has announced more than 60 water projects worth USD 9.33 billion that will cement the Kingdom's position as the world's largest water desalination market. In 2021, the country approved eight IWPPs (Independent Water and Power Plant), fourteen Independent Strategic Water Reservoir (ISWR) projects, and seven Small Sewerage Treatment Plant (SSTP) project clusters; more than USD 5.5 billion in water projects are presently under construction. Saudi Arabia has adopted Public-Private-Partnerships as a procurement approach, with Public-Private-Partnerships accounting for 70.0% of its water processing infrastructure projects. ACWA Power's Rabigh 3 Independent Water Plant (IWP) in Saudi Arabia, which can produce 600,000 m3/day of desalinated water has become the world's largest reverse osmosis (RO) desalination plant.

Saudi Arabia is planning to partner with the private sector to deliver 3,500 kilometers of new water transmission lines that will distribute more than 4 million cubic meters a day of desalinated water, requiring a total investment of USD 16 billion.

The projects are the first water transmission PPP projects in the Middle East, and will be the first water transmission schemes globally to be tendered as separate concession contracts without being bundled along with a water supply project such as a reservoir or production plant.

Source: U.S.-Saudi Business Council, 2021

STEEL PRICES TREND AND OUTLOOK

Steel plays a pivotal role in manufacturing of pipelines, and is one of the key materials. Any impact of the steel prices would impact pipeline project costs and profitability. When the world was recovering from





the 3 consecutive waves of COVID, it was hit by the Russia-Ukraine war. The war impacted the steel sector like many other sectors. Pig iron is one of the key raw materials for steel production. Russia and Ukraine are among the top 10 pig iron producers in the world. With the war in place, these exports were impacted, and the pig iron prices have seen a sharp rise. This is expected to increase the average steel prices of 2022 over 2021. Prior to the Russia-Ukraine war, the average hot-rolled coil (HRC) steel prices were expected to reduce to USD 750 per ton in 2022 by Fitch Ratings.

Further, China has also consciously cut its steel output owing to its focus on decarbonizing the economy. China, being the largest steel producer in the world, opted for a production cut which impacted world output of steel, thereby, increasing steel prices. The crude steel output of China in 2021 stood at 1.033 billion tons compared to 1.053 billion tons in the previous year, registering a y-o-y decline of 2%. The China factor has been impacting the economy for the past few years now, which coupled with the Ukraine-Russia war and continuously rising fuel prices, has driven steel prices higher. The March 2022, HRC contract traded on CME at USD 994 per ton.

In the domestic market, steel prices were trading at an all-time high, with HRC ranging between ₹ 76,000 and ₹ 77,000 per ton, and cold-rolled coil (CRC) ranging between ₹ 85,000 and ₹ 86,000 per ton in March 2022. Further, rebar prices ranged between ₹ 72,000 and ₹ 73,000 per ton for the same period.

However, in the month of May 2022, Steel prices witnessed a correction globally and in India, amidst fears of a global recession and a continued imposition of lockdown in China in view of rising COVID cases there.

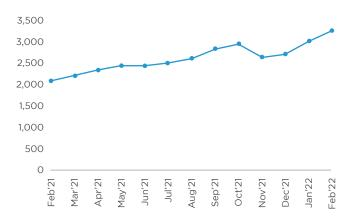
Source: WSA, Steel Mint

NON-FERROUS METALS

In FY22, the world was headed for a recovery spearheaded by large and developing economies growing exponentially post the COVID-19 pandemic, marked by pent-up demand from the infrastructure sector. On the other hand, the Ukraine-Russia war, mine disruptions, logistical constraints due to 2nd and 3rd waves, and slow scaling of smelter operations gave rise to a supply crunch. This demand-supply mismatch coupled with the decarbonization focus of China impacted the price of non-ferrous metals at a global level.

The global base metal prices have been on the rise in 2021 owing to low inventories, demand-supply gap, and the impact of the second and third wave of the pandemic. The average price for February 2022 of aluminum stood at USD 3,261 per ton compared to USD 2,080 per ton in February 2021, registering a y-o-y growth of 56.8%. The average LME price of aluminum during FY21 stood at USD 1,802 per ton.

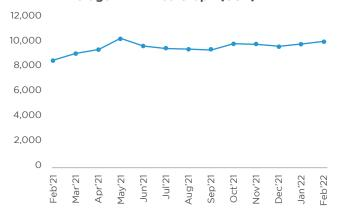
Average LME Price Graph (USD)



Source: LME

The average LME prices of copper during February 2022 stood at USD 9,941.35 per ton compared to USD 8,460.25 per ton in February 2021, registering a y-o-y growth of 17.5%. The average LME price during FY21 stood at USD 6,878.71 per ton.

Average LME Price Graph (USD)



Source: LME

Further, the average LME price of zinc for February 2022 was at USD 3,644 per ton compared to USD 2,743 per ton in February 2021, registering a y-o-y growth of 32.9%. The average LME price of zinc for 2020-21 was USD 2,422 per ton. The average LME price of lead for February 2022 was USD 2,300 per tonne compared to USD 2,086 per ton in February 2021, clocking a y-o-y growth of 10.3%. The average LME price of lead during FY21 stood at USD 1,868 per ton.

Source: Ministry of Mines, LME

DOMESTIC STEEL INDUSTRY

During the first 10 months of FY22 (April-January), the production of finished steel increased by 21% to 93 MT compared to the same period previous year (April-January 2021). The growth in production is backed by a healthy 15% increase in

consumption and around 26.1% rise in exports during April-January 2022. The production rebounded as domestic demand gathered pace with investment in infrastructure, focus on vaccination and policy support by the government. As per the National Steel Policy 2017, the Government is targeting crude steel production of 300 MT by 2030-31 from current levels of around 110 MT in 2020-21.

The steel consumption surpassed the pre COVID-19 level of 86 MT during April-January 2020 and stood at 87 MT during April-January 2022. This is on account of an estimated increase in demand from sectors like construction, automobiles etc.

The exports of finished steel from India was at a high of 11.1 MT for the period April-January 2022, an increase of 26.1%. The exports during the period have already crossed the finished steel exports of 10.8 MT made by India during FY21 and India continues to remain net exporter of steel for third year in a row. During the period April-November 2021, surge in exports to Italy with 1.1 MT (112%), Belgium with 1 MT (231%), as compared to same period in previous year contributed towards overall growth in shipments. The overall exports of finished steel were at all-time high at 10.9 MT during the period April-November 2021.

India's finished steel imports was 3.9 MT during the period April-January 2022, an increase of 3%. The overall imports had declined by a sharp 36.7% during April-January 2021. During April-November 2019, Korea was one of the major countries that contributed to imports of around 2 MT. This declined to 1.4 MT resulting in decrease in imports during the period April-November 2021. The government in May 2020 has issued "Steel and Steel Products (Quality Control) Order, 2020 to resist any manufacturing or import of non-standardized steel. The order states that products mentioned under the order should have standard mark under license from Bureau of Indian Standards. Though steel prices have been rising, steel companies are feeling the pinch of historically high raw material prices, especially on carbon materials. Prime coking coal which used to historically prevail around USD 150 (FOB Australia), went down to below USD 100 in beginning of CY 2021 and went up over six-fold to around USD 670 in March 22 before slightly tempering to current levels of around USD 450. The initial disruption had been caused due to a China-Australia trade dispute, but eventually the prices have sustained at historically high levels. Coke prices have also been volatile and prices in India increasing from around USD 350 to around USD 730 by end of FY22, and subsequently easing to USD 600

in end May 2022. The global power shortage along with the Russia Ukraine war have also pushed up thermal coal prices. For example, Indonesian 4200 GAR coal prices have gone up from USD 60 (CIF Kandla) to USD 150 currently.

Domestic Iron Ore prices have seen volatility in Q1 of FY22 with an increase of around 40% in first 3 months subsequently softening back to the original level. The recent announcement of export duty is expected to put pressure on Iron ore prices as well as prices of Pig Iron and Finished steel.

The government has levied an export duty of 15% on almost all the major steel products to drive volumes to the domestic market and to make steel prices affordable for domestic consumers like Autos, MSMEs, infrastructure etc. Procurement of steel had become challenging and this measure would boost availability in the domestic market.

The disruption in global steel supply is expected to benefit the Indian steel industry. Russia being the major exporter of steel to European Union (EU), the restrictions on the export from Russia to EU will create opportunity for India. In addition, the demand for Indian steel industry will be supported by increased government spending on infrastructure and a gradual economic recovery. The Union Budget 2022-23 has seen an increase of 36% Y-o-Y in allocation of capex at ₹ 7.5 lakh crore. The budget has infrastructure push towards seven engines (roads, railways, airports, ports, mass transport, waterways and logistic infra). The allocation for various schemes like Pradhan Mantri Awas Yojana (PMAY) scheme, Jal Jeevan Mission will have a positive impact on specialty steel and long steel players.

Source: CARE Ratings

TMT BARS

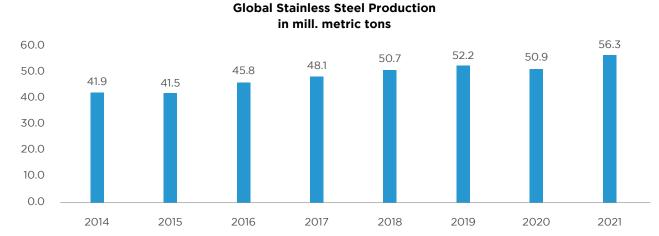
The overall Indian TMT bar market grew at 8% CAGR from ~ 35-36 million mt in FY18 to 42 million MT in FY20. However, in FY21, market witnessed a decline in TMT bar demand because of COVID-19 to reach 2018 levels but is now starting to show a recovery.

Rapid urbanization and industrialization have led to continued government spending on construction sector which have driven regional demand for TMT bars. Key scheme initiatives such as Smart Cities Mission, Atal Mission for Rejuvenation and Urban Transformation (AMRUT), Housing for All by 2022, Indira Awaas Yojana (IAY), etc. by Gol contributed to increased TMT bar consumption.



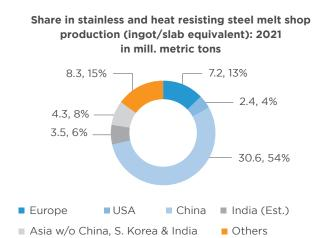
STAINLESS STEEL

Global Stainless Steel melt shop production grew by 10.6% to 56.3 million metric tons in 2021 compared to 50.9 million metric tons in 2020.



Source: International Stainless-Steel Forum

China is estimated to have the largest share of production of 54%. With 3.5 Mn Tons Stainless Steel output, India's share in world Stainless Steel output is estimated to be at 6.2% in 2021.



Source: International Stainless-Steel Forum

It is estimated that manufacturing of durables and household utensils in India is the largest end use of stainless steel with a 44% share. Apart from this, the usage of stainless steel is 30% in capital goods, 13% in automobiles, railways and transport (ART), 12% in construction and infrastructure and 1% in others.

Stainless steel pipes and tubes are important products in the stainless steel industry. They are mainly used in oil and gas, petrochemical, refineries, thermal power and nuclear power, aerospace and defence and in instrumentation across a wide range of industries. Therefore, demand for steel pipes & tubes is linked to the prospects of the end-user industries.

India is one of the largest consumers of stainless steel in the world. However, its per capita stainless steel consumption is much lower at around 2.5 kg compared to the world average of 6 kg per capita. The per capita consumption of stainless steel in India will reach 8-9 kg by 2040 and 11-12 kg by 2047 as per the "Stainless Steel Vision Document 2047" released by the Ministry of Steel.

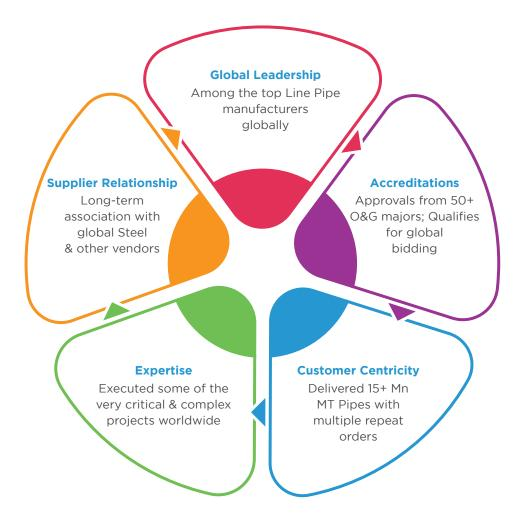
Manufacturing Presence:

The Company's multi-product capacity is spread across the key markets of India, US and Saudi Arabia

Capacity (in KMT)				India			USA	Saudi Arabia	
_	Anjar	Dahej	Mandya	Bhopal	Jhagadia	Total	Little Rock	Dammam	Total
LSAW	350	350	-	-		700	-	-	700
HSAW	250	50	150	305		755	350	375	1,480
ERW/HFIW	200	-	-	-		200	175	-	375
Line Pipes	800	400	150	305		1,655	525	375	2,555
TMT Bars	350								350
Pig Iron / DI Pipes	400								400
SS Bars					150				150
SS Pipes					18				18

Note: Upcoming capacities for TMT Bars, Pig Iron & DI Pipes

Business Moat (Line Pipes):



FY22 Highlights

Order Book (Line Pipes)

The Company has an order book of 925 KMT (₹ 122.5 billion) as on May 27, 2022. It recently won its Single Largest Order ever, valued at ₹ 50+ billion for supply of pipes in the US.

Line Pipe Sales

FY22 has been a success as the Company has achieved 796 KMT of Pipe Sales through its plants in USA, Saudi Arabia and India despite the impact of COVID-19, a challenging macroeconomic environment and flaring steel prices.

ESG

During the year, WCL has taken several interventions aligned with global ESG standards. WCL was ranked 13th among the 41 companies included in its industry group (68th percentile) in S&P Global's DJSI Corporate Sustainability Assessment (CSA).

Dividend

For FY22, based on the Company's growth plans and cash position, the Board of Directors have recommended a dividend of ₹ 5.00 per equity share.



ENTERPRISE RISK MANAGEMENT

Sr. No.	Risk Description	Risk Direction	Risk Response/Mitigation
1	Oil prices drop and slow recovery Cyclical nature of business		 Conducting rigorous stress tests and considering hypothetical scenarios to assess the firm's ability to weather an economic downturn can then help improve efficiency and productivity Undertake operational savings initiatives with a strong ROI Strong customer engagement - Prioritize initiatives that enable
		\bigcirc	high value customers to be identified and retained
			Focus on water & structural business to derisk operations
			Tap on the future CAPEX prospects of oil & gas giants
			Reduced dependency of the overall business on the O&G sector through Business Diversification
2	Commodity Price Risk Cost of Components -	\bigcirc	To mitigate the commodity price risk, the following actions are initiated:
	increase / decrease	(In the recent past, commodity prices	Develop a dedicated strategy for components that are subject to volatility
		globally have begun to cool off from	Use financial and operational hedging
		their historical high	Monitor pricing trends
		levels witnessed last year)	Manage inventory to soften impact of price changes e.g. stockpiling
			Manage multi currency business through proper hedging
			 Continuous engagement with Steel and Coating materials suppliers
			 De-risking potential value loss by back to back coverage of Steel of Oil and Gas orders
3	Policy shift globally towards Environment and		 Horizontal diversification of business - DI pipes and HDPE / CPVC pipes
	Green Energy (away from O&G)	\bigcirc	Venture into product diversification - Stainless steel pipes
			Explore opportunities to develop new products with focus on environment and green energy
			Strong Research and Development team to support new products including futuristic hydrogen pipeline
4	Increased Competition		Regular customer satisfaction survey and engagement mechanism to sustain strong relationship with customers
			Continue to undertake operational savings initiatives to remain cost efficient
			Data analysis to help businesses spot trends and gain a competitive edge
		\uparrow	Gather intelligence and assess risk
			Use industry research and advisory firms to scan for competitive risk
			Periodic monitoring of all actions of competitors
			Improve competitive analysis
			Leveraging technology and innovation to enhance customer experience
5	Damage of Reputation / Brand		Maintaining highest product quality through rigorous operational processes, quality control and inspection at multiple stages is built into the Welspun ecosystem
			Zero tolerance to non-compliance and unethical practices at Welspun
			Statements in public forum and media can only be as per defined internal policies
			Adhere to Corporate Communication guidelines
			Address social concerns with the support of a dedicated CSR team to enhance social license to operate

Sr. No.	Risk Description	Risk Direction	Risk Response/Mitigation
6	Cyber Attack Data Breach Business Continuity Management		 Get the essentials in place e.g. anti-virus, firewalls, password use, whitelisting, access control, SSL, SSO Network and data encryption Conduct component-driven and system-driven driven risk
			assessments
			Conduct security audits regularly
			 Have a procedure which will be triggered in the event of loss or a suspected attack
		\uparrow	Restricted access control to the physical equipment
			Logical access to shared data using Active Directory
			 Symantec Endpoint Protection against Viruses, Malware, Adware, Spyware
			 Review Privilege access on regular interval and implement Central Logging Server
			Critical servers are stored at multi locations with parallel run
			Invest in Research and Development team
			Beta test new technology
7	Succession Planning Talent Management Internal Management		Human Capital plays an important role in achieving purpose and strategy. We have carved out below strategy for robust implementation of succession planning
	Bandwidth and Resources		 Identify the key personnel to succeed the Senior / Middle Management
		\bigcirc	 Formulate a one / two-year training and upskilling plan for the incumbents depending on the future role
			Invest in training in Group Leadership Programs
			Attend senior managerial courses from reputed institutes
			Invest in training of all identified second line Managers
			 Allow the person to engage independently post a pre-decided grooming period
			Periodic Job rotation
8	Failure to Innovate / Keep pace with modern technology Meet Customer Needs		Innovation found in smaller, incremental changes – such as creating operational efficiencies, finding new ways to serve customers or even creating new solutions to address more traditional risks – is equally as important as the headline-making transformative technologies.
			For innovation data analytics improve organizations' understanding of consumer needs and provide perspective on how to shift their business model to keep up with consumers' demands.
			There is a dedicated research & development team that focuses on continuous engagement with customers to develop niche products.
			The below initiatives are undertaken for innovations -
			Off loading and stock piling leading to customer satisfaction
		\Leftrightarrow	 Moved to shared service centre model wherein back-office functions are moved to shared service and new-age technologies are being implemented with well-defined performance parameters (SLAs)
			 Continuous engagement with client to produce and supply niche products
			 Continuous training of manpower and upgradation of technology
			Strong Research and Development team
			Move towards more patenting technology.
			 Sustaining the brand value and customer loyalty through fulfilling stakeholder expectation towards better climate resilient operation



Sr. No.	Risk Description	Risk Direction	Risk Response/Mitigation
9	Business Interruptions a) Geopolitical Issues b) Trade Sanctions c) Natural Disasters / Acts of God	\bigcirc	 Identified areas of vulnerability from external forces that could disrupt operations and extent of potential losses, as well as the probability of an occurrence Strong liaisoning across multiple locations Considered proactive steps (including risk engineering, risk financing and change management) to handle business interruption risks Respond to sanctions through legal process Insurance cover to shield against natural disasters Identifination of physical risk due to Climate Change and implemetation of mitigation and resilient actions
10	Compliance		 Ensure adherence to Code of Conduct Legal compliance through We Comply Adherence to Regulatory Compliance Continuous internal audit Ensure adherence to ethical guidelines Closely monitoring of all government guidelines / notifications Commitments on enhancing Renewable Energy consumption Adherence to Perform, Achieve, Trade (PAT) scheme by Bureau of Energy Efficiency (BEE) to reduce specific energy consumption
11	Relationship	(Strong engagement with customers Managing relationship with bankers Maintaining relationship with steel suppliers Strong engagement with logistics vendors Address social concerns with the support of a dedicated CSR team to enhance social license to operate
12	Trade Policy Changes	Θ	 Proactive engagement and representations through Industry Associations to various Government Agencies Policy advocacy undertaken to advocate best available practices
13	Project Financing	\bigcirc	Tied up with lenders for Project Financing & leveraging strong relationships with bankers.
14	Working Capital Limits	\bigcirc	Maintaining strong relationship with the bankers and through continuous engagement and timely resolution of the Banker's queries. There are effective internal controls in place which ensure that all the banking related issues are resolved within given timelines.

SWOT (LINE PIPES)

STRENGTHS

- Established Brand Equity in the global large dia. pipe market
- Global reach, clientele and supply chain base
- Technical capability (Deep water and Sour service capability) and strong execution track record
- Technological leadership
- Local presence in major markets
- Diversified order book
- Strong balance sheet with net cash
- Diversified product portfolio
- Experienced management team

OPPORTUNITIES

- New products/applications
- New markets in Latin America, Africa, Australia
- Ability to deliver on technologically challenging specifications
- Replacement pipe demand potential
- Inorganic growth

WEAKNESS

- Relatively Low capacity utilization in the Indian mills
- Excess capacity and aggressive competition in India
- · High steel prices

THREATS

- Volatile commodity prices
- Preference for local producers and tariff / non tariff barriers in many export markets
- Potential delays in large projects
- Delay in ramp up of new businesses

Human Resource:

We believe in being dynamic and adaptive to change for staying ahead in the business. This entails a philosophy to groom & develop internal talent and provide them career opportunities within the organization.

We strive to bring in the right fit in alignment with fostering diversity and inclusion. Our focus is on employee development, well-being & benefits which we believe results in enhanced productivity and an engaged workforce that delivers results.

Employee Development & Engagement

We have a structured talent management framework to provide our employees skillsets which make them future-ready and help them to get better outcomes and results to boost company's profitability.

As communication and transparency plays a major role in boosting employee morale, our focus always has been on updating our employees through various communication channels on business updates, challenges and the way forward. To ensure effective communication with our employees, we have several platforms, tools and forums that result in transparency.

This comprises Employee Communication, Employee Connect & Branding, Learning Interventions and Rewards and Recognition. Periodic Town halls,

monthly collaboration meetings and skip meetings are regularly conducted to keep employees informed about organization progress, initiatives and understand their aspirations and concerns.

Apart from the above, various engagement drives are initiated to engage our employees. Monthly birthdays and anniversaries, festival celebrations and awareness drives are conducted to boost employee engagement and motivation.

Employer Branding through Campus Hiring and technical tie up for skill availability are initiatives to bring in fresh ideas to work along with experienced professionals to achieve a diverse workforce. We have designed and implemented Campus to Corporate programs with structured periodical assessment and panel interviews for GETs, DETs and MTs. They also get exposure to behavioral training programs that help them to familiarize themselves with the organization's culture. During the year, we joined hands with technical institutions like GEC, Bhuj, Polytechnic college, ITI Bhuj, Global Skill Park and CIPET for technically skilled workforce.

Learning interventions are crafted considering the diversity of talent within organization. Our customized learning journey covers functional, behavioral and leadership development programs.



Our programs focus on various initiatives that are designed in line with Welspun's Values.
Our self-learning platforms like WeWisdom and WeLearn provides our employees an opportunity to learn anywhere, any time through micro-learning modules, book reviews and videos that are designed based on various best practices and success stories across the globe.

To create a competitive environment, we have initiated Face-off challenges and leaderboards to ensure employees endeavor to get top ranks. Recognizing top learners boosts their confidence and urge for learning.

Gamified learning opportunities during learning week, special initiatives for Women of Welspun with a dedicated program to develop a leadership pipeline consisting of women and the iEmpower program for managers of women employees to create a top down approach for an inclusive workplace are some of the focused group initiatives that we undertake.

Wisdom Through Video (WTV) is an initiative where employees are invited to watch TED Talk videos together and brainstorm on various learnings from them. Topics for WTV are also recommended by eminent team members. Monday Morning Read (MMR) is another initiative where we send a fable to all employees to kickstart their new week.

Welspun Culture and Values integration workshop was organized to imbibe and cascade Welspun Values to the employees of the upcoming Ductile Iron Pipe business.

Functional Competency Framework: To standardize functional competencies across various functions and locations, a functional competency framework has been created for 14 job roles across WCL. With a defined competency framework, we will have clear visibility on employees career maps and development plans.

Contributing to ESG through the HR function

We have embarked upon our ESG journey with a focused approach to promote health, well-being of all stakeholders and inclusive growth. Ensuring a healthy and safe work environment is never compromised at WCL. We strive to maintain the highest safety standards to eliminate any accidents from occurring. The safety culture is driven by the top management and executed at every level through the EHS Management System. Feedback from employees is regularly obtained on various health and safety considerations. At every level, there is participation from non-managerial workers.

Under Environment, to be responsible in the management of natural resources and to sensitize employees on carbon emission while they travel to work, we carried out a Carbon footprint survey. This also helped us to map Scope 3 emissions.

Under Social, Gender Diversity became an important parameter in line with an inclusive environment, and with a focused approach we have improved it from 3% to 5%.

WeVolunteer, online volunteering opportunity provided a unique opportunity to give back to the society. Our employees have shown a keen interest and supported the Health and Education pillars through Wel-Netrutva, Wel-Shiksha, Storytelling initiatives etc. Daan Utsav was one of the most appreciated initiatives where there was participation across WCL.

Under Governance, with an objective to carry out business operations in a fair and ethical manner, we initiated compliance awareness and training modules of CoC, PoSH, Ethical Dilemma and ABC's of Sustainability.

Employee wellbeing

Our employees are our greatest resource and we ensure we provide adequate opportunities for their professional development as well as wellbeing. We diligently promote a conducive work environment with a good work-life balance for all employees. We have a comprehensive employee benefit plan which includes parental leave, mediclaim policy that covers employees immediate family, personal accident insurance, term life insurance, travel insurance, leave benefits, provident fund, and car lease, among other benefits, to all our employees. Besides this, socio-cultural activities like get-togethers, yoga, meditation, sports competitions, festival celebrations and community programs are also organized. Wellness corner, Welspun Radio and WeVolunteer app has added to the employee experience in line with our continuous improvement process.

During the Pandemic, we not only did regular sanitization, fumigation, mask checks and designated bus marshals to maintain social distancing, we also took a challenge to complete 100% employee's vaccination. At WCL, we have established an employee connect across locations to not only with employees, but also to check upon their family's well-being. Employees have appreciated this as it has established a personal touch and care among the workforce.

Recognition

WCL Mandya bagged Excellence Award for Swaccha Welspun Abhiyaan.

WCL Bhopal awarded with Appreciation certification from Bhopal Collector & Bhopal Industrial Minister for employment opportunity for ITI trainees.

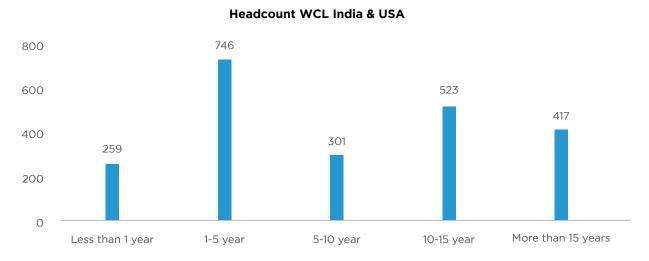
WCL Bhopal received Gold Award for Occupational, Health & Safety from the Governor of Assam.

WSL Anjar bagged Excellence award for Best Manager and Young Achiever award.

Employee Count for FY 2021-22 as of March 31, 2022:

Category	Headcount
Staff + Associates	2,246
Contract Labor	751

More than 55.3% employees have over 5 years of experience.



Note: Headcount does not include WSSL & EPIC (Saudi Operations)

Internal Control & Adequacy

Management of the Company ensures that the internal control system is adequate and commensurate with the size and scale of the Company's operations and designed to provide reasonable assurance that assets are safeguarded and transactions are rightly executed and recorded in accordance with management authorization and accounting policies. The existing policies are subject to periodic reviews to align with the changing business needs, improve governance and to enhance compliance with evolving regulation.

All the records are adequately maintained for preparation of financial statements and other financial information. Apart from internal controls, the Company also audits the efficiency and security of its operations, its information technologies and data, in accordance with the global standards. The Audit Committee of the Company met nineteen times

during this year to review, among others, the internal audit reports as well as the internal control systems and financial disclosures.

DISCUSSION OF FINANCIAL ANALYSIS

This discussion on Financial Analysis is for consolidated financials of the Company during 2021-22. The FY21 numbers are shown on comparable basis for all statement of Profit and Loss and Balance Sheet items discussed below.

In line with the accounting standards, prior figures for the year ended March 31, 2021 have been restated after consolidation of the demerged steel undertaking of WSL and WSSL.

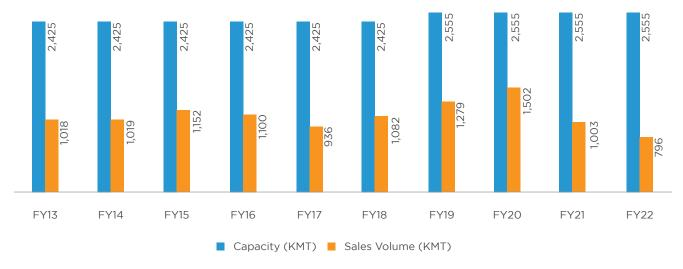
PCMD and 43 MW Power Division have been treated as discontinued operations in FY21 financials as well as in the prior periods.



1. Volumes

Production and Sales in KMT - Line Pipes (including Saudi Arabian JV)

- Pipe production volume for FY22 (including Saudi) stood at 655 KMT
- Pipe Sales volume (including Saudi) for FY22 stood at 796 KMT
- The overall installed capacity of pipes is 2.55 mn MTPA, making the Company one of the largest line pipe companies in the world



Sales in KMT - Billets

Billet Sales volume for FY22 stood at 112 KMT

Sales in MT - Stainless Steel (SS)

- SS Bars volume for FY22 stood at 1,531 MT
- SS Pipes volume for FY22 stood at 2,915 MT

2. Consolidated Revenues

Revenue from Operations

Total Revenue from Operations lower due to lower volumes, partially offset by higher realizations.

Breakup of various cost items as a %age of Sales (Consolidated)

Particulars	FY22		FY	21
	₹Mn	%	₹Mn	%
Continuing Operations				
Total Revenue from Operations	65,051	100.0%	71,526	100.0%
Cost of goods sold	47,580	73.1%	47,595	66.5%
Employee benefit expense	3,835	5.9%	4,545	6.4%
Other expenses	8,919	13.7%	11,436	16.0%
Total Expenses	60,334	92.7%	63,575	88.9%
Other Income	5,512	8.5%	3,568	5.0%
EBITDA	10,229	15.7%	11,519	16.1%
Depreciation and Amortization	2,548	3.9%	2,465	3.4%
Finance Cost	1,019	1.6%	850	1.2%
Profit before tax and share of JVs	6,663	10.2%	8,205	11.5%
Share of profit/(loss) from Associates and JVs	(57)	-0.1%	1,349	1.9%
Exceptional Items - Income / (Expenses)	-	0.0%	1,376	1.9%
Tax expense	2,164	3.3%	2,553	3.6%
Non-controlling interest	54	0.1%	591	0.8%
PAT after Minorities, Associates & JVs (I)	4,388	6.7%	7,786	10.9%
Discontinued Operations				
(PCMD & 43 MW)				
Profit After Tax (II)	-	0.0%	(110)	-0.2%
Net Profit / (Loss) attributable to Owners	4,388	6.7%	7,676	10.7%

a. Cost of Goods Sold

Increased as a % of Sales due to higher steel prices and lower volumes in the US where margins are higher than India

b. Employee Benefit Expenses

Lower employee expenses in the US in FY22 versus FY21

c. Other Expenses

Reduced by 22% YoY due to lower sales volumes

d. Other Income

Higher due to Gain on Sale of ₹ 3,590 million on listing of Joint Venture company in Kingdom of Saudi Arabia

e. Finance Costs

Finance costs increased by 20% in FY22, mainly on account of higher gross debt

f. Depreciation/Amortization charge

Depreciation/amortization similar to previous year

g. EBITDA

EBITDA margin decreased to 15.7% in FY22 from 16.1% in FY21

h. Share of profit/(loss) from Associates and JVs

Lower due to loss in Saudi JV for the year

i. Net Profit / (Loss) attributable to Owners

Lower in FY22 vs. FY21 primarily on account of lower volumes and geographic mix

3. Table: Balance Sheet (Consolidated)

		(₹ Mn)
Particulars	As at March 31, 2022	As at March 31, 2021
Net Worth	45,276	42,095
Long Term Debt	14,294	5,900
Short Term Debt	5,920	3,728
Gross Debt	20,214	9,627
Cash & Cash Equivalents	21,947	14,100
Net Debt / (Cash)	(1,732)	(4,472)
Net Fixed Assets (incl. CWIP)	32,156	22,435
Current Assets	43,162	42,721
Current Liabilities	29,059	21,658

4. Networth:

Networth as on March 31, 2022 has increased due to higher retained earnings.

5. Net Debt / (Cash):

Net cash position stands at ₹ 1,732 million as of March 31, 2022 after accounting for cash & bank balances and liquid investments. There has been a reduction in the Net Cash position primarily due to the Capex being undertaken for the upcoming Ductile Iron Pipe plant.

6. Net Fixed Assets (including CWIP):

Net Fixed Assets have increased due to higher Capital Work in Progress on account of Capex for the upcoming DI Pipe plant and for the manufacturing of TMT bars.

7. Current Assets & Liabilities

Current Assets are similar to last year as increase in Cash & Cash Equivalents has been offset by reduction in Receivables on sale of discontinued operations. Current Liabilities have increased mainly on account of Higher Borrowings, Trade Payables and Other Financial Liabilities.



8. Cash Flows:

The table below summarizes our cash flow for the periods indicated:

		(₹ Mn)
Particulars	FY22	FY21
Net cash generated from operating activities	2,185	7,745
Net cash generated from investing activities	(2,091)	(8,452)
Net cash used in financing activities	4,527	(1,981)
Net change in cash and cash equivalents	4,621	(2,689)

9. Return on Net Worth:

Return on net worth was 10.2% in FY22 vs. 21.7% in FY21. The decrease was on account of an increase in Net Worth and lower profit for the period.

10. Key Financial Ratios

S. No.	Particulars	March 31, 2022	March 31, 2021	Comments
1	Debt Equity Ratio	0.45	0.23	Higher due to increase in gross debt
2	Interest service coverage ratio	9.73	23.02	Lower earnings before interest on borrowings and tax & higher interest on borrowings led to a lower ratio
3	Current Ratio	1.49	1.97	Lower ratio driven primarily by an increase in current liabilities
4	Debtors Turnover (no. of days)	46	34	Increase in trade receivables and lower sales has resulted in an increase of 12 days
5	Inventory Turnover (no. of days)	86	143	Change driven by lower average inventory in FY22
6	Operating EBIDTA Margin (%)	15.52%	19.55%	Impacted by lower sales volume & business mix
7	Net Profit Margin (%)	6.83%	11.56%	Decrease in margin due to lower sales volume, business mix, share of loss of joint ventures and associates partially offset by higher other income

THE WAY FORWARD

WCL's growth strategy entails creating a diversified product portfolio, repurposing its business to add new target segments, expanding its offerings to address both the B2B and B2C markets, and making well-considered strategic acquisitions. The diversification into the B2C segment will help the Company to significantly expand its base, enhance its brand, penetrate new markets, build a distribution network and provide opportunities to develop new products.

In this regard, we have acquired Sintex BAPL Ltd.'s Senior Secured Unlisted Non-Convertible Debentures with outstanding of ₹ 11,766.10 million for a purchase price of ₹ 4,031.60 million (as of 27 May, 2022) by our wholly-owned subsidiary viz. Mahatva Plastic Products And Building Materials Private Limited. Sintex is National Brand in India with an Extensive Distribution (~ 900) and Retail (~ 13,000) Network. There are potential Synergies with WCL for leveraging this Distribution Platform for products such as TMT, DI, ERW and for other Building Materials as well.

WCL "The Way Forward": Business Growth & Diversification Strategy

	Existing		New		Planned
Business	Large Diameter Pipe and Coating	Pig Iron and DI Pipes	Speciality Steel	Billets & TMT	Polymer Products
Scale	Amongst the Top 3 manufacturers globally	One of the largest standalone single location facility	Integrated producer from steel-making to finished products	One of the largest players in the Key Growth Market of Western India	Acquisition ¹ of a national level brand (largest player)
Target	B2B	B2B	B2B	B2B + B2C	B2C
		Greenfield		Acquisitions	

Note: 1) Acquired Sintex BAPL Ltd.'s Senior Secured Unlisted Non-Convertible Debentures with outstanding of ₹ 11,766.10 million for a purchase price of ₹ 4,031.60 million (as of 27 May, 2022)

New & Planned Acquisitions

Plastic Products

- National Brand with >10% market share (Year: 2018) in India
- Extensive Distribution (~ 900) and Retail (~ 13,000) Network
- Potential Synergy of leveraging this Distribution Platform for productions such as TMT, DI and ERW pipes (Building Materials)

Billets & TMT

- Location Advantage of Anjar (Port-based) for Raw Material imports and exports of Finished Goods
- Maximum Demand for Long Products in Western Region: Target Markets are Gujarat & Rajasthan
- TMT Bars through dealer & retail network, with direct impact on end users. Transition to B2C segment and leveraging Brand Welspun

Specialty Steel

- High Entry Barriers with approvals required from Process Licensors & EPC's
- Existing Group Company that has enabled WCL's entry in this segment
- Strong Improvement in recent performance: Pipe Sales Volumes higher by 50% for FY22

Transition to B2C

Distribution

Network

+

Strong Brand

High Barriers to Entry



Directors' Report

To,

The Members, Welspun Corp Limited

Your directors have pleasure in presenting the 27th Annual Report of your Company along with the Audited Financial Statements for the financial year ended March 31, 2022.

1. FINANCIAL RESULTS

(₹ in Mn)

Particulars	Stand	alone	Consol	idated
	For the ye	ar ended	For the ye	ar ended
	31.03.2022	31.03.2021	31.03.2022	31.03.2021
Total income	57,704.92	61,503.17	70,563.32	75,093.91
Profit before finance cost, depreciation & tax	7,870.12	14,780.23	10,229.06	11,519.10
Less : Finance costs	768.78	579.40	1,018.85	849.48
Profit before depreciation & tax	7,101.34	14,200.83	9,210.21	10,669.62
Less: Depreciation and amortization expense	1,152.75	1,096.79	2,547.54	2,464.69
Add: Share of net loss of joint ventures accounted for using the equity method			(57.20)	1,349.20
Profit before exceptional items & tax	5,948.59	13,104.04	6,605.47	9,554.13
Exceptional Items - Income / (Expenses)				1,376.14
Profit before tax	5,948.59	13,104.04	6,605.47	10,930.27
Less : Provision for tax				
Current Tax	1,094.60	3,889.59	2,297.10	3,938.77
Deferred Tax	(3.24)	(1,036.97)	(133.18)	(1,385.36)
Profit after taxes before Non-controlling interests from continuing operations	4,857.23	10,251.42	4,441.55	8,376.86
Profit/ (loss) before tax from discontinued operations	-	(104.26)		(143.64)
Tax expense from discontinued operations	-	(33.26)		(33.26)
Profit / (loss) from discontinued operations, after tax	-	(71.00)	-	(110.38)
Profit for the period	4,857.23	10,180.42	4,441.55	8,266.48
Less :Non-controlling interests	-	-	53.55	590.60
Profit after tax for the year (after Non-controlling interests)	4,857.23	10,180.42	4,388.00	7,675.88
Add : balance brought forward from previous year	15,988.18	5,920.85	25,197.10	17,645.41
Re-measurements of post-employment benefit (net of tax)	19.32	17.35	14.04	15.35
Share of OCI of joint ventures			(4.34)	(9.05)
Dividend on equity shares	(1,304.75)	(130.44)	(1,304.75)	(130.44)
Share issue expenses during the year	-	-	(34.82)	-
Balance carried forward to the next year	19,559.98	15,988.18	28,255.23	25,197.15

2. HIGHLIGHTS FOR THE YEAR & OUTLOOK

(a) Sales Highlight for the year under the report are as under

Product	Standalone (in MT) Consc			idated(in MT)	
	FY 2021-22	FY 2020-21	FY 2021-22	FY 2020-21	
MS Pipes	506,483	626,249	795,826	1,002,947	
Billet	111,738	175,403	111,738	175,403	
SS Pipes	2,915	1,937	2,915	1,937	

MS Pipes Consolidated sales includes operations at Saudi Arabia

(b) Outlook:

The Financial Year under Report was a pivotal year for your Company as it made significant progress on its Business Growth & Diversification Strategy. Your Company demonstrated resilience despite a sharp increase in steel prices and a weak operating environment. As the Company embarks upon a new journey of growth along with sustainability at the core, the management is confident of creating incremental value for all its stakeholders. Your Company's foray into the B2C segment would help improve its competitiveness and provide a stronger base for future growth.

The Government has set a target to raise the share of natural gas in the energy mix to 15% by 2030 from about 6.7% now. Various steps taken by the Government in this direction include expansion of National Gas Grid Pipeline, expansion of City Gas Distribution network, setting up of Liquefied Natural Gas etc.

There is a big focus on creating drinking water supply in the country through Government programs. There is also a coordinated focus by both the Central and State Governments on increasing the area under irrigation through various schemes.

Overall, the government's programs reflect the continued focus on improving the lives of people through several schemes to build water infrastructure, to increase the use of natural gas, to build refining capacity etc. Your Company is confident that it will see a steady improvement in demand for line pipes and DI pipes as these programs are implemented.

As the members may be aware that Russia's invasion of Ukraine is driving up the prices in the Global Energy market. Sanctions on

Russia have contributed to rising crude prices with significant market uncertainties about the potential for further supply disruptions. Gas prices all over the world have also gone up in tandem. Your Company is in active discussions for several orders in the export markets which have seen an improvement in prospects for pipelines due to high oil prices, increased energy demand and Europe looking to diversify its energy supply away from Russia.

The clean energy transition in the US has been interrupted due to soaring prices and the disruptions caused by geo political events in Europe. There is a revival in demand for fossil fuels due to which there has been an increase in Oil & Gas exploration. The US is now focused on boosting supply within the country but also trying to provide the much-needed back up to Europe for critical gas supplies thereby creating a need to evacuate both Oil & Gas through some potential long distance large diameter pipelines. This augurs well for your Company as it has a manufacturing facility in Little Rock, US.

(c) Pig Iron and Ductile Iron Pipe facilities in Anjar

As mentioned in the previous Annual Report, the steel making facility of $-400\,\mathrm{KMPTA}$ and DI Pipe Plant of $-400\,\mathrm{KMPTA}$ under two separate wholly owned subsidiaries are under construction and are expected to be commenced in early FY 2022-23.

Due to improvements to the project plan and inflation, the project cost has been revised from ₹ 15,500 Mn (plus soft costs) to ₹ 19,000 Mn (plus soft costs). Some of the major reasons for the variance are: 1) Design changes for productivity improvements and increased safety 2) Augmentation and increase in capacities of BF, Sinter, Coke Oven and DI Pipes 3) Own Oxygen plant instead of



a BOOT model 4) Transfer of BF gas directly to the power plant to reduce emissions 5) Cost escalation for key input commodities like Steel, TMT bars, Cement, Ocean Freight etc. and 6) Creating expanded residential infrastructure for our Staff and Associates.

The project viability continues to be healthy with the increased investment, being offset through productivity gains and increased realizations for DI pipes.

The project is being funded through internal accruals and external debts.

(d) Sale of the Plate & Coil Mill Division ("PCMD"):

As mentioned in the previous Annual Report, the transaction contemplated in the Business Transfer Agreement dated March 30, 2019 (the "BTA") has been concluded on March 31, 2021. As regards purchase consideration, the Company has received the full consideration of ₹8,485 Mn net of closing adjustments towards net working capital and there is no further consideration receivable.

(e) Offer for sale & Listing of shares of subsidiary in the Kingdom of Saudi Arabia:

As mentioned in the previous Annual Report, the shares of East Pipes Integrated Company for Industry (erstwhile joint-venture in Kingdom of Saudi Arabia) have been successfully listed w.e.f. February 14, 2022 on Saudi Exchange's Main Market ('Tadawul') and made strong debut.

Post the offer for sale and listing, the shareholding of the Company in the joint venture, through its step-down subsidiary in Mauritius, has reduced to 35.01% from 50.01%.

(f) Scheme of Arrangement between Welspun Steel Limited ("the Demerged Company") and Welspun Corp Limited ("the Resulting Company") and their respective shareholders ("the Scheme").

As mentioned in the previous Annual Report, the Scheme of Arrangement between Welspun Steel Limited (the "Demerged Company") and Welspun Corp Limited (the "Resulting Company") and their respective shareholders (the "Scheme") has been sanctioned by the Ahmedabad bench of National Company Law Tribunal ("NCLT") vide its order pronounced on March 16, 2022 (the "Order"). In terms of the Scheme, the captioned Scheme has become effective from the date of passing

of the Order by the NCLT i.e., March 16, 2022 with the Appointed Date of April 1, 2021.

The Scheme of Arrangement is in line with the Company's Business Growth & Diversification strategy to improve earnings predictability and enhance value creation for all its stakeholders. The Company will add to its product portfolio by manufacturing BIS Certified Steel Billets, Direct Reduced Iron, TMT bars, Stainless & Alloy Steel and Stainless Steel Tubes & Pipes. It intends to create significant value through expanding its offerings to address both the B2B and B2C segments. The diversification into the B2C segment will help the Company to significantly expand its base, enhance its brand, penetrate new markets, build a distribution network and provide opportunities to develop new products.

Further, as the Demerged Company also held 50.03% equity shares in Welspun Specialty Solutions Ltd. ("WSSL"), upon the Scheme becoming effective, the shares of WSSL held by the Demerged Company stands transferred to the Resulting Company. WSSL manufactures Super Specialty Steel & Steel products that are used for critical applications in sectors like Energy, Defence, Nuclear Power, Aerospace, Oil & Gas, Petrochemicals, Food, Fertilizers, Pharma, Desalination etc.

(g) Acquisitions of Special Purpose Vehicles (SPV)

Your Company's growth strategy entails creating a diversified product portfolio, repurposing its business to add new target segments, expanding its offerings to address both the B2B and B2C markets, and making well-considered strategic acquisitions. The diversification into the B2C segment will help your Company to significantly expand its base, enhance its brand, penetrate new markets, build a distribution network and provide opportunities to develop new products.

For organic / inorganic growth of the businesses under the objects of the Company, your Company has acquired, from an unrelated party, entire share capital of:

 Mahatva Plastic Products and Building Materials Private Limited ("Mahatva"), a newly incorporated company with objects, inter alia, of Polymer products business, Big Shot Infra Facilities Private Limited ("Big Shot"), a newly incorporated company, with objects, inter alia, of Infrastructure facilities (Acquired on April 18, 2022).

Mahatva has acquired Sintex BAPL Ltd.'s Senior Secured Unlisted Non-Convertible Debentures with outstanding of ₹ 11,288 Mn for a purchase price of ₹ 3,869.37 Mn.

(h) Long Products.

The demand for Long Steel Products would be supported by increased government spending on infrastructure. The Union Budget 2022-23 has seen an increase of 36% Y-o-Y in allocation of capex. The budget has infrastructure push towards seven engines (roads, railways, airports, ports, mass transport, waterways and logistic infra). The allocation for various schemes like Pradhan Mantri Awas Yojana (for housing) will have a positive impact on long steel players. The government has a fixed objective of increasing rural consumption of steel from the current 19.6 kg/per capita to 38 kg/per capita by 2030-31.

Our forward integration plan of setting up a TMT Bars plant at Anjar with a capacity of 350 KMPTA is on track and we expect to begin Commercial Operations in Q2-2022-23.

(i) ESG Initiatives

During the year, your Company has taken several ESG interventions aligned with global ESG standards. Your Company was ranked 13th among the 41 companies included in its industry group (68th percentile) in S&P Global's DJSI Corporate Sustainability Assessment (CSA).

(j) Carbon Neutrality – Signing of Memorandum of Understanding

In line with the Company's ESG framework, your Company remains strongly committed to net-zero carbon emissions with an aim of lowering its carbon footprint in core operations through renewable energy, cleaner transport, effective energy management, water circularity and sludge cycling bio-gas, under the company's sustainability goals.

In the same regard the Company has signed a Memorandum of Understanding with BP India Pvt Ltd. to jointly explore carbon emission mitigation and reduction opportunities in your Company's energy, logistics, mobility and waste management activities.

3. RESERVES, DIVIDEND & DIVIDEND POLICY.

The Board is pleased to recommend a dividend @ 100% for the year ended March 31, 2022 i.e. ₹ 5 per equity share of ₹ 5/- each fully paid-up out of the net profits for the year. In respect of the dividend declared for the previous financial years, ₹ 8.5 Mn remained unclaimed as on March 31, 2022. During the year under Report, the Company has transferred dividend of ₹ 380,098 remaining unclaimed for the financial year 2013-14 to the Investor Education and Protection Fund. Detail of unclaimed dividend is available on the website of the Company at "www.welspuncorp.com".

The Company has appointed Mr. Pradeep Joshi, Company Secretary as the Nodal Officer for the purpose of co-ordination with Investor Education and Protection Fund Authority. Details of the Nodal Officer are available on the website of the Company at www.welspuncorp.com.

The Board does not propose to transfer any amount to General Reserves.

In terms of the Regulation 43A of the SEBI (Listing Obligations and Disclosure Requirements) Regulations, 2015, the Board of Directors approved and adopted Dividend Distribution Policy of the Company setting out the parameters and circumstances that will be taken into account by the Board in determining the distribution of dividend to the shareholders and/ or retaining the profits earned by the Company. The Policy is annexed to this Report as **Annexure 1** and is also available on your Company's website at "http://www.welspuncorp.com" under the tab "Who We Are --> Polices, Disclosures, Notices."

4. INTERNAL CONTROLS & INTERNAL AUDIT

Your Company has adequate internal control system, which is commensurate with the size, scale and complexity of its operations. Your Company has a process in place to continuously monitor existing controls and identify gaps and implement new and / or improved controls wherever the effect of such gaps would have a material impact on your Company's operation. The controls were tested during the year under Report and no reportable material weaknesses either in their design or operations were observed. In other observations, appropriate corrective actions were taken as advised by the Audit Committee.

At the beginning of each financial year, a risk-based annual audit plan is rolled out after it is approved by the Audit Committee and the Board. The audit plan aims to evaluate the efficacy and adequacy of the internal control system(s) and compliance(s) thereof, robustness of internal processes, policies



and accounting procedures, compliance with laws and regulations.

The Internal Audit is carried by independent external audit firm consisting of qualified accountants, domain & industry experts, fraud risk and information technology specialists.

Based on the reports of internal auditor, corrective actions are taken, wherever required. Significant audit observations and corrective actions thereon are presented to the Audit Committee of the Board.

In view of COVID-19 pandemic and consequent restrictions imposed to curb its spread, conduct of physical audits became difficult. Under such challenging circumstances and considering the safety and well-being of employees, Internal Auditors envisioned and adopted a mixed approach comprising of on site and 'remote audit' approach by leveraging technology to ensure continuity in audit and assurance processes. A comprehensive plan, scoping and deployment of data analytics, facilitated seamless and effective conduct of remote internal audits during the year.

5. SUBSIDIARIES/JOINT VENTURES/ASSOCIATE COMPANIES AND THEIR PERFORMANCE

A report on the performance and financial position of each of the subsidiaries and joint venture companies included in the consolidated financial statement is presented in Form AOC-1 annexed to this Report as **Annexure 2**.

Financial statements of the subsidiaries and joint venture are hosted on the website of the Company at "http://www.welspuncorp.com" under the tab "Investor Relations --> Subsidiary Accounts".

6. **DEPOSITS**

The Company has not accepted any deposit within the meaning of the Chapter V to the Companies Act, 2013. Further, no amount on account of principal or interest on deposit was outstanding as at the end of the year under report.

7. DETAILS OF UTILIZATION OF FUNDS RAISED THROUGH PREFERENTIAL ALLOTMENT OR QUALIFIED INSTITUTIONS PLACEMENT AS SPECIFIED UNDER REGULATION 32 (7A)

During the year under Report, the Company raised ₹ 400 Mn by issuing unsecured, rated, listed, taxable, redeemable, non-convertible debentures on private placement basis for General Corporate Purposes. The funds have been used for the purpose for which the same were raised.

8. AUDITORS

i) Statutory Auditors:

Your Company's Auditors M/s. Price Waterhouse Chartered Accountants LLP, who have given their consent and confirmation of qualification for re-appointment as the Statutory Auditors have been re-appointed for second term ending on the conclusion of the 29th Annual General Meeting. The remuneration approved by the Board for the Financial Year 2022-23 is ₹ 17.85 Mn p.a. plus applicable taxes (subject to deduction of tax as may be applicable) and travelling and out-of-pocket expenses.

Total fees for all services paid by the Company and its subsidiaries, on a consolidated basis, to the statutory auditors and all entities in the network firm/network entity of which the statutory auditors is a part during the financial year under Report is ₹ 28.13 Mn.

ii) Cost Auditors:

M/s. Kiran J. Mehta & Co, Cost Accountants (Firm Registration No. 000025), have been appointed as the Cost Auditors under Section 148 of the Companies Act, 2013 for the Financial Year 2022-23. The members are requested to approve their remuneration by passing an ordinary resolution pursuant to Rule 14 of the Companies (Audit and Auditors) Rules, 2015.

iii) Secretarial Auditors:

The Board of Directors have re-appointed M/s. Mihen Halani & Associates, Practicing Company Secretary, as the Secretarial Auditor of your Company for the Financial Year 2022-23.

9. AUDITORS' REPORT

(a) Statutory Auditors' Report:

The Auditors' observations read with Notes to Accounts are self-explanatory and therefore do not call for any comment.

No frauds or instances of mismanagement were reported by the Statutory Auditor under Section 143(12) of the Companies Act, 2013.

(b) Cost Audit Report:

As required under the Companies (Cost Records and Audit) Rules, 2014, the cost accounting records, as specified by the Central Government under Section 148(1) of the Companies Act, 2013, were made and maintained by the Company.

The Company had appointed M/s. Kiran J. Mehta & Co., Cost Accountants as the Cost Auditors of the Company for auditing cost accounting records for the financial year 2021-22. The Cost Audit Report for the year 2020-21 was e-filed on August 10, 2021. The Cost Audit for the financial year 2021-22 is in progress and the report will be e-filed to the Ministry of Corporate Affairs, Government of India, in due course.

(c) Secretarial Audit Report:

Secretarial Audit Report given by M/s. Mihen Halani & Associates, Company Secretaries is annexed with the Report as **Annexure 3**. The Report, read with the annexure thereto, is self-explanatory and therefore, do not call for any further comments.

10. SHARE CAPITAL & LISTING

A) The Company does not have any equity shares with differential rights and hence disclosures as per Rule 4(4) of the Companies (Share Capital and Debentures) Rules, 2014 are not required. Further, the Company has not issued any sweat equity shares and hence no disclosure is required under Rule 8 (13) of Companies (Share Capital and Debentures) Rules, 2014.

The Company had granted stock options during the financial year 2018-19. Disclosure as required under Regulation 14 of the SEBI (Share Based Employee Benefits & Sweat Equity) Regulations, 2021, Rule 12(9) of the Companies (Share Capital and Debentures) Rules, 2014 and Part-F of Schedule I to the SEBI (Share Based Employee Benefits & Sweat Equity) Regulations, 2021 are as under:

(1)	A description of each ESOS that existed at any and conditions of each ESOS, including -	time during the year, including the general terms
	(a) Name of the ESOP Plan	Welspun Employee Stock Option Plan
	(b) Date of shareholders' approval	September 30, 2005
	(c) Total number of options approved under ESOS	5,614,752
	(d) Vesting requirements	Vesting: 30% on end of one year from the date of grant; 35% on end of second year from the date of grant and 35% on end of third year from the date of grant.
	(e) Exercise price or pricing formula	At the discount up to 25% to the latest available closing market price of the equity shares of the Company rounded off to the nearest higher rupee, prior to the date of grant.
	(f) Maximum term of options granted	3 years
	(g) Source of shares (primary, secondary or combination)	Primary
	(h) Variation in terms of options	No modifications were made to the schemes during the year.
		The Board of Directors, however, recommended change in the Exercise Price from market linked exercise price to fixed exercise price of '₹ 100/-per ESOP". The change is subject to approval by the shareholders.
(11)	Method used to account for ESOS - Intrinsic or fair value.	The Company has recognized compensation cost using fair value method of accounting. The Company has recognized stock option compensation cost of ₹ 5.6 million in the statement

of profit and loss for the financial year 2021-22.



(111)	Where the company opts for expensing of the options using the intrinsic value of the options, the difference between the employee compensation cost so computed and the employee compensation cost that shall have been recognized if it had used the fair value of the options shall be disclosed. The impact of this difference on profits and on EPS of the company shall also be disclosed.	The Company accounted for employee compensation cost on the basis of fair value of the options.
(IV)	Option movement during the year	
	mber of options outstanding at the ginning of the period	2,085,000
Ор	tions granted	Nil
Ор	tions forfeited / lapsed	150,000
Ор	tions vested	735,000
Ор	tions exercised	Nil
	e total number of shares arising as a result of prcise of option	65,000 Equity shares were allotted during FY 2021-22 for 65,000 ESOPs exercised during FY 2020-21.
The	e exercise price	₹ 100/-
Мо	ney realized by exercise of options	Not Applicable
	an repaid by the Trust during the year from rcise price received	Not Applicable
Nu	mber of options outstanding at the end of the year	1,935,000
Nu	mber of options exercisable at the end of the year	1,935,000
Em	ployee wise details of options granted to:-	
•	Key managerial personnel	Granted during the financial year 2018-19: Mr. Vipul Mathur, MD & CEO - 15,00,000
	Any other employee who receives a grant of	Granted during the financial year 2018-19:
	options in any one year of option amounting to five percent or more of options granted	 Mr. Lal Hotwani - Head- Corporate Accounts & Taxation: 150,000*
	during that year	Mr. Godfrey John- BuH - E-MENA India & APAC : 150,000
		 Mr. T.S.Kathayat- President - Quality & Technical Services: 150,000
		 Mr. Piyush Thakor- Vice President - India Mfg Head: 150,000^
		 Mr. Chintan Thaker- Head - Corporate Affairs and Strategic Planning Cell: 150,000
		* Lapsed during FY 2020-21 due to retirement.
		^ Lapsed during FY 2021-22 due to separation.
	Identified employees who were granted option,	Nil
	during any one year, equal to or exceeding one percent of the issued capital (excluding outstanding warrants and conversions) of the company at the time of grant.	

issu in a	uted Earnings Per Share (EPS) pursuant to ue of shares on exercise of option calculated accordance with Accounting Standard (AS) 20 rnings Per Share".	₹ 18.57
con con if it disc	ere the company has calculated the employee opensation cost using the intrinsic value of the ck options, the difference between the employee opensation cost so computed and the employee opensation cost that shall have been recognized had used the fair value of the options, shall be closed. The impact of this difference on profits it on EPS of the company shall also be disclosed.	The Company accounted for employee compensation cost on the basis of fair value of the options.
wei disc pric	ighted-average exercise prices and ghted-average fair values of options shall be closed separately for options whose exercise be either equals or exceeds or is less than the rket price of the stock	Weighted-average exercise prices - ₹ 100 weighted-average fair value - ₹ 52.01
	description of the method and significant assumues of options, including the following weighted-	nptions used during the year to estimate the fair average information:
i.	the weighted average values of share price,	₹ 100
ii.	the weighted average values of exercise price	₹ 100
iii.	expected volatility	50%
iv.	expected Option life	1.43 years
V.	expected dividends	0.55%
vi.	risk-free interest rate	7.49% to 7.85%
vii.	Method used and the assumptions made to incorporate the effects of expected early exercise;	Black Scholes method is used for fair valuation of ESOP.
viii.	how expected volatility was determined, including an explanation of the extent to which expected volatility was based on historical volatility;	The measure of volatility used in ESOP pricing model is the annualized standard deviation of the continuously compounded rates of return. Expected volatility for fair valuation is considered based on average of previous 6 years annualized volatility.
ix.	whether and how any other features of the options granted were incorporated into measurement of fair value, such as a market condition.	The following factors have been considered (a) Share Price (b) Exercise price (c) Historical volatility (d) Excepted option life (e) Dividend Yield
Χ.	the price of the underlying share in market at the time of option grant.	₹ 126.10

Certificate from M/s Mihen Halani & Associates, Company Secretaries, Secretarial Auditors of the Company with respect to the implementation of Welspun Employee Stock Option Plan would be placed before the members at the ensuing Annual General Meeting of the Company and a copy of the same shall be available for inspection at the registered office of the Company.



(V) Disclosure of Shares held in suspense account under Clause F of Schedule V to the SEBI (Listing Obligations and Disclosure Requirements) Regulations, 2015

	No of shareholders	No of shares
Outstanding Balance in the suspense account lying at the beginning of the year	24	6,300
Number of shareholders who approached issuer for transfer of shares from suspense account during the year	4	770
Transferred/Credited during the year	4	770
Balance outstanding	20	5,530

The voting rights on these shares shall remain frozen till the rightful owner of such shares claims the shares.

(VI) Listing with the stock exchanges

The Company's equity shares are listed on the BSE Limited (BSE) and the National Stock Exchange of India Limited (NSE). The Secured/ Unsecured, Redeemable, Non-Convertible Debentures are listed on the BSE. The unsecured Commercial Papers outstanding as at March 31, 2022 are listed on the NSE.

Applicable annual listing fees for the year 2021-22 have been paid to both the BSE and the NSE as per the invoices received by the Company.

11. ANNUAL RETURN OF THE COMPANY.

The Annual Return in Form MGT-7 of the Companies (Management and Administration) Rules, 2014 is placed on the website of the Company and can be accessed at http://www.welspuncorp.com under the tab "Who We Are --> Polices, Disclosures, Notices"

12. CONSERVATION OF ENERGY, TECHNOLOGY ABSORPTION AND FOREIGN EXCHANGE EARNINGS AND OUTGO

01. Conservation of energy:

Initiatives taken for conservation of energy, its impact are as under:

Sr. No.	Description of Energy Efficiency Improvement Measure	Energy Savings [kWh/Annum]	Savings [₹ In million/Annum]
At F	Pipe Mill, Anjar		
1	Energy saving through replacement to LED lights, replacement of 3ph Arc welding machine with DC arc welding machine, Cooling tower operation, Shed light time control in LSAW Coating Plants	17,504	0.15
2	Energy saving by providing APFC panel for HF welding, Seam Annealing in ERW plant	18,512	0.16
3	Energy saving through replacement of LED lights, Installation of VFD and replacement of 1.5kw stretching roller motor in Coating Plant	30,310	0.26
4	Energy saving through replacement of Shade LED lights, automation of hydraulic power pack in L-SAW Plant	176,981	1.54
5	Energy saving through optimization usage of first pinch roll motor, Provide inter locking for parallel operation, Hydraulic motor replaced in Spiral-2 Plant	150,380	1.30
6	Energy saving through VT pump replace with lower rating, Cooling pump nozzle replace, Multi-function timers in admin, Gurukul and SP2 GM office ACs in Utility function.	91,439	0.79
	Note: Average Power cost in 21-22 including electricity Duty ₹ 8.7/KWH		
	Sub-Total	485,126	4.2

Sr. No.	Description of Energy Efficiency Improvement Measure	Energy Savings [kWh/Annum]	Savings [₹ In million/Annum]
1	Saving Continue from last year projects	23,255	0.176
2	Installation of 57 no's of 150 W LED High bay fixtures for "Shed Lights" in place of 400 W HPSV Fixtures.	4,032	0.0306
3	Replacement of Conventional street lights with Solar lights of 11 Nos.	652	0.005
4	Replaced 32 nos. 36 watt CFL Tube Lights with 16 nos. 18 W LED Tube lights	415	0.003
5	Installation of VFD for End Beveling main pallet trolley motor 13.75 x 2 nos.	800	0.006
6	Replacement of 400watt HPMV with 250Watt LED at High mast tower light	605	0.0046
	Note- Most of the energy saving projects implemented in		
	Q4 2021-22 , hence more outcome will come in FY 2022-23		
	Sub-Total	29,759	0.2261
At E	Bhopal		
1	Installed DAY/NIGHT sensor to auto switching for outside lights (Coating Yard High Mast)	5,609	0.03
2	Installation of Drive to run 37kw Jet Pressure pump for coating application	10,656	0.08
3	Installed and commissioning of Air Regulator in Mill Plasma Cutting	23,868	0.179
4	Process Cooling Tower Fan Stop during Night duration in winter season.	29,640	0.22
	Sub-Total	69,773	0.509
		<u> </u>	

O2. Technology absorption and Research & Development

A. Innovation.

Automatic Enquiry Management System is made live and it is in use.

Anjar Plant:

- In House Low-cost automation provided at final inspection bed at ERW 16" to measure pipe length which was previously measured manually.
- Plant Changeover parameter data of each project incorporated in SAP.
- Face sealing system successfully executed at Hydro tester machine.
- Provision of power-driven roof ventilators (10000 cfm capacity)-20 nos for Better work conditions in LSAW plant.

Bhopal Plant:

- Energy Management System implemented in Bhopal Plant to analyze the power consumption in plant.
- Automation of Cross Seam Welding done IN-HOUSE. Now cross seam welding can be done by single switch in SP#2.
- 2 Nos of Drives replaced in Mill Main Pinch Roll in SP#2.
- Automatic Conveyor STOP and GO provided at 6 nos. critical station for Human Safety in SP#2.
- UPS system installed in SP#2 to ensure power to save the failure of High Cost Electronics System as our Plant is prone to Power Failure.



B. Research & Development carried out by the Company.

Anjar Plant:

- To improve the CVN toughness value of HF Weld Line, various studies were done and subsequent implementation based on the successful parameters were done.
- Development of online diameter measurement system, the trial has taken and found satisfactory. With more usage further improvement is expected.
- ECP-3 Plant Automation for productivity improvement.
- Development of Pipelines for the transport of Pure Hydrogen/ blended with Natural Gas. Carrying out the tests required for the qualification of pipelines as per ASME B31.12 standard.
- Participating in JIP program on revising the guidelines for Design and Operation of Hydrogen Pipelines.
- Participated in subcommittee in development of Line pipe specification by Bureau of Indian Standards.
- Our company is actively involved in the ASME subcommittee on development of pipelines for Hydrogen transportation.
- R & D being carried out for establishing Welding consumables combination to achieve CVN values at -60° C.
- Prototype HIC & SSC Test vessel @
 1 bar gauge pressure development underway @ NASELAB.
- Development of Sour grade steel for ERW application is being carried out along with M/s Tata steel, one of the leading Indian steel maker.
- Continuous Coil Feeding Line for Spiral Pipes Patent granted and certificate issued to Welspun with European patent no EP2167249A2 on 21st October 2021.

C. Technology Upgradation

Anjar Plant:

- Developed in house facility to perform Straight HAZ Weldability test on plate.
- Installation of new Pipe cut off system at ERW 16" plant to improve plant performance, resulting in enhanced end quality.
- Mill speed enhancement from 6.24 to 6.75 mpm to increase throughout by replacement of V-belt pulley.
- Utility digital dashboard for online monitoring of Air, Co2, LPG, Water consumptions reports and trends analysis.
- ERW 16" Mill process parameters SAP integration & digitalization. ERW 6" Pre-visual station parameters SAP integration.

Bhopal Plant:

- Modification in Hydrotester, End Facer and Final Section to run the plant for 6 Meter pipe production.
- Installation and commissioning of External Blaster-2 at External Coating.
- DFBE system installation and commissioning done for the first time in Bhopal Coating Plant.
- 132 INCH, 25MM pipe produced in the SP#1. Necessary modifications
- Stretching Roller installed and commissioned In House by installation of VFD and Displacement Sensor. This helps to reduce PE Material consumption by speed control of stretching roller by detecting welding seam.

Mandya Plant:

- Plasma Max 200 is replaced by upgraded version of Max 200 Pro at Spiral mill.
- Automation at Cross welding system for speed synchronization of Linear & rotational speed, with reference of

- Pipe Size & Installed Auto Stick Out control system for improvement in weld quality.
- End-facer, F & T-end Pallet: Conventional starter replaced by VFD for smooth control and energy conservation.
- Auto positioning of Offline ODwelding head on "Tab" and Auto welding start function provided.
- Hydro-tester HP Pump-2: Conventional starter replaced by VFD for better control & energy conservation.

D. Process & System Improvement

Anjar Plant:

- Press and Process modification at our Anjar LSAW plant to manage challenging D/T ratio and increase throughput
- De-bottlenecking at ERW 16" to increase throughput by 20%
- Centralized Air network grid establishment for cost optimization & energy saving.
- Completed Automation for Process Improvement provided at ERW 16" Body UT area to transfer pipe to MPI skid, which was manual.
- Sand filtration system installed for ERW 16" Hydrostatic tester machine for machine healthiness.
- Instruments calibration process through SAP.
- Generation of MTC (Material testing certificate) through SAP for IS grade Pipes.
- Reduction in power consumption for idle days.
 - a. Replacement of transparent sheet for reduce power consumption of shade lighting.
 - b. Utilization of robot compressor for idle day.
 - c. Load optimization of pumps of plant utility.

- Installation of PE Dryer at ECP-1 to improve coating quality.
- In House development for Heat input data collection in welding parameter graph.

Bhopal Plant:

- Increase in the productivity of Internal Coating by increasing the speed of the buggy.
- During 18-inch API Project the automatic ratio mixing of Chromate and Phosphorous with DM water. Installed Drive and PLC Program modification done.

Mandya Plant:

- MTC documents extracted & recorded through SAP.
- Calibration traceability system taken through SAP.
- Included IS 3589 Fe450 for specific pipe size 1685.8 mm OD x 12.9mm WT from BIS.
- Plant Illumination improved by installation of LED shed lights.
- Development of "Paper less PDF graph generation" application has been done.
- Auto Synchronization & Auto start up at OD cross welding for consistency in better welding quality.
- Auto weld head position and auto start of OD welding for consistency in better welding quality.
- Water consumption reduced from 8575 ltr to 6551 ltr in FY 2021-22.
- Snubber roller modification at Spiral mill for proper de-coiling and feeding of lower weight coils.
- Strengthening bottom assembly of butt joint system for improve coil joining Process.
 - Coil Car Lifting plate & Guide rod modification for enhancing safety standard during coil movement.



E. Key Initiatives for Future

Anjar Plant:

- Implementation of ESG project (Environment, Social, Governance) (Energy saving by VFD installation, LED lights, power factor improvement).
- Plan to Installation of solar park at Anjar to promote Renewable Energy.
- Development of the software for HSE Management System.
- SAVE WATER conservation project: Process RO & drinking RO reject water utilization for gardening purpose at Anjar Campus-1 plant.

HFW Plant

- o Yield improvement by various initiatives of Internal and External factors.
- o Spectrometer automation to transfer chemical parameters value directly to SAP.
- o Installation of a new Squeeze roll force measurement system to cater to the requirement of some clients like PDO, SAUDI ARAMCO, etc.
- o Centralized operation of the slitting line from one integrated workstation.
- o Automated Pipe diameter measurement system for ERW pipes (Final).
- o ERW-16 Coil UT System up gradation.

Spiral-2 Plant

- o Real-Time measurement of coil width and thickness during uncoiling.
- o Up-gradation of Spiral-2 Anjar Fluoroscopy system.

o Stop & Go assembly installation at Hydro tester (IS) entry and re-routing of hydraulic piping accordingly for smooth movement of large diameter pipe (above 80" OD).

LSAW Plant

- o Pipe Diameter Measurement from inside at final.
- o Automatic Bead Profile, Bead height, and Plate Offset Inspection.
- o Up gradation of Forming Press hydraulic System.
- Up gradation of LSAW Final UT System.
- Yield improvement by various initiatives from process control.
- Hamplemann provision in sample exit bed to eliminate scratches on pipe surface.
- o Provision of pull type limit s/w at left manipulator to detect failure of manipulator chain.
- Machine profibus network converted into profinet to avoid machine breakdowns in expander machines.

Coating Plant

- o Development of facility to External coat 3LPE on induction bends.
- o Development of facility to internal diameter Bend coating.
- o Development of Inspection of internal surface by high resolution camera.
- o Installation of new 500 kW induction heater at ECP-3 for pipe pre-heating before shot blaster.
- o Successfully completed the qualification of our Coating facility by M/s SHELL.

Bhopal Plant:

- Modification in Hydrotester, End Facer and Final Section to run the plant for 6 Meter pipe production.
- Modification in the plant for enhancing it to run the Higher Thickness, Higher Diameter Pipe(132" x 25 mm).

Mandya Plant:

- Water Conservation & Rain Water Harvesting proiect: Initiative taken for installation of rain water harvesting project for usage of rain water in process and gardening purpose.
- Water conservation project Sand Filter Installation for Hydro-tester water re circulation to reduce process wastage.
- Water Conservation RO Drain waste water consumed for Hydrotester process.
- Replacement of Conventional high bay shed Lights with 75 LED Lights.
- Initiative taken for Installation of 17 nos. Solar street lights.
- Initiative taken to replaced 16 nos. 400 watt lights by 250 watt LED for High mast.
- Initiative taken to install 60KW x 2 VFD for Compressors for energy conservation
- Initiative taken for maximize use of LED lights.

Expenditure on R&D

(a) Capital: NIL

(b) Recurring: ₹25.21 Mn

(c) Total: ₹ 25.21 Mn

(d) Total R&D expenditure as а percentage of revenue from

operations: 0.05%

Total Foreign exchange: Used - ₹ 13,139.28 Mn Earned- ₹ 13.281.65 Mn

13. CORPORATE SOCIAL **RESPONSIBILITY** (CSR)

Disclosures as required under Rule 9 of the Companies (Corporate Social Responsibility Policy) Rules, 2014 are annexed to this Report as "Annexure 4".

14. DIRECTORS AND **KEY MANAGERIAL PERSONNEL**

A) Changes in Directors and Key Managerial Personnel

Since the last report, no changes took place in the Board of Directors and Key Managerial Personnel.

accordance with the provisions of the Companies Act, 2013 and the Articles of Association of the Company, Mr. Balkrishan Goenka is retiring by rotation at the forthcoming Annual General Meeting and being eligible, he has been recommended for re-appointment by the Board.

Further, at the recommendation of the Nomination and Remuneration Committee, the Board of Directors of the Company have recommended re-appointment of Mr. Vipul Mathur as the Managing Director and CEO for another term of 5 years from December 1, 2022.

Further at the recommendation of the Nomination and Remuneration Committee and the approval of the shareholders, Mr. Desh Raj Dogra has been re-appointed as an Independent Director of the Company for second term of 4 (four) years w.e.f. February 9, 2022.

Details about the directors beina (re)-appointed are given in the Notice of the forthcoming Annual General Meeting which is being sent to the members along with the Annual Report.

B) Independent Directors

The independent directors have individually declared to the Board that they meet the criteria of independence as provided under Section 149(6) of the Companies Act, 2013 at the beginning of the year and there is no change in the circumstances as on the date of this Report which may affect their status as an independent director.



Your Board confirms that in their opinion the independent directors fulfill the conditions of the independence as prescribed under the SEBI (LODR), 2015 and they are independent of the management. Further, in the opinion of the Board the independent directors, possess requisite expertise, experience and integrity. All the independent directors on the Board

of the Company are registered with the Indian Institute of Corporate Affairs, Manesar, Gurgaon as notified by the Central Government under Section 150(1) of the Companies Act, 2013 and shall undergo online proficiency self-assessment test, as may be applicable, within the time prescribed by the IICA.

The key criteria for independence are mapped as under:

Ke	y Independence Criteria	AM	DRD	KHV	RA
1.	The director must not have been employed by the Company in an executive capacity within the last five years.	✓	✓	√	✓
2.	The director must not accept or have a "Family Member who accepts any payments from the company or any parent or subsidiary of the company in excess of \$60,000 during the current fiscal year", other than those permitted by SEC Rule 4200 Definitions, including i) payments arising solely from investments in the Company's securities; or ii) payments under non-discretionary charitable contribution matching programs. Payments that do not meet these two criteria are disallowed	√	✓	√	√
3.	The director must not be a "Family Member of an individual who is, or during the past three years was employed by the Company or by any parent or subsidiary of the Company as an executive officer.	✓	√	√	✓
4.	The director must not be (and must not be affiliated with a company that is) an adviser or consultant to the Company or a member of the Company's senior management	✓	✓	✓	✓
5.	The director must not be affiliated with a significant customer or supplier of the Company	✓	✓	✓	✓
6.	The director must have no personal services contract(s) with the Company or a member of the Company's senior management	√	✓	√	✓
7.	The director must not be affiliated with a not-for-profit entity that receives significant contributions from the Company	✓	✓	√	✓
8.	The director must not have been a partner or employee of the Company's outside auditor during the past three years	✓	✓	√	✓
9.	The director must not have any other conflict of interest that the board itself determines to mean they cannot be considered independent	✓	✓	✓	✓

C) Formal Annual Evaluation

Background:

The performance evaluation of the Board, its committees and individual directors was conducted by the entire Board (excluding the Director being evaluated) on the basis of a structured questionnaire which was prepared after taking into consideration inputs received from the Directors covering various aspects of the Board's functioning viz. adequacy of the composition of the Board and its Committees, time spent by each of the directors; accomplishment of specific responsibilities and expertise; conflict of interest; integrity of the Director; active participation and contribution during discussions and governance.

Mode of evaluation:

Assessment is conducted through a structured questionnaire. Each question contains a scale of 0 to 3. The Company has developed an in-house digital platform to facilitate confidential responses to a structured questionnaire. All the directors participated in the evaluation process.

For the financial year 2021-22 the annual performance evaluation was carried out by the Independent Directors, Nomination and Remuneration Committee and the Board, which included evaluation of the Board, Independent Directors, Non-independent Directors, Executive Directors, Chairman, Committees of the Board, Quantity, Quality and Timeliness of Information to the Board.

Results:

The evaluation results were discussed at the meeting of Board of Directors, Nomination & Remuneration Committee and the Independent Directors meeting. The Directors were satisfied with the overall corporate governance standards, Board performance and effectiveness. The results are summarized below:

	Ke	y parameters	No. of evaluation parameters	Score %
Board of	•	Board structure and composition	20	91%
Directors		Board meeting practices (agenda, frequency, duration)		
		Functions of the Board (Strategic direction etc.)		
		Quantity, quality & timeliness of information		
		Board culture and effectiveness		
		Functioning of Board Committees		
		Director induction and development programs		
Board Committees	•	Composition, roles & responsibilities and effectiveness of the committee	7-10	86-96%
	•	Meeting structure and information flow		
		Contributions to Board decisions		
Independent	•	Independence from company (no conflict of interest)	8	84-94%
directors	•	Independent views and judgement		
	•	Objective contribution to the Board deliberations		
Chairperson	•	Promote effective decision-making	6	97%
	•	Encourage high quality of constructive debate		
	•	Open-minded and listening to the members		
	•	Effectively dealing with dissent and work constructively towards consensus		
		Shareholders' interest supreme while taking decisions.		
Executive	•	Relevant industry experience	9	93%
Directors	•	Performance vis-à-vis business plan		
	•	Capabilities to deal with challenging situations		
		Established leadership position		
	•	Development of expertise and general competence of people under him		
Non- executive	•	Contribution to the Board discussions with his/her expertise and experience	8	90-98%
non- independent director	•	Depth of understanding about the business model and the industry		



Board of Directors

Parameters with high performance scores:

- Well informed decisions with clear insight in to the Company's business
- Adequate allocation of meeting time on management presentation and discussion
- Independent Directors were facilitated to freely participate and express their views.
- Sensitive to the interest of all stakeholders, including minority shareholders, and has adequate mechanism to communicate with them

- Key suggestions / focus areas:
- Re-visiting the Board and the Committee evaluation questionnaire to increase the depth to identify gaps in the system, more focus on ESG and taking care of change in the business and regulatory framework (Action Plan - Undertaking external bench-marking, engagement of experts and revising the evaluation questionnaire).
- Re-assess Board composition and diversity with the objective of further strengthening the Board by inducting domain specialists in the new business areas of the Company (Action Plan-Develop long term Board succession plan considering diversity, domain expertise).
- Efforts should be made by all the directors to attend the meetings of the Board and Committees regularly (Action Plan - Fixing adhering to the Annual calendar for Board and Committee meetings).

Board Committees

Parameters with high performance scores:

- Size, composition and diversity of each committee
- Strong oversight on financial reporting process, internal financial controls, compliance with related party transactions regulations, whistle blower & vigil mechanism and reporting to Board on key control gaps
- Performance monitoring of subsidiaries
- Effective process of selection of new directors and well-defined board evaluation framework
- Adequacy of information and effective monitoring of security transfer system
- Monitoring of actions taken on key issues
- Discussion on emerging issues and risks
- Effective Communication between the Committees and the executives to discuss the issues within the Committee's scope

Key focus areas for next year:

- Review the process for evaluation of ESG risks and opportunities that may materially affect the Company's Enterprise Risk Management (ERM) Program need to be strengthen (**Action Plan** Strengthen the process for review and evaluation of ESG risks and opportunities)
- Review the process evaluating the Company's risk appetite and specific risk tolerance levels in conjunction with strategic objectives (Action Plan- Focussed discussion on the Company's risk appetite and specific risk tolerance levels in conjunction with strategic objectives

Key actions taken as a result of previous year's evaluation:

- More training opportunities were provided to the independent directors on the emerging issues.
- Time allocation between the agenda items to strive balance.
- The Composition of the Board of subsidiaries formed / acquired for new businesses have been reconstituted considering the long term objectives.
- Key insights on strategic agenda items are provided well in advance.
- Revised Whistle Blower Policy and Vigil Mechanism implemented.
- Revised the process for appointment and remuneration of KMP and SMP.

D) Committees of the Board of Directors

Information on the Audit Committee, the Nomination and Remuneration Committee, the Stakeholders' Relationship, Share Transfer and Investor Grievance Committee, the Risk Management Committee and the ESG & CSR Committee (erstwhile Corporate Social Responsibility Committee) and meetings of those committees held during the year under Report is given in the "Corporate Governance Report" annexed to the Annual Report as "Annexure 5".

15. PARTICULARS OF OUTSTANDING LOANS, GUARANTEES AND INVESTMENTS UNDER SECTION 186 ARE AS UNDER:

(₹ in Mn)

				,
Name of the Entity / beneficiary	Investment	Joint Bonds	Corporate Guarantee	Loans
Welspun Pipes Inc.	0.44			
Welspun Tradings Limited	50.22			
Welspun Captive Power Generation Limited	765.79			
Welspun Mauritius Holdings Limited*	298.46			
Welspun Wasco Coatings Private Limited (provision made)	254.65		86.70	247.01
Welspun Metallics Limited	2,981.94	2,832.60	5,750.00	2,490.78
Welspun DI Pipes Limited	2,095.68	4,676.40	7,500.00	
Welassure Services Limited	1.16			
Welspun Global Services Limited	0.02			
Welspun Mahatva Plastic Products And Building Materials Private Limited	4,010.10			
Anjar TMT Steel Private Limited	448.25		1,500.00	
Welspun Specialty Solutions Limited	2,836.50		2,123.60	886.34

^{*} Investment carried at fair value through profit and loss.

Justification for providing loans / guarantee / investment.

The corporate guarantees were given to secure credit facilities availed by the subsidiaries / joint ventures of your Company, to guarantee export obligations of the subsidiaries / joint ventures to the custom authorities and to guarantee performance of the subsidiaries of the Company.

The Long-term investments are made only in subsidiaries, joint-ventures and associate companies for business expansion, business transformation as per the object clause in the Memorandum of the Company.

16. PARTICULARS OF CONTRACTS OR ARRANGEMENTS WITH RELATED PARTIES

All related party transactions that were entered into during the year under Report were on an arm's length basis and were in the ordinary course of business. There were no materially significant related party transactions undertaken by the Company with Promoters, Directors, Key Managerial Personnel or other designated persons which might have a potential conflict with the interest of the Company at large.

The Company's policy on Related Party Transactions as approved by the Board is uploaded on the Company's website at "http://www.welspuncorp.com" under the tab "Who We Are --> Polices, Disclosures, Notices".

Save and except as disclosed in the financial statements, none of the Directors or Key Managerial Personnel had any pecuniary relationships or transactions vis-à-vis the Company.

Accordingly, the disclosure of related party transactions as required under Section 134(3)(h) of the Act in Form AOC-2 is not applicable to the Company for financial year 2021-22 and hence does not form part of this report. Details of related party transactions entered into by the Company, in terms of Ind AS-24 have been disclosed in the Note No. 42 of the standalone financial statements.

17. MANAGERIAL REMUNERATION

a. Details of the ratio of the remuneration of each director to the median employee's remuneration and other details as required pursuant to Rule 5(1)



of the Companies (Appointment and Remuneration of Managerial Personnel) Rules, 2014.

Non-executive, independent directors are paid sitting fees at a fixed rate per meeting of the Board or the Committee attended by them and as such the same cannot compared with the remuneration to the employees.

(i) The ratio of the remuneration of each director to the median remuneration of the employees of the Company for the financial year:

Director's name	For the period	Ratio with reference to median remuneration of the employees
Mr. Vipul Mathur	01.04.2021 to 31.03.2022	164.5

- (ii) The percentage increase in remuneration of each director, Chief Financial Officer, Chief Executive Officer, Company Secretary or Manager, if any, in the financial year ended March 31, 2022: Managing Director & CEO: 34%, CFO:39% and CS: 31%, since the previous year numbers were reduced due to Covid pandemic related reduction.
- (iii) The percentage increase in the median remuneration of employees in the financial year: 4.4%.
- (iv) The number of permanent employees on the rolls of the Company: 1,714.
- (v) Variations in the market capitalization of the Company, price earnings ratio as at the closing date of the current financial year and previous financial year and percentage increase over decrease in the market quotations of the

shares of the company in comparison to the rate at which the Company came out with the last public offer in case of listed companies, and in case of unlisted companies, the variations in the net worth of the Company as at the close of the current financial year and previous financial year:

The market cap of the Company increased from ₹ 36,093.36 Mn to ₹ 43,682.93 Mn after taking in to consideration the buyback of equity shares and allotment under ESOP Scheme during the financial year. The P/E ratio changed from 3.61 times to 9.1 times. The share price increased by 1,071.80% in comparison to the rate at which the Company came out with the public issue in February, 1997 (after taking in to consideration the reorganization of share capital done in March, 2005 but without considering other corporate actions not resulting in to any material change in the share capital).

- (vi) Average percentage increase /(decrease) already made in the salaries of employees other than the managerial personnel in the last financial year and its comparison with the percentage increase/ (decrease) in the managerial remuneration and justification thereof and point out if there are any exceptional circumstances for increase in the managerial remuneration: Aggregate remuneration of employees excluding KMP increased by 14.8%. Change in the remuneration of the KMP increased by 34.4%.
- (vii) The key parameters for any variable component of remuneration availed by the directors:
 - 1) Cash PAT
 - 2) Operating Cash-Flow
 - 3) Gross Debt
 - 4) ESG Goals

Details of the top ten employees in terms of remuneration drawn and the name of every other employee as required pursuant to Rule 5(2) of the Companies (Appointment and Remuneration of Managerial Personnel) Rules, 2014 is as under: . O

Name	Designation	DOB (mm/dd/ yyyy)	Age	Joining Date (mm/ dd/yyyy)	Remuneration FY 21-22	Previous Company	Qualification	Nature of Employment	% Of Equity Shares held in the Company	Relative of any Director/ Manager of the Company
Vipul Mathur	Managing Director & CEO	3/21/1970	52	2/2/2001	59,004,022	Man Industries (India) Ltd	MBA	Permanent	Negligible	o Z
Godfrey John	Director#	8/30/1965	26	6/11/2012	28,945,528	Ferro Tech India Pvt. Ltd.	MBA	Permanent	Negligible	O Z
Percy Birdy	President	1/22/1968	54	6/11/2018	17,976,000	Allanasons Group	CA	Permanent	Ξ Ż	O Z
Tribhuwan Singh Kathayat	President	1/10/1971	5	6/20/1996	14,683,214	Jindal Organization	BSC/DME/ MBA	Permanent	Negligible	O Z
Suresh Chander Darak	President	1/2/1968	54	1/2/2008	11,943,507	Reliance Industries Ltd.	B. Com/ DITM	Permanent	Ξ Z	o Z
Navin Agarwal	Senior Vice President	1/1/1972	20	6/2/2008	11,930,352	Mahindra & Mahindra Ltd.	PGDBM Finance/B. Com (Hons)	Permanent	ΞZ	O Z
Atul Trivedi	Senior Vice President	1/3/1974	48	5/14/2007	11,180,743	Tata Consultancy	CA	Permanent	Ē	ON.
Manish Pathak	President	1/20/1968	54	6/26/2008	11,028,623	Man Industries (India) Ltd	BE Mech	Permanent	Ξ Z	O Z
Gaurav Merchant	Vice President	9/11/1973	48	1/15/2014	9,823,021	Essar Steel Limited	B. Com/MBA	Permanent	Ē	O Z
Rupak Ghosh	Senior Vice President	10/17/1969	52	10/29/2007	9,736,501	Blue Star Limited	ICWA/ CA	Permanent	Ē	O Z
Nitin Agarwal	Vice President	2/6/1983	39	4/20/2007	9,604,936	Welspun Tubular LLC	MBA/PGDM	Permanent	Ē	O Z
Anil Nimbargi	Senior Vice President	10/13/1965	56	9/9/2009	8,570,519	ı	B.sc + MBA	Permanent	ΞZ	ON.
Bidisha Banerjee	Vice President	1/18/1980	42	7/9/2018	8,113,126	Future Group	MBA	Permanent	Ē	O Z
Nitin Goyal*	Vice President	12/24/1981	40	1/24/2022	2,025,000	Ernst & Young	B.Com(Hons)+ ICWA+CA+ LLB+DISA	Permanent	Ξ Ż	o Z
Harishchandra Gupta	Senior Vice President	2/5/1966	56	4/7/2007	7,842,866	Idea cellular Ltd.	M. Com/ LLB/ MBA	Permanent	Ξ̈	ON

Employed for a part of the year.

[#] Not on the board of the Company.



- c. Managing Director of the Company was not in receipt of any commission from the Company and at the same time, remuneration or commission from the Company's Subsidiary Company.
- d. Particulars of remuneration to the executive directors including the details of remuneration paid/payable to the executive directors for the financial year 2021-22 are as under:

	Name of the Director	Salary & Allowance	Perqui- sites		Service Contract/ Tenure	performance linked incentives	Notice Period	Severance Fees	Stock Option	Pension
1	Mr. Vipul Mathur	₹ 58.75 Mn^	Nil	Nil	5 years	Nil	1 month	Nil	Refer note below	Nil

[^] In addition to salary & allowance, entitled for other benefits as per the Company's policy.

Note: 1,500,000 Employee Stock Options granted during FY 2018-19 at an exercise price of ` 100 per option and can be exercised as per the vesting schedule given under the Welspun Employee Stock Option Plan which is 30%, 35% and 35% each year, from the end of 1st year from the grant date. No ESOPs exercised so far.

Mr. Balkrishan Goenka, Non-Executive Chairman was paid Commission of ₹ 52.92 Mn (Gross) i.e. @1% of the Net Profits (standalone) for the Financial Year 2020-21 in terms of the approval granted by the members of the Company at the 26th Annual General Meeting held on August 31, 2021. The Commission payable @1% of the Net Profits (Consolidated) for the financial year 2021-22 is ₹ 30.67 Mn.

No remuneration or perquisite was paid to, and no service contract was entered into with, or stock options granted to any non-executive director, but the sitting fees were paid / payable to the following directors for attending meetings of Board / Committees of the Board and General Meetings. Only Letter of Appointment were issued to the independent directors.

	Name of the Director	(₹)
1	Ms. Amita Misra	1,770,000
2	Mr. Desh Raj Dogra	2,136,000
3	Mr. K. H. Viswanathan	3,838,000
4	Ms. Revathy Ashok	1,628,000
	Total to Non-Executive Directors	9,372,000

The above mentioned sitting fee paid / payable to the non-executive directors was within the limits prescribed under the Companies Act, 2013 for payment of sitting fees. Hence prior approval of the members as stipulated under Regulation 17(6) of the SEBI (Listing Obligations and Disclosure Requirements) Regulations, 2015 was not required.

18. SHAREHOLDING OF THE DIRECTORS OF THE COMPANY AS ON MARCH 31, 2022

For detail of shareholding of the directors, refer to the "Corporate Governance Report" annexed to this Report.

Except as mentioned in the "Corporate Governance Report", none of the other directors hold any shares or convertible securities in the Company.

19. CORPORATE GOVERNANCE CERTIFICATE

The Compliance certificate obtained from M/s. Mihen Halani & Associates, Practicing Company Secretary regarding compliance of conditions of corporate governance as stipulated under Chapter IV read with relevant Schedule to the SEBI (Listing Obligations and Disclosure Requirements) Regulations, 2015 is annexed with this Report.

20. RISK MANAGEMENT POLICY

With its fast and continuous expansion in different areas of businesses across the globe, the Company is exposed to a plethora of risks which may adversely impact growth and profitability. The Company recognizes that risk management is of concern to all levels of the businesses and requires a structured risk management policy and processes involving all personnel. With this objective, the Company had formulated structured Risk Management Policy thereby to effectively address those risks such as, strategic, business, regulatory and operational risks, including cyber security & Data Privacy risks. The Policy envisages identification of risks by each business segment and location, together with the impact that these may have on the business objectives. It also provides a mechanism for categorization of risks into Low, Medium and High according to the severity of risks. The risks identified are reviewed by a committee of the Managing Director & CEO of the Company and the relevant senior executives and the appropriate actions for mitigation of risks are advised; the risk profile is updated on the basis of change in the business environment. The Risk Management Committee, periodically reviews the risk management process, risks and mitigation plans and provide appropriate advise in the improvement areas, if any, identified during the review.

For the key business risks identified by the Company, please refer to the Management Discussion and Analysis annexed to this Report.

21. FAMILIARIZATION PROGRAM FOR INDEPENDENT DIRECTORS

The details of familiarization program (for independent directors) are disclosed on the Company's website and a web link thereto is "http://www.welspuncorp.com" under the tab "Who We Are --> Polices, Disclosures, Notices".

During the reporting year, on a cumulative basis, the independent directors spent 74 (approx) hours on several familiarization program. During the year, the Company also conducted separate sessions on ESG familiarization, new business familiarization for directors as part of the committee meetings.

22. CODE OF CONDUCT

The Company has a Code of Conduct for the Board members and Senior Management Personnel. A copy of the Code has been put for information of all the members of the Board and management personnel on the Company's website "http://www.welspuncorp.com" under the tab "Who We Are --> Polices, Disclosures, Notices".

All the members of the Board and the Senior Management Personnel have affirmed compliance with the same.

A declaration signed by the Managing Director & CEO of the Company is given below:

I hereby confirm that the Company has obtained from all the members of the Board and the Senior Management Personnel, affirmation that they have complied with the Code of Conduct for the financial year 2021-22.

Sd/-

Vipul Mathur

Managing Director& CEO DIN: 07990476

23. MISCELLANEOUS DISCLOSURES

Except as mentioned in this Report with respect to acquisitions of special purpose vehicles for organic / inorganic growth of the businesses under the objects of the Company, during the year under Report, there was no change in the general nature of business of your Company.

Except as mentioned in this Report, no material change or commitment has occurred which would have affected the financial position of your Company between the end of the financial year of your Company to which the financial statements relate and the date of the Report.

No significant and material order was passed by the regulators or courts or tribunals which would have impacted the going concern status and your Company's operations in future.

There are no proceedings, either filed by the Company or filed against the Company, pending under the Insolvency and Bankruptcy Code, 2016 as amended, before the National Company Tribunal or other Courts as at the end of the Financial Year 2021-22.

Your Company has not made any provision of money for the purchase of, or subscription for, shares in your Company, to be held by or for the benefit of the employees of your Company and hence the disclosure as required under Rule 16(4) of the Companies (Share Capital and Debentures) Rules, 2014 is not required.

The Board of Directors affirms that the Directors have devised proper systems to ensure compliance with the provisions of all applicable Secretarial Standards issued by the Institute of Companies Secretaries of India and that such systems are adequate and operating effectively. The Company has complied with the applicable Secretarial Standards.

The Company has complied with provisions relating to the constitution of Internal Complaints Committee under the Sexual Harassment of Women at Workplace (Prevention, Prohibition and Redressal) Act, 2013. The ICC comprises of internal as well external members.

Disclosure of number of complaints filed, disposed of and pending in relation to the Sexual Harassment of Women at Workplace (Prevention, Prohibition and Redressal) Act, 2013 as on the end of the financial year under Report are as under:

- > number of complaints filed during the financial year Nil
- > number of complaints disposed of during the financial year : N/A
- number of complaints pending as on end of the financial year Nil

24. DIRECTORS' RESPONSIBILITY STATEMENT

Pursuant to Sections 134(3)(c) & 134(5) of the Companies Act, 2013, your directors hereby confirm that:



- in the preparation of the annual accounts, the applicable accounting standards had been followed along with proper explanation relating to material departures;
- b. the directors had selected such accounting policies and applied them consistently and made judgments and estimates that are reasonable and prudent so as to give a true and fair view of the state of affairs of the Company at the end of the financial year and of the profit and loss of the Company for that period;
- the directors had taken proper and sufficient care for the maintenance of adequate accounting records in accordance with the provisions of the Companies Act, 2013 for safeguarding the assets of the Company and for preventing and detecting fraud and other irregularities;
- d. the directors had prepared the annual accounts on a going concern basis;
- e. being a listed company, the directors had laid down internal financial controls to be followed by the Company and that such

- internal financial controls are adequate and were operating effectively; and
- f. the directors had devised proper systems to ensure compliance with the provisions of all applicable laws and that such systems were adequate and operating effectively.

ACKNOWLEDGEMENTS

Your directors express their deep sense of gratitude to all stakeholder, bankers, business associates, contractors, customers, employees, government authorities, joint venture partners, suppliers for the support received from them during the year and look forward to their continued assistance in future.

For and on behalf of the Board of Directors

Vipul MathurBalkrishan GoenkaManaging Director & CEOChairmanDIN: 07990476DIN: 00270175

Date: May 27, 2022 Place: Mumbai

ANNEXURE 1

Welspun Corp Limited's Dividend Distribution Policy

1. REGULATORY FRAMEWORK

The Securities Exchange Board of India ("SEBI") on July 8, 2016 inserted Regulation 43A in SEBI (Listing Obligations and Disclosure Requirements) Regulations, 2015, which requires top five hundred listed companies (based on market capitalization of every financial year) to formulate a Dividend Distribution Policy.

Welspun Corp Limited ("Company") being one of the top five hundred listed companies as per the market capitalization as on the last day of the immediately preceding financial year, frames this policy to comply with the requirements of the SEBI (Listing Obligations and Disclosure Requirements) Regulations, 2015.

2. OBJECTIVE & PHILOSOPHY

The objective of this Policy is to provide predictability of dividend to the investors and at the same time to enable them to plan for utilization of their income and to ensure the right balance between the quantum of dividend paid and amount of profits retained in the business for various purposes. Through this Policy, the Company would endeavor to maintain a consistent approach to dividend pay-out plans, subject to the applicable laws and conditions.

The philosophy of the Company is to maximize the shareholders' wealth in the Company through various means. The focus will continue to be on sustainable returns, through an appropriate capital strategy for both medium term and longer term value creation. Accordingly, the Board would continue to adopt a progressive and dynamic dividend policy, ensuring the immediate as well as long term needs of the business.

3. DIVIDENDDECLARATION-CIRCUMSTANCES AND FINANCIAL PARAMETERS.

The Board will consider present situation of the Company, internal and external factors influencing performance of the Company, its strategy and business plan for the future. After considering such factors, the Board will endeavor to achieve distributing upto 25% of Profit After Tax for a financial year, on standalone basis, with equity shareholders (including by way of dividend and Dividend Distribution Tax thereon).

The shareholders may expect dividend in following circumstances:

- a. The Board will assess the Company's financial requirement, including present and future organic and inorganic growth opportunities and other relevant factors.
- b. In the circumstances where no material event has occurred affecting the long term business stability of the Company.
- No event has happened which may have long term material effect on the business of the Company.

In such circumstances, dividend may be recommended or declared at the discretion of the Board.

Any deviation from the Policy may be disclosed in the Directors' Report to the Shareholders.

In the event of inadequacy or absence of profits in any year, the Company may declare dividend out of free reserves subject to the fulfillment of the conditions prescribed under applicable laws and in compliance with the terms of sanction from the Banks / Financial Institutions.

4. FACTORS FOR DETERMINING DIVIDEND

In determining the Company's dividend payout, the Board of Directors would consider a variety of factors, including:

Α.	Internal Factors	В.	External Factors
i)	Stability / trends of earnings	i)	Prevailing legal requirements, tax rules, Government policies, Statutory conditions or restrictions as may be provided under applicable laws
ii)	Liquidity of funds	ii)	State of the industry or economy of the country
iii)	Need for additional capital	iii)	Capital market scenario
iv)	Acquisitions and/or any other potential strategic action	iv)	Financial covenants stipulated by the lenders



Α.	Internal Factors	B.	External Factors				
v)	Expansion of business	V)	Covenants in agreement with shareholding group(s)				
vi)	Past dividend trends						
vii)	Dividend type and time of its payment						

5. PARAMETERS WITH REGARDS TO VARIOUS CLASSES OF SHARES

The Company shall first declare dividend on outstanding preference shares, if any, at the rate of dividend fixed at the time of issue of preference shares and thereafter, the dividend would be declared on equity shares.

6. UTILIZATION OF RETAINED EARNINGS

The earnings retained by the Company after distribution of dividend to the members may be used, inter alia, to:-

- a. Maintain existing operations;
- b. Acquisitions, expansion or diversification;
- c. Funding organic and inorganic growth;
- d. Short-term investment in risk-free instruments with moderate returns;
- e. Repayment of borrowings;
- f. Meet contingent and other liabilities;
- g. Issue of Bonus Shares;
- h. Buyback of securities;
- i. Investment in Subsidiaries;
- j. Research and Development;
- k. Innovation;
- I. Acquisition of Intellectual Property Rights;
- m. Any other purpose as the Board may deem appropriate in the best interest of the Company.

7. AMENDMENTS / MODIFICATIONS

- This Policy would be subject to revision/ amendment in accordance with the guidelines as may be issued by Ministry of Corporate Affairs, Securities Exchange Board of India or such other regulatory authority as may be authorized, from time to time, on the subject matter.
- 2. The Company reserves its right to alter, modify, add, delete or amend any of the provisions of this Policy.
- 3. In case of any amendment(s), clarification(s), circular(s) etc. issued by the relevant authorities, not being consistent with the provisions laid down under this Policy, then such amendment(s), clarification(s), circular(s) etc. shall prevail upon the provisions hereunder and this Policy shall stand amended accordingly from the effective date as laid down under such amendment(s), clarification(s), circular(s) etc.
- 4. Any difficulty or ambiguity in this Policy will be resolved by the Board of Directors in line with the broad intent of this Policy. The Board may also establish further rules and procedures, from time to time, to give effect to the intent of this Policy and further the objective of good corporate governance.
- 5. When the Company proposes to declare dividend on the basis of parameters other than what is mentioned in the Policy or proposes to change its dividend distribution policy, the same along with the rationale shall be disclosed.

Approved & adopted by the Board of Directors at its meeting held on May 8, 2017.

ANNEXURE 2

Form AOC-I

(Pursuant to first proviso to sub-section (3) of section 129 read with Rule 5 of Companies (Accounts) Rules, 2014)

Statement containing salient features of the financial statement of subsidiaries/associate companies/joint ventures

(Information in respect of each subsidiary to be presented with amounts in Rupees in million)

	SI. No.	1	2	3	4
	Name of the subsidiary	Welspun Tradings Limited	Welspun Mauritius Holdings Limited	Welspun Pipes Inc.(see note 3)	Welspun Specialty Solutions Limited
1.	The date since when subsidiary was acquired	30.03.2010	19.04.2010	16.08.2006	16.03.2022
2.	Reporting period for the subsidiary concerned, if different from the holding company's reporting period :	N.A.	N.A.	N.A.	N.A.
3.	Reporting currency and Exchange rate as on the last date of the relevant Financial year in the case of foreign subsidiaries.:	INR	USD*	USD*	INR
4.	Share capital :	50.13	8.60	0.00	3,180.53
5.	Reserves & surplus:	866.16	96.74	10,905.19	(3,105.26)
6.	Total assets :	2,247.13	3,037.37	12,466.48	3,724.48
7.	Total Liabilities :	1,330.84	2,932.04	1,561.29	3,649.21
8.	Investments@:	85.28	NIL	873.42	NIL
9.	Turnover	1,623.52	NIL	11,452.70	1,632.94
10.	Profit/ (Loss) before taxation :	53.02	3,301.67	1,120.64	(307.85)
11.	Provision for taxation:	13.98	(806.46)	278.58	-
12.	Profit/ (Loss) after taxation:	39.04	2,495.26	842.06	(307.85)
13.	Proposed Dividend:	NIL	NIL	NIL	NIL
14.	% of shareholding	100%	89.98%	100%	50.03%

*USD

@ Excluding investments in subsidiaries.

Closing Rate USD 1= 75.793 INR

Average Rate USD 1= 74.488 INR

- 1. Names of subsidiaries or associates which are yet to commence operations:
 - a) Welspun Metallics Limited
 - b) Welspun DI Pipes Limited
 - c) Mahatva Plastic Products and Building Materials Private Limited
 - d) Anjar TMT Steel Private Limited
- 2. Names of subsidiaries which have been liquidated or sold during the year Nil
- 3. Includes performance of step down subsidiaries viz. Welspun Tubular LLC and Welspun Global Trade LLC.



SI.	No.	1	2	
Na	me of the joint ventures	East Pipes Integrated Company for Industry (formerly known as Welspun Middle East Pipes Company)#	Welspun Wasco Coatings Private Limited	
1.	Latest audited Balance Sheet date	31.03.2022	31.03.2022	
2.	Date on which the Associate or Joint Venture was associated or Acquired	17.10.2010	30.09.2015	
3.	Shares of Associate/Joint Ventures held by the company on the year end			
	Numbers of Shares	7,351,470	25,465,014	
	Amount of Investments	1,724.92	254.65	
	Extend of Holding %	35.01%	51.00%	
4.	Description of how there is significant influence	NA	NA	
5.	Reason why the associate/joint venture is not consolidated	NA	NA	
6.	Net worth attributable to Shareholding as per latest audited Balance Sheet	10,408.47	(406.83)	
7.	Profit / (Loss) for the year			
	Considered in Consolidation	(57.20)	0	
	Not Considered in Consolidation	(7.26)	(322.20)	

Reporting currency #SAR

Closing Rate SAR 1=20.211 INR

Average Rate SAR 1= 19.863 INR

For and on behalf of the Board

Vipul Mathur

Managing Director & CEO

DIN: 07990476

Percy Birdy

Chief Financial Officer

Balkrishan Goenka

Chairman

DIN: 00270175

Pradeep Joshi

Company Secretary

FCS-4959

Mumbai, May 27, 2022

MIHEN HALANI & ASSOCIATES

PRACTICING COMPANY SECRETARIES

A-501/L, Jaswanti Allied Business Centre, Next to Hotel Khwaishh Presidency, Kachpada, Ramchandra Lane Extn. Road, Malad (West), Mumbai - 400 064

■: 022 - 6236 0279 ■: mihenhalani@gmail.com

FORM No. MR-3

SECRETARIAL AUDIT REPORT

for the Financial Year ended March 31, 2022

[Pursuant to section 204(1) of the Companies Act, 2013 and rule No. 9 of the Companies (Appointment and Remuneration of Managerial Personnel) Rules, 2014]

To.

The Members,

WELSPUN CORP LIMITED

CIN: L27100GJ1995PLC025609 Welspun City, Village Versamedi, Taluka - Anjar, Dist. Kutch, Gujarat - 370 110.

We have conducted the secretarial audit of the compliance of applicable statutory provisions and the adherence to good corporate practices by WELSPUN CORP LIMITED ("the Company") Secretarial Audit was conducted in a manner that provided us a reasonable basis for evaluating the corporate conducts/statutory compliances and expressing our opinion thereon.

Based on our verification of the Company's books, papers, minute books, forms and returns filed and other records maintained by the Company and also the information provided by the Company, its officers, agents and authorized representatives during the conduct of secretarial audit, we hereby report that in our opinion, the Company has, during the audit period covering the financial year ended on March 31, 2022, (the "Audit Period") complied with the statutory provisions listed hereunder and also that the Company has proper Board processes and compliance-mechanism in place to the extent, in the manner and subject to the reporting made hereinafter:

We have examined the books, papers, minute books, forms and returns filed and other records maintained by the Company for the financial year ended on March 31, 2022 according to the provisions of:

- i. The Companies Act, 2013 ("the Act") and the rules made there under;
- ii. The Securities Contracts (Regulation) Act, 1956 ("SCRA") and the Rules made thereunder;
- iii. The Depositories Act, 2018 and the Regulations and Bye-laws framed there under;

- iv. Foreign Exchange Management Act, 1999 and the rules and regulations made thereunder to the extent of Foreign Direct Investment, Overseas Direct Investment and External Commercial Borrowings (Overseas Direct Investment and External Commercial Borrowings are not applicable to the Company during the Audit period);
- 7. The following Regulations and Guidelines prescribed under the Securities and Exchange Board of India Act, 1992 ("SEBI Act");
 - a) The Securities and Exchange Board of India (Substantial Acquisition of Shares and Takeovers) Regulations, 2011;
 - b) The Securities and Exchange Board of India (Listing Obligations and Disclosure Requirements) Regulations, 2015;
 - The Securities and Exchange Board of India (Prohibition of Insider Trading) Regulations, 2015;
 - d) The Securities and Exchange Board of India (Issue of Capital and Disclosure Requirements) Regulations, 2018;
 - e) Securities and Exchange Board of India (Share Based Employee Benefits and Sweat Equity) Regulations, 2021;
 - f) The Securities and Exchange Board of India (Issue and Listing Of Non-Convertible Securities) Regulations, 2021;
 - g) The Securities and Exchange Board of India (Registrars to an Issue and Share Transfer Agents) Regulations, 1993 regarding the Companies Act and dealing with client;
 - h) The Securities and Exchange Board of India (Delisting of Equity Shares) Regulations, 2021
 Not Applicable to the Company during the Audit Period: and



- The Securities and Exchange Board of India (Buyback of Securities) Regulations, 2018 -Not Applicable to the Company during the Audit Period;
- vi. We have relied on the representations made by the Company and its officers for systems and mechanism formed by the Company for compliances under other various applicable Acts, Laws, Rules and Regulations to the Company

We have also examined compliance with the applicable clauses of following:

- (i) the Secretarial Standards issued by The Institute of Company Secretaries of India ("ICSI");
- (ii) SEBI (Listing Obligations and Disclosure Requirements) Regulations, 2015.

To the best of our knowledge and belief, during the period under review, the Company has generally complied with the provisions of the Act, Rules, Regulations, Guidelines, Standards, etc. mentioned above.

We further report that:

- a) During the year under review, the Board of Directors of the Company was duly constituted with proper balance of Executive Directors, Non-Executive Directors and Independent Directors.
 - The committee of the Board is duly constituted. The changes in the composition of the Board of Directors that took place during the period under review were carried out in compliance with the provisions of the Act.
- b) Adequate notice is given to all directors to schedule the Board Meetings and Committee Meetings, agenda and notes on agenda were sent at least seven days in advance or with due consents for shorter notice from the directors and adequate system exists for seeking and obtaining further information and clarifications on the agenda items before the meeting and for meaningful participation at the meeting.
- c) Majority decision is carried through while the dissenting members' views are captured and recorded as part of the minutes, wherever applicable.

We further report that there are adequate systems and processes in the Company commensurate with the size and operations of the Company to monitor and ensure compliance with applicable laws, rules, regulations and guidelines.

We further report that during the audit period, the following event/action has taken place having a major bearing on the Company's affairs in pursuance of the above referred laws, rules, regulations, guidelines, standards, etc. referred to above;

- The Company has issued and allotted 200 (Two Hundred Only) Unsecured, Rated, Listed, Taxable, Redeemable, Non-Convertible Debentures of Face Value of ₹ 10,00,000 each (Rupees Ten Lakh only) each aggregating to ₹ 2,00,000,000/- (Rupees Twenty Crores Only) having a coupon rate of 7.90% p.a. and redeemable at par at the end of 15 Years on a private placement basis;
- The Company has issued and allotted 65,000 equity shares of ₹ 5/- each fully paid-up at a price of ₹ 100 per shares (including Premium of ₹ 95 per share) under Welspun Employee Stock Option Plan;
- The Company has issued and allotted 200 (Two Hundred Only) Unsecured, Rated, Listed, Taxable, Redeemable, Non-Convertible Debentures of Face Value of ₹ 10,00,000 each (Rupees Ten Lakh only) each aggregating to ₹ 2,00,000,000/- (Rupees Twenty Crores Only) having a coupon rate of 7.90% p.a. and redeemable at par at the end of 15 Years on a private placement basis;
- The Board of Directors of the Company in their meeting held on June 28, 2021 has considered and approved the draft Scheme of Arrangement Providing for Transfer and Vesting of the Demerged Undertaking of Welspun Steel Limited ("Demerged Company") into Welspun Corp Limited ("Resulting Company") and their Respective Shareholders ("Scheme");
- The Company has altered Main Object Clauses [substituting existing clause(s) and adding new objects] of Memorandum of Association vide Special Resolution by the members at the Extra Ordinary General Meeting held on August 05, 2021;
- The Company has declared and paid final dividend
 @ 100% (i.e. ₹ 5 per share) on Equity Shares for the
 F.Y. ended March 31, 2021;
- The Company has re-appointed Mr. Desh Raj Dogra (DIN: 00226775), as Independent Director of the Company for a second term for four consecutive years with effect from February 10, 2022 vide Special Resolution passed by the members at the 26th Annual General Meeting held on August 31, 2021;
- The Company has approved borrowing by offer of issue of securities including but not limited to secured / unsecured, redeemable, Non-Convertible

Debentures and/ or Commercial Papers upto ₹ 500 crore (Rupees Five hundred Crore only) on Private Placement basis vide Special Resolution passed by the members at the 26th Annual General Meeting held on August 31, 2021;

- The Company has approved payment of remuneration by way of commission @ 1% of the net profits of the Company to Mr. Balkrishan Goenka, Non-Executive Chairman of the Company for a period of five financial years commencing from April 1, 2021 vide Special Resolution passed by the members at the 26th Annual General Meeting held on August 31, 2021;
- The members of the Company, vide special resolution passed at the 26th Annual General Meeting held on August 31, 2021, has accorded approval for granting loan, giving guarantee or providing security in respect of specified loans to Welspun Steel Limited and / or Welspun Specialty Solutions Limited, being the parties related, and entities belonging, to the Company's promoters in which two of the directors of the Company viz. Mr. B. K. Goenka and Ms. Dipali Goenka are interested, up to an amount not exceeding in aggregate ₹ 260 crore (Rupees Two Hundred Sixty Crore only) from time to time plus any interest, cost, charges thereon;
- The members and creditors (secured and unsecured) of the Company, vide special resolution passed at the National Company Law Tribunal ("NCLT") convened meeting held on November 16, 2021 respectively, has approved the Scheme of Arrangement between Welspun Steel Limited ("Demerged Company") and Welspun Corp Limited ("Resulting Company") and their respective shareholders;
- The Company has altered Main Object Clause and Other Object Clauses of Memorandum of Association vide Special Resolution by the members at the Extra Ordinary General Meeting held on November 23, 2021;
- The Company has increased the limits under section 186 of the Companies Act, 2013 for making investments / extending loans and giving guarantees or providing securities in connection with loans to persons / bodies corporate for an amount not exceeding ₹ 5,000 Crores (Rupees Five Thousand Crores only) vide Special Resolution by the members at the Extra Ordinary General Meeting held on November 23, 2021;
- The Company has revised the remuneration of Mr.
 Vipul Mathur, Managing Director & Chief Executive
 Officer of the Company (holding DIN: 07990476)
 from ₹ 5.5 crores per annum to ₹ 6 crores per
 annum (subject to applicable taxes) w.e.f. July

- 1, 2021 vide Special Resolution by the members at the Extra Ordinary General Meeting held on November 23, 2021;
- The Board of Directors of the Company in their meeting held on February 10, 2022 has considered and approved to modify the Welspun Employee Stock Option Plan - 2005 ("ESOP Scheme") subject to the approval of shareholders at general meeting;
- The Board of Directors of the Company in their meeting held on February 10, 2022 has considered and approved modification in terms and conditions for granting loan, giving guarantee or providing security in respect of specified loans to Welspun Steel Limited and / or Welspun Specialty Solutions Limited, being the parties related, and entities belonging, to the Company's promoters in which two of the directors of the Company viz. Mr. B. K. Goenka and Ms. Dipali Goenka are interested, up to an amount not exceeding in aggregate ₹ 260 crore (Rupees Two Hundred Sixty Crore only) subject to the approval of shareholders and lenders;
- The Ahmedabad bench of National Company Law Tribunal ("NCLT") vide it's order pronounced on March 16, 2022 (the "Order") sanctioned the Scheme of Arrangement between Welspun Steel Limited (the "Demerged Company") and Welspun Corp Limited (the "Resulting Company") and their respective shareholders (the "Scheme"). In terms of the Scheme, the Scheme has become effective from the date of passing of the Order by the NCLT i.e., March 16, 2022 with the Appointed Date of April 1, 2021;

We further report that during the audit period, the Company has co-operated with us and have produced before us all the required forms information, clarifications, returns and other documents as required for the purpose of our audit.

For MIHEN HALANI & ASSOCIATES

Practicing Company Secretaries

Sd/-

Mihen Halani

(Proprietor) CP No: 12015 FCS No: 9926

UDIN: F009926D000409182

Date: May 27, 2022 Place: Mumbai

Note: This report is to be read with our letter of even date which is annexed as "Annexure A" herewith and forms as integral part of this report.



MIHEN HALANI & ASSOCIATES

PRACTICING COMPANY SECRETARIES

A-501/L, Jaswanti Allied Business Centre, Next to Hotel Khwaishh Presidency, Kachpada, Ramchandra Lane Extn. Road, Malad (West), Mumbai - 400 064 ■: 022 - 6236 0279

□: mihenhalani@gmail.com

ANNEXURE A

To.

The Members.

WELSPUN CORP LIMITED

CIN: L27100GJ1995PLC025609 Welspun City, Village Versamedi, Taluka - Anjar, Dist. Kutch, Gujarat - 370 110.

Our report of even date is to be read along with this letter.

- 1. Maintenance of Secretarial record is the responsibility of the management of the Company. Our responsibility is to express an opinion on these secretarial records based on our audit.
- We have followed the audit practices and process as were appropriate to obtain reasonable assurance about the correctness of the contents of the Secretarial records. The verification was done on test basis to ensure that correct facts are reflected in Secretarial records. We believe that the process and practices, we followed provide a reasonable basis for our opinion.
- 3. We have not verified the correctness and appropriateness of financial records and Books of Accounts of the Company.
- Wherever required, we have obtained the Management representation about the Compliance of laws, rules and regulations and happening of events etc.
- The Compliance of the provisions of Corporate and other applicable laws, rules, regulations, standards is the responsibility of the management. Our examination was limited to the verification of procedure on test basis.
- The Secretarial Audit Report is neither an assurance as to the future viability of the Company nor of the efficacy or effectiveness with which the management has conducted the affairs of the Company.

For MIHEN HALANI & ASSOCIATES

Practicing Company Secretaries

Sd/-

Mihen Halani

(Proprietor) CP No: 12015 FCS No: 9926

UDIN: F009926D000409182

Date: May 27, 2022 Place: Mumbai

ANNEXURE -4

Corporate Social Responsibility (CSR)

[Pursuant to clause (o) of sub-section (3) of section 134 of the Act and Rule 9 of the Companies (Corporate Social Responsibility) Rules, 2014]

a) A brief outline of the Company's CSR Policy.

The Company is not only committed to complying with regulations relating to Corporate Social Responsibility but also aims at creating Corporate Social value. The CSR vision is enshrined in the 3E's i.e.: (i) Education; (ii) Empowerment of women; and (iii) Environment and Health.

These 3E's are implemented through:

- The programs organized by a trust, Welspun Foundation for Health and Knowledge created by the group;
- Tie-ups with Non-Governmental Organizations / Developmental Agencies / Institutions; and
- Facilitating Government initiatives.

During the year under review, your Board of Directors modified the Company's CSR Policy by way of linking the Company's CSR programs with the Sustainable Development agenda adopted by the UN; clearly defined activities and goals - ongoing/ long-term; provisions related to excess contribution & set-off, capital assets governance structure & responsibilities.

b) The Composition of the ESG & CSR Committee (Erstwhile Corporate Social Responsibility Committee).

Sr. No.	Name of Director	Designation / Nature of Directorship	Number of meetings of CSR Committee held during the year	Number of meetings of CSR Committee attended during the year
1	Mr. K.H.Viswanathan	Chairman / Independent Director	6	6
2	Ms. Dipali Goenka [^]	Member/ Non- independent Director	6	3
3	Ms. Revathy Ashok [^]	Member/Independent Director	6	6
4	Mr. Vipul Mathur	Member/ Non- independent Director	6	6
5	Mr. Balkrishan Goenka@	Member/ Non- independent Director	Nil	Nil

[^] Inducted w.e.f. May 22, 2021.

With a view to further strengthen its commitment and enhance Board's oversight over ESG matters, the Board of Directors expanded the scope of the 'Corporate Social Responsibility ("CSR") Committee' to include Environmental, Social & Governance ("ESG") matters and renamned the CSR Committee as 'ESG & CSR Committee'.

The role of the ESG & CSR Committee shall be to assist the Board in fulfilling its oversight responsibilities on the matters relating to Environmental, Social & Governance factors (including matters related to CSR). The Board has approved the charter of ESG & CSR Committee to ensure full achievement of the purpose.

The Committee Charter is hosted on the website of the Company at www.welspuncorp.com under Who We Are -> Policies, Disclosures, Notices -> ESG & CSR Committee Charter.

[@] Ceased to be a member of the Committee w.e.f. May 22, 2021.

Mr. Pradeep Joshi-Company Secretary acts as the Secretary to the Committee.



- c) Provide the web-link where Composition of ESG & CSR Committee, CSR Policy and CSR Projects approved by the Board are disclosed on the website of the Company- "http://www.welspuncorp.com" under the tab "Who We Are --> Polices, Disclosures, Notices".
- **d)** Provide the details of Impact assessment of CSR projects carried out in pursuance of sub-rule (3) of rule 8 of the Companies (Corporate Social Responsibility Policy) Rules, 2014, if applicable (attach the report) Not applicable.
- e) Details of the amount available for set-off in pursuance of sub-rule (3) of rule 7 of the Companies (Corporate Social Responsibility Policy) Rules, 2014 and amount required to be set-off for the financial year, if any.

Sr. No.	Financial Year	Amount available for set-off from preceding financial year (in ₹)	Amount required to be set-off for the financial year, if any (in ₹)
1		Not applicable	
	Total		

Average net profit / (loss) of the Company as per Section 135(5): ₹ 3,042,300,000

- f) (a) Two per cent of average net profit of the Company as per Section 135(5): ₹60,846,000.
 - (b) Surplus arising out of the CSR Projects or programs or activities of the previous financial years Nil
 - (c) Amount required to be set-off for the financial year, if any N/A.
 - (d) Total CSR Obligation for the financial year (7a+7b-7c) = ₹ 60,846,000.
- g) (a) CSR amount spent or unspent for the financial year:

Total Amount	Amount Unspent (In ₹)						
Spent for the Financial Year (in ₹)	to Unspent (int transferred CSR Account as tion 135(6)	Amount transferred to any fund specified under Schedule VII as per second proviso to Section 135(5)				
	Amount	Date of Transfer	Name of the Fund	Amount	Date of Transfer		
4,63,12,000	1,45,25,000	April 26, 2022	N/A	Nil	N/A		

(b) Detail of CSR amount spent against Ongoing Projects for the financial year:

(1)	(2)	(3)	(4)	(5)	(6)	(7)	(8)	(9)	(10)		(11)	
SI. No.	Name of the Project	Item from the list of activities in Schedule VII of the Act	Local area (Yes/ No)		on of the oject	Project Duration	uration Allocated for	Amount spent in the current financial	Amount transferred to Unspent CSR Account for	Mode of implementation-Direct	implen th	Mode of implementation-through implementing agency	
				State	District	(years)		year (in ₹)	the Project as per Section 135(6) (in ₹)	(Yes/No)	Name	CSR Registration Number	
1	W01 Wel- Shiksha	Promoting Education	Yes	Madhya Valsa Pradesh, Vapi Karna- Bharud taka, Dahe	Anjar, Valsad,	3	59,600,000	21,330,000	6,066,000	No	Welspun Foun-	CSR00- 001502	
2	W02 Wel- Netrutva - Health	Promoting Healthcare	Yes		Karna-	Karna- Bharuch, taka, Dahej,	3	10,800,000	2,079,000	992,000		dation for Health & Know-	
3	W06 Model Village	Ensuring Environmental Sustainability	Yes	gana	Mandya, Hyedr- abad	3	300,000	-	63,000	_	ledge		
4	W07 Wel- Vriksha	Ensuring Environmental Sustainability	Yes			3	11,500,000	1,257,000	1,075,000				
5	W08 Disaster Relief - Covid-19	Disaster Relief	Yes			3	46,400,000	19,985,000	6,329,000				
	Total						128,600,000	44,651,000	14,525,000				

(c) Detail of CSR amount spent against other than ongoing Projects for the financial year:

Sr. no.	Name of the Project	Item from the list of activities in	Local Area (Yes/		on of the oject	Amount spent for the	Mode of implemen- tation-	through	Mode of implementation- through implementing agency	
		Schedule VII of the Act	No)	State	District	project (in ₹ Lakh)	Direct (Yes/No)		Name	CSR Registration Number
					Nil					
	Total									

- (d) Amount spent in Administrative Overheads: ₹ 1,661,000
- (e) Amount spent on Impact Assessment, if applicable: Not applicable
- (f) Total amount spent for the Financial Year (8b+8c+8d+8e): ₹ 46,312,000
- (g) Excess amount for set-off, if any Not applicable

Sr. No.	Particulars	Amount (in ₹)
(i)	Two Percent of average net profits of the Company as per Section 135(5)	60,846,000
(ii)	Total amount spent for the Financial Year	46,312,000
(iii)	Excess amount spent for the Financial Year [(ii-i)]	Nil
(iv)	Surplus arising out of the CSR Projects or programs or activities of the previous financial year, if any.	Nil
(v)	Amount available for set-off in succeeding financial years [iii-iv]	Nil

h) (a) Details of Unspent CSR Amount for the preceding three financial years:

Sr. No.	Preceding Financial Year	Amount Transferred to Unspent CSR Account under	Amount Unspent for the reporting	Amount Tr specified to per Sec	Amount remaining to be spent in succeeding		
		Section 135(6) (in ₹)	Financial Year (in ₹)	Name of the Fund	Amount (in ₹)	Date of Transfer	financial years (in ₹)
				Nil			
	Total						

(b) Details of CSR Amount spent in the financial year for ongoing projects of the preceding financial year(s):

Sr. No.	Project ID	Name of the Project	Financial Year in which the project was comme- nced	Project Duration (years)	Total Amount Allocated for the project (in ₹)	the reporting	Cumulative amount spent at the end of reporting Financial Year (in ₹)	Status of the Project - Completed/ Ongoing
1	W01 Wel- Shiksha	W01 Wel- Shiksha	2020-21	3	59,600,000	21,330,000	33,530,000	Ongoing
2	W02 Wel- Netrutva - Health	W02 Wel- Netrutva - Health	2020-21	3	10,800,000	2,079,000	4,734,000	Ongoing
3	W06 Model Village	W06 Model Village	2020-21	3	300,000	-	229,000	Ongoing
4	W07 Wel- Vriksha	W07 Wel- Vriksha	2020-21	3	11,500,000	1,257,000	4,597,000	Ongoing
5	W08 Disaster Relief- Covid-19	W08 Disaster Relief - Covid-19	2020-21	3	46,400,000	19,985,000	37,936,000	Ongoing
7	W10 Admin	W10 Admin			5,000,000	1,661,000	3,086,000	Ongoing
					133,600,000	46,312,000	84,112,000	



i) In case of creation or acquisition of capital assets, furnish the details relating to the asset so created or acquired through CSR spent in the Financial Year.

Asset-wise Detail

Asset	Date of	Amount of	Detail of the entity or public	Provide details of the capital
	Creation or	CSR spent for	authority or beneficiary	asset(s) created or acquired
	acquisition	creation or	under whose name such	(including complete address
	of the capital	acquisition of	capital asset is registered,	and location of the capital
	asset(s)	capital asset	their address etc.	asset.
			Not Applicable	

j) Specify the reason(s), if the Company has failed to spend two per cent of the average net profits as per Section 135(5): Not Applicable

For and on Behalf of the Board

Vipul Mathur

Managing Director & CEO

DIN: 07990476

Date: May 27, 2022 Place: Mumbai

K. H. Viswanathan

Chairman of the ESG & CSR Committee

DIN: 00391263

ANNEXURE - 5

CORPORATE GOVERNANCE REPORT

I. PHILOSOPHY ON CORPORATE GOVERNANCE

The Board of Directors of the Company acts as a trustee and assumes fiduciary responsibility of protecting the interests of the Company, its members and other stakeholders. The Board supports the broad principles of Corporate Governance. In order to attain the highest-level of good Corporate Governance practice, the Board lays strong emphasis on transparency, accountability and integrity.

II. BOARD OF DIRECTORS

The Company's Board comprises of the required blend of Independent and Non-Independent Directors with considerable experience in diverse fields such as accounts, audit, business strategy finance, ESG, governance, general management, legal and pipes & allied industry etc. to name a few. Further, the Board has mix of executive and non-executive directors. Except the independent directors, all other directors are liable to retire by rotation as per the provisions of the Companies Act, 2013.

The composition and category of directors and relevant details relating to them are given below:

Name of the Director(s)		Age (compl- eted years)	Cate- gory	Board Meetings Attended during	Atten- dance at the Last	Dire last d	o. of oth ectorship leclared Compan	p (as to the	Member / Chairman in No. of Board/ Committees	Number of Shares in the Company
				the Year 2022-22	AGM	Pub.	Pvt.	Other Body Corpo- rate	including other Companies (as last declared to the Company)*	
1	Ms. Amita Misra	66	NE, I	8/9	Yes	2	-	-	1C, 1M	-
2	Mr. Balkrishan Goenka	55	NE, P	6/9	Yes	8	-	3	None	11,70,63,952
3	Mr. Desh Raj Dogra	67	NE, I	9/9	Yes	6	3	3	3C, 3M	-
4	Ms. Dipali Goenka	52	NE, NI	3/9	Yes	9	4	1	1M	2
5	Mr. K.H.Viswanathan	60	NE, I	9/9	Yes	4	-	-	4C, 1M	20,000
6	Mr. Rajesh R. Mandawewala	60	NE, P	5/9	Yes	9	6	1	1M	200
7	Ms. Revathy Ashok	63	NE, I	9/9	Yes	9	2	-	4C, 6M	-
8	Mr. Vipul Mathur	52	E, NI	9/9	Yes	2	1	4	1M	11,000

^{*} Chairmanship/membership of the Audit Committee and the Share Transfer, Investors' Grievance and Stakeholders' Relationship Committee alone considered in both listed and unlisted companies.

Abbreviations:

P = Promoter, I = Independent, NI = Non Independent, E = Executive Director, NE = Non-Executive Director, L = Lenders, C = Chairman, M = Member.

None of the directors of the Company are holding position of independent director in more than 7 or more listed companies as prescribed under Regulation 17A of the SEBI (LODR), 2015.

Average age of the Board members - ~ 59 years.

Average attendance at the Board meetings - ~ 81%

In line with Para 4 of Schedule B of Securities and Exchange Board of India (Prohibition of Insider Trading) Regulations, 2015, it is the endeavor of the Company that the gap between the review of the financial statements of the Company and its subsidiaries by the Audit Committee and Board meeting is as narrow as possible, and the Company is committed to adhere to this requirement.

9 Meetings of the Board of Directors were held during the financial year 2021-22 on the following dates: 22/05/2021, 11/06/2021, 28/06/2021, 29/07/2021, 02/09/2021, 28/10/2021, 15/12/2021, 10/02/2022 and 29/03/2022.

In addition to the above, two meetings of the Independent Directors were held on June 28, 2021



and March 22, 2022 pursuant to Section 149(8) read with Schedule V and other applicable provisions of the Companies Act, 2013 and Regulation 25(3) of the SEBI (Listing Obligations and Disclosure Requirements) Regulations, 2015. The said meetings were attended by Ms. Amita Misra, Mr. Deshraj Dogra, Mr. K. H. Viswanathan, and Ms. Revathy Ashok.

It is confirmed that in the opinion of the board, the independent directors fulfill the conditions specified under the SEBI (Listing Obligations and Disclosure Requirements) Regulations, 2015 and are independent of the management. Further, there is no relationship between the directors

inter-se, except between Mr. B.K.Goenka and Ms. Dipali Goenka, who are spouse of each other.

Mr. K.H.Viswanathan continued to be the Lead Independent Director.

The names of the listed entities where the person is a director and the category of directorship and matrix of the skills/expertise/competence identified by the board of directors as required in the context of its business(es) and sector(s) for it to function effectively and those actually available with the board and directors who have such skills / expertise / competence. Details of current members of the Board is given below:

	me of the rector(s)	Skills/expertise/ competence	Names of the listed entities where the person is a director	Category of Directorship	Detailed reasons for the resignation of an independent director who resigns before the expiry of his tenure (as applicable)
1	Ms. Amita Misra	Finance, Oversight, Procurement,	Dalmia Bharat Sugar Industries Limited	Independent	N.A.
		Governance, Technical Cooperation, Framing Policy, Advocacy, Resource Mobilization	Welspun Specialty Solutions Ltd. (appointed on 27.04.2022)		
2	Mr. Balkrishan	Leading figure in textile	Welspun India Limited,	Non-	N.A.
	Goenka	and steel industry, Strategy & Business Management	Welspun Enterprises Limited	Independent	
		Hanagement	Welspun Specialty Solutions Limited (formerly known as RMG Alloy Steel Limited)		
3	Mr. Desh Raj Dogra	Financial sector in the areas of banking and	S Chand and Company Limited	Independent	N.A.
		credit rating	AXISCADES Technologies Ltd.		
			G R Infraprojects Ltd.		
			Capri Global Capital Limited		
			IFB Industries Ltd		
4	Ms. Dipali	General Management and	Welspun India Limited	Non-	N.A.
	Goenka	Strategy, Brand Building, Global Business, Finance & Accounts, Diversity, ESG/ Sustainability	Welspun Enterprises Limited	Independent	
5	Mr. K. H.	Corporate Tax and Legal,	AYM Syntex Limited	Independent	N.A.
	Viswanathan	Transaction advisory and structuring, Internal, Management and Due-diligence audits, formulation of business strategy, mergers and acquisitions etc.	Welspun Specialty Solutions Ltd.(appointed on 27.04.2022)		

	me of the rector(s)	Skills/expertise/ competence	Names of the listed entities where the person is a director	Category of Directorship	Detailed reasons for the resignation of an independent director who resigns before the expiry of his tenure (as applicable)
6	Mr. Rajesh R.	Textile & Steel	Welspun India Limited,	Non-	N.A.
	Mandawewala	Industry, Research & product development,	AYM Syntex Limited,	Independent	
		strategy and business management.	Welspun Enterprises Limited		
7	7 Ms. Revathy Ashok	Women Economic Empowerment, Mentoring	ADC India Communications Ltd.	Independent	N.A.
		Start-ups, Governance, Capital Raising, Business Development, Finance, Commercial and other strategic general management	Quess Corp Limited		
			Astrazeneca Pharma India Ltd.		
			Sansera Engineering Limited		
			Barbeque Nation Hospitality Ltd.		
8	Mr. Vipul Mathur	Rich experience in heavy electrical equipment, manufacturing of pipes, Oil & gas etc. Management, Marketing, Operations and manufacturing efficiencies, excellent managerial skills, leadership quality, strategy & business management.	East Pipe Integrated Company for Industry (Listed in Kingdom of Saudi Arabia)	Non- Independent	N.A.

Skills & expertise required by the Company are mainly accounts & auditing, cyber security, finance, legal & compliance, ESG, Governance, knowledge of steel industry, oil & gas market, risk & insurance, strategy & business management.

Detailed Charter of the Board is available at the web-link: "http://www.welspuncorp.com" under the tab "Who We Are --> Polices, Disclosures, Notices".

III. AUDIT COMMITTEE

The Committee comprises of 3 non-executive directors having accounting and finance background. All the members and the Chairman are independent director. The composition of the Committee and attendance of the members is given hereunder:

Name of the Member	Member/ Chairman	Number of Meetings Attended	
Mr. K. H. Viswanathan	Chairman	19/19	
Ms. Amita Misra	Member	17/19	
Mr. Deshraj Dogra	Member	19/19	

The Company Secretary of the Company, Mr. Pradeep Joshi acts as the Secretary of the Committee. The Chief Financial Officer is invited for all the meetings of the Audit Committee. Whenever required, the Managing Director and CEO is also invited for the Committee meetings for seeking his views on certain strategic items. Ms. Revathy Ashok, an independent director, attended two meetings of the Audit Committee as an invitee.

19 Meetings of the Audit Committee were held during the financial year 2021-22 on following dates: 17/04/2021, 22/05/2021, 25/05/2021, 11/06/2021, 26/06/2021, 28/06/2021, 27/07/2021, 28/07/2021, 29/07/2021, 17/09/2021, 24/09/2021, 27/10/2021, 28/10/2021, 15/12/2021, 17/12/2021, 25/01/2022, 10/02/2022, 21/03/2022 and 29/03/2022.

In addition, the Audit Committee had meetings with the credit rating agency during the financial year 2021-22.

The statutory auditors and internal auditors had periodic and exclusive meetings with the Audit Committee.



Terms of Reference: The terms of reference stipulated by the Board of Directors to the Audit Committee are as contained under Regulation 18 read with Part C of Schedule II of the SEBI (Listing Obligations and Disclosure Requirements) Regulations, 2015, Section 177 of the Companies Act, 2013 and the SEBI (Prohibition of Insider Trading) Regulations, 2015 as amended from time to time. Detailed Charter of the Committee is available at the web-link: "http://www.welspuncorp.com" under the tab "Who We Are --> Polices, Disclosures, Notices".

None of recommendations made by the Audit Committee were rejected by the Board.

IV. DETAILS OF ESTABLISHMENT OF VIGIL MECHANISM FOR DIRECTORS AND EMPLOYEES.

The Company has a Whistle Blower Policy and Vigil Mechanism for employees of the Company; former employees, trainees and contractual employees of the Company; employees of other agencies deployed for the Company's activities, whether working from any of the Company's offices or any other location; existing / prospective contractors, vendors, suppliers or agencies (or any of their employees) providing any material or service to the Company; customers, bankers of the Company; and any other person having an association with the Company, and no persons had been denied access to the Audit Committee Chairman. The Policy provide adequate safeguard against victimization and even the disclosures expressed anonymously may be considered.

A Protected Disclosure can be made in writing by an email or by Post to:

- a) Third party Ethics Helpline:- India: 000-800-919-0236, USA: 833-921-5074
- b) Head-Ethics(WCL):- Postal Address: 7th Floor, Kamala Mills Compound, Mumbai, Maharashtra, Email id: whistleblower_wcl@ welspun.com
- c) The Chairman of the Audit Committee:khviswanathan@gmail.com
- d) By accessing the Company website :- www. welspun.ethicspoint.com

Web-link where details of whistle blower mechanism are available at "http://www.welspuncorp.com" under the tab "Who We Are --> Polices, Disclosures, Notices".

V. NOMINATION AND REMUNERATION COMMITTEE.

The Committee comprises of 3 non-executive directors. All the member and the Chairman are independent. The composition of the Committee and attendance of the members is given hereunder:

Name of the Member	Member/ Chairman	Number of Meetings Attended
Mr. K.H.Viswanathan	Chairman	5/5
Mr. Deshraj Dogra	Member	5/5
Ms. Revathy Ashok	Member	5/5

The Company Secretary of the Company, Mr. Pradeep Joshi acts as the Secretary of the Committee.

During the year under review, 5 meetings of the Committee were held on 25/05/2021, 15/06/2021, 28/06/2021, 30/07/2021 and 27/10/2021

Terms of reference: To recommend appointment of, and remuneration to, Managerial Personnel and review thereof from time to time. Detailed Charter of the Committee is available at the web-link: "http://www.welspuncorp.com" under the tab "Who We Are --> Polices, Disclosures, Notices".

None of recommendations made by the Nomination and Remuneration Committee were rejected by the Board.

The Company has in place a policy for remuneration to the Directors, the Key Managerial Personnel and the Senior Management Personnel, as well as a well-defined criteria for the selection of candidates for appointment to the said positions which has been approved by the Board. The Policy broadly lays down the guiding principles, philosophy and the basis for payment of remuneration to the executive and non-executive Directors (by way of sitting fees and commission), the Key Managerial Personnel and the Senior Management Personnel.

The salient features of the Nomination and Remuneration Policy (the "Policy") are as under:

Appointment of Directors:

The Committee identifies the person who qualifies to become directors or who may be appointed in senior management in accordance with the criteria as mentioned in the policy.

Remuneration of Directors, Key Managerial Personnel, senior management personnel:

- The Committee shall consider top industry indicators, requirements of role, qualification and experience of candidate, expected contribution of executive to the profitability challenges specific to the Company and such other matters as the Committee may deem fit.
- The Non-Executive directors shall not be eligible for any remuneration / commission, unless specifically approved by the Board of Directors on recommendation of the Nomination and Remuneration Committee and by the shareholders.
- The Non- Executive Directors including independent directors may receive remuneration by way of fees for attending meetings of Board or Committee thereof.

Besides, the Committee shall take into consideration performance of the concerned executive as well as the Company, to the growth of business, profitability, company potentiality and critical role played / initiatives taken, ESG Goals achieved while considering pay hike / increment to the concerned executives.

The Policy is available on your Company's website at: "http://www.welspuncorp.com" under the tab "Who We Are --> Polices, Disclosures, Notices".

VI. SHARE TRANSFER, INVESTORS' GRIEVANCE AND STAKEHOLDERS' RELATIONSHIP COMMITTEE.

The Share Transfer, Investors' Grievance and Stakeholders' Relationship Committee is in accordance with the Section 178 of the Companies Act, 2013 and the Regulation 20 of the SEBI (Listing Obligations and Disclosure Requirements) Regulations, 2015, among others, to oversee and review the engagement and communication plan with stakeholders and ensure that the views / concerns of the stakeholders are highlighted to the Board at appropriate time and that the steps are taken to address such concerns, to monitor and review the investor service standards of the Company, to look in to the transfer/ transmission of securities. Detailed Charter of the Committee is available at the web-link : "http://www. welspuncorp.com" under the tab "Who We Are --> Polices, Disclosures, Notices".

The Policy on Investors' Grievance Redressal Mechanism is available on your Company's website at: "http://www.welspuncorp.com" under the tab

"Who We Are --> Polices, Disclosures, Notices" and the responses to the Frequently Asked Questions by the securityholders are available on the website under the tab "Investor Relations FAQs"

The composition of the Committee and attendance of the members is given hereunder:

Name of the Member	Member/ Chairman	Number of Meetings Attended
M. K.H.Viswanathan	Chairman	4/4
Ms. Revathy Ashok	Member	4/4
Mr. Vipul Mathur	Member	4/4
Mr. B.K.Goenka-Non^	Member	Nil/Nil

[^] ceased to be a member w.e.f. June 28, 2021.

Compliance Officer: Mr. Pradeep Joshi – Company Secretary.

During the year under review, 4 meetings of the Committee were held on 28/06/2021, 29/07/2021, 28/10/2021 and 10/02/2022

Number of security holder's complaints / requests received during the year

During the financial year under review, six complaints were received and resolved within prescribed time limit.

All the requests received from the investors during the year under Report, were resolved within the stipulated time to the satisfaction of the investors/ shareholders and no complaints / request were pending for more than 15 days as on March 31, 2022. All the shares/debentures received for transfer/ transmission were transferred / transmitted and no transfer was pending as at March 31, 2022.

VII. RISK MANAGEMENT COMMITTEE

The Company has constituted a Risk Management Committee in compliance with the SEBI (Listing Obligations and Disclosure Requirements) Regulations, 2015 on February 2, 2019. The composition of the Committee and attendance of the members is given hereunder:

Name of the Member	Member/ Chairman	Number of Meetings Attended
Ms. Amita Misra\$	Chairperson	3/3
Mr. Vipul Mathur ^	Member	3/3
Mr. Deshraj Dogra	Member	3/3
Mr. K. H. Viswanathan	Member	3/3
Mr. Percy Birdy	Member	3/3

[^] stepped down from the position of the Chairman w.e.f. June 28, 2021

^{\$} appointed as the Chairperson w.e.f. June 28, 2021



The Company Secretary of the Company, Mr. Pradeep Joshi acts as the Secretary of the Committee.

The objectives and scope of the Committee broadly comprise of assisting the Board of Directors in fulfilling its corporate governance oversight responsibilities with regard to:identification, evaluation and mitigation of risks, including cyber security, insurance and ESG risks, and risk tolerance; reviewing strategic plans and objectives for risk management, risk philosophy and risk optimization; and monitoring and approving the risk management framework and associated practices of the Company.

Detailed Charter of the Committee is available at the web-link: "http://www.welspuncorp.com" under the tab "Who We Are --> Polices, Disclosures, Notices".

During the year under review, 3 meetings of the Committee were held on 31/05/2021, 24/09/2021, and 21/03/2022

The Company has a Risk Management Framework to identify, monitor, mitigate and minimize risks.

VIII. ESG & CSR COMMITTEE

The Company's philosophy has always been to practice ethical business and be socially responsible. There is a strong commitment to a wider all-round social progress, as well as to a sustainable development that balances the needs of the present with those of the future. The key philosophy of all CSR initiatives of the Company is enshrined in the three E's which have become guiding principles of the CSR initiatives – Education, Empowerment (of Women) and Environment & Health. Our aim is to undertaken projects in perfect sync with the Sustainable Development agenda adopted by the UN. Our programs shall be linked to the following SDGs:

Goal 1: No Poverty

Goal 2: Zero Hunger

Goal 3: Good health and wellbeing

Goal 4: Quality Education

Goal 5: Gender Equality

Goal 6: Clean water and Sanitation

Goal 8: Decent work and Economic Growth

Goal 10: Reduced Inequalities

Goal 13: Climate Action

Goal 15: Life on Land

Goal 17: Partnerships to achieve the Goal

The web-link to our CSR Policy and the initiatives undertaken by your Company during FY 2021-22 in CSR have been detailed in this Report. Disclosures as required under Rule 9 of the Companies (Corporate Social Responsibility) Rules, 2014 are given in Annexure – 4 to this Report.

Detailed Charter of the Committee is available at the web-link: "http://www.welspuncorp.com" under the tab "Who We Are --> Polices, Disclosures, Notices".

The composition of the Committee and attendance of the members is given in the Annexure-4 to this report.

During the year under review, 6 meetings of the Committee were held on 28/05/2021, 28/07/2021, 06/08/2021, 05/10/2021, 23/12/2021 and 21/03/2022.

IX. DETAILS OF ESTABLISHMENT OF CODE OF CONDUCT FOR REGULATING, MONITORING AND REPORTING OF TRADING BY INSIDERS.

The Company has a Code of Conduct for Regulating, Monitoring and Reporting of Trading by Insiders ("PIT Policy") for connected persons, designated persons and the insiders (collectively the "Insiders") as defined under the SEBI (Prohibition of Insider Trading) Regulations, 2015 ("PIT Regulations"). The Policy provide adequate safeguard against victimization. The Audit Committee reviews the Institutional Mechanism for prevention of insider trading.

During the year under review, one instance of violation of PIT Policy and PIT Regulations by the Insiders was observed. Appropriate penal action had been taken against the person involved and the same had been reported to the stock exchanges. Counselling of the violator was done to ensure such violation are not repeated.

Periodic training sessions are organized for creating awareness amongst the Insiders about the PIT Policy and PIT Regulations.

Web-link where details of the PIT Policy are available "http://www.welspuncorp.com" under the tab "Who We Are --> Polices, Disclosures, Notices --> Code of Conduct for Regulating, Monitoring and Reporting of Trading by Insiders."

X. GENERAL BODY MEETINGS

The details of Annual General Meetings held and the special resolutions passed in the last three years are given hereunder:

 At the 26th Annual General Meeting held on Tuesday, August 31, 2021 at 12:00 pm via Other Audio-Visual Means, following special resolutions were passed:

- For appointment of Ms. Dipali Goenka (DIN: 00007199), as non-executive, nonindependent director liable to retire by rotation;
- For re-appointment of Mr. Desh Raj Dogra as an independent director for a second term of appointment for four consecutive years with effect from February 10, 2022;
- For payment of commission to Mr. Balkrishan Goenka, Non-Executive Chairman @1% of the consolidated net profits, as computed under Section 198 of the Companies Act, 2013, every year for a period of five financial years commencing from April 1, 2021;
- To borrow from time to time, by way of issue of securities including but not limited to secured/unsecured redeemable Nonconvertible Debentures (NCDs) and/or Commercial Papers (CPs) to be issued on Private Placement basis, in domestic and/or international market, in one or more series/tranches aggregating upto an amount not exceeding ₹ 5,000 Mn during the period of 1 (one) year from the date of the Annual General Meeting;
- For approval for granting loan, giving guarantee or providing security in respect of specified loans to Welspun Steel Limited And / Or Welspun Specialty Solutions Limited, being the parties related, and entities belonging, to the Company's promoters in which two of the directors of the Company viz. Mr. B. K. Goenka and Ms. Dipali Goenka are interested, up to an amount not exceeding in aggregate ₹ 2,600 Mn, from time to time plus any interest, cost, charges thereon.
- 2) In addition to the above, at the Extra Ordinary General Meeting held on Thursday, August 5, 2021 at 11:00 am via Other Audio-Visual Means, following special resolutions were passed:
 - For amendment to the Objects Clause to include Iron, Bars/Rebars, Sponge Iron/ DRI, Marine Fabrication, Industrial Fabrication, Alloy Steel, Renewable Energy, and for commencement of all or any of the business proposed in the amended Objects Clause of the Memorandum of Association of the Company.
- 3) In addition to the above, at the Extra Ordinary General Meeting held on Tuesday, November 23, 2021 at 11:00 am via Other Audio-Visual Means, following special resolutions were passed:

- For amendment to the Objects Clause by way of renumbering the existing Main Object Clause III(A)(1), III(A)(1-A) through III(A)(1-F) and III(A)(2) to III(A)(3) as Object Clause III(A)(1) through III(A)(9); by shifting the Other Object Clause Nos. III(C)65 to III(C)67 after the existing Clause No. III(A)(9) as new consolidated Clause III(A)(10); by inserting new Objects Clause to include polymer and polymer products related business, water treatment equipment, effluent treatment equipment, pollution control equipment, carry on the business of all types of building and construction materials, equipment, machineries and technologies; and deletion of "Other Objects" Clause i.e. III(C);
- Approving increase in the limits under Section 186 of the Companies Act, 2013 applicable for making investments / extending loans / giving guarantees or providing securities in connection with loans to persons / bodies corporate from ₹ 33,000 Mn to ₹ 50,000 Mn.
- 4) National Company Law Tribunal Convened Meeting held on March 7, 2019 and the Resolution(s) passed therein.
 - As per the directions of Ahmedabad Bench of National Company Law Tribunal ("NCLT"), by its Order dated October 4, 2021, your Company convened a Meeting of the Equity Shareholders of the Company on Tuesday, November 16, 2021 at 02.30 P.M, to consider and approve, if thought fit, with or without modification(s), the arrangement proposed and embodied in the Scheme of Arrangement between Welspun Steel Limited and Welspun Corp Limited and their respective Shareholders.
- 5) At the 25th Annual General Meeting held on Monday, August 31, 2020 at 11:00 am via Other Audio-Visual Means, following special resolutions were passed:
 - To borrow from time to time, by way of issue of securities including but not limited to secured/unsecured redeemable Nonconvertible Debentures (NCDs) and/or Commercial Papers (CPs) to be issued on Private Placement basis, in domestic and/or international market, in one or more series/tranches aggregating upto an amount not exceeding ₹ 5,000 Mn during the period of 1 (one) year from the date of the Annual General Meeting.
 - For payment of commission @1% of Net Profits of the Company as computed under Section 198 of the Companies Act, 2013 for the financial year 2020-21 to Mr. Balkrishan Goenka, Non-Executive Chairman.



- For listing of its joint venture Company viz. Welspun Middle East Pipes LLC ("WMEPL") at the local Stock Exchange through divestment of 15% (at maximum) of the total issued shares of WMEPL held by the Company through its overseas subsidiary, at a pro-rata consideration exceeding US\$30 million, along with proportionate shares to be divested by the local partners.
- 6) In addition to the above, at the Extra Ordinary General Meeting held on Monday, September 28, 2020 at 12:00 noon via Other Audio-Visual Means, following special resolutions were passed:
 - For amendment to the Objects Clause, and for commencement of all or any of the business proposed in the amended Objects Clause of the Memorandum of Association of the Company.
 - To borrow from time to time, by way of issue of securities including but not limited to secured/unsecured redeemable Nonconvertible Debentures (NCDs) to be issued on Private Placement basis, in domestic and/or international market, in one or more series/tranches aggregating upto an amount not exceeding ₹ 5,000 Mn during the period of 1 (one) year from the date of the resolution.
- 7) At the 24th Annual General Meeting held on Monday, August 12, 2019 at 11:30 am at Registered Office of the Company at Welspun City, Village Versamedi, Taluka Anjar, Dist. Kutch, Gujarat -370110, following special resolutions were passed:
 - For appointment of Mr. Dhruv Kaji as an independent director.
 - To borrow from time to time, by way of issue of securities including but not limited to secured/unsecured redeemable Nonconvertible Debentures (NCDs) to be issued on Private Placement basis, in domestic and/or international market, in one or more series/tranches aggregating upto an amount not exceeding ₹ 5,000 Mn during the period of 1 (one) year from the date of the Annual General Meeting.
 - For payment of commission @1% of Net Profits of the Company as computed under Section 198 of the Companies Act, 2013 for the financial year 2019-20 to Mr. Balkrishan Goenka, Non-Executive Chairman.
- 8) National Company Law Tribunal Convened Meeting held on March 7, 2019 and the Resolution(s) passed therein.

As per the directions of Ahmedabad Bench of National Company Law Tribunal ("NCLT"), by its Order dated January 18, 2019, your Company convened a Meeting of the Equity Shareholders of the Company on March 7, 2019, to consider and approve, if thought fit, with or without modification(s), the arrangement proposed and embodied in the Scheme of Arrangement between the Company and Welspun Pipes Limited and their respective Shareholders and Creditors.

During the year 2019-20, following resolutions were passed through postal ballot:

Postal Ballot Notice dated May 15, 2019 : Special Resolution for buyback of its fully paid up equity shares of the face value of ₹5/- (Rupees Five Only) each at a price to be finalized by the Buyback Committee subject to a maximum price of ₹140/- per Equity Share payable in cash for a maximum aggregate amount up to ₹ 3,900 Million (i.e. up to 27,857,142 equity shares), representing 24.76% and 14.60% of aggregate paid-up equity share capital and free reserves (including securities premium account), as per the audited accounts of the Company on standalone and consolidated basis respectively, as on March 31, 2019, being within the 25% limit of the aggregate paid-up equity share capital and free reserves (including securities premium account) as per the provisions of the Act, out of the free reserves and/or surplus and / or the securities premium account of the Company or such other source as may be permitted by the Buyback Regulations or the Act, from the Members of the Company, as on record date to be determined by the Board.

Mr. Mihen Halani, Proprietor of M/s. Mihen Halani & Associates, Company Secretaries, having Membership No. 32176 and CP No.12015, was appointed as the Scrutinizer for conducting process of the Postal Ballot and voting by electronic means in a fair and transparent manner and the Company has engaged the services of National Securities Depository Limited (NSDL) as the agency for providing e-voting facility.

Procedure adopted for Postal Ballot:

The Notice of Postal Ballot dated May 15, 2019, containing the Resolution, Explanatory Statement, Postal Ballot Form along with the details of Login ID and password were e-mailed on May 22, 2019 to those Members whose emails were registered with the Depository Participants/Registrar & Transfer

Agents and were sent to the rest of the Members by Courier/Registered Post/speed post along with a self-addressed postage and pre-paid Business Reply Envelope dispatch of which was completed on May 22, 2019.

The advertisement was published in the Newspapers viz. Financial Express (English),

Kutch Mitra (Gujarati) and Kutch Uday (Gujarati) on May 23, 2019

The voting period commenced @09.00 a.m. on Friday, May 24, 2019 and ended @05.00 p.m. on Saturday, June 22, 2019.

Details of Voting of the above Resolution are as under:

Sr. No.	Particulars	Number of Votes	% of total votes	Result
1	Votes in favor of the Resolution	59,516,334	99.99	Passed with the
2	Votes against the Resolution	4,414	0.01	requisite majority

Postal Ballot Notice dated February 3, 2020 :

- Special Resolution for appointment of Ms.
 Amita Misra as an independent director.
- Special Resolution for revision in the remuneration of Mr. Vipul Mathur, Managing Director & CEO with effect from July 1, 2019.
- iii. Special Resolution for alteration of Articles of Association by deleting entire Article 241 and Schedule 1 to the Articles of Association and their references, wherever appearing, in the Articles of Association.
- iv. Ordinary Resolution for Reclassification of Intech Metals SA as "Public" Shareholder under Regulation 31A of the SEBI (LODR), 2015
- v. Special Resolution for sale of Plate and Coil Mill Division of the Company on a slump sale basis.

Mr. Mihen Halani, Proprietor of M/s. Mihen Halani & Associates, Company Secretaries, having Membership No. 32176 and CP No.12015, was appointed as the Scrutinizer for conducting process of the Postal Ballot and voting by electronic means in a fair and

transparent manner and the Company has engaged the services of National Securities Depository Limited (NSDL) as the agency for providing e-voting facility.

Procedure adopted for Postal Ballot:

The Notice of Postal Ballot dated February 3, 2020, containing the Resolution, Explanatory Statement, Postal Ballot Form along with the details of Login ID and password were e-mailed on February 14, 2020 to those Members whose emails were registered with the Depository Participants/Registrar & Transfer Agents and were sent to the rest of the Members by Courier/Registered Post/speed post along with a self-addressed postage and pre-paid Business Reply Envelope dispatch of which was completed on February 15, 2020.

The advertisement was published in the Newspapers viz. Financial Express (English), Kutch Mitra (Gujarati) and Kutch Uday (Gujarati) on February 17, 2020

The voting period commenced @09.00 a.m. on Monday, February 17, 2020 and ended @05.00 p.m. on Wednesday, March 18, 2020.

The Scrutinizer submitted his combined report on March 19, 2020.

Details of Voting of the above Resolution are as under:

Resolutions as given in Postal	Particulars	Result			
Ballot Notice dated February 03, 2020		Number of votes	% of votes		
Resolution No. 1 as a Special	Votes cast in favor	162,080,064	99.93	Approved by requisite majority	
Resolution	Votes cast against	108,451	0.67		
Resolution No. 2 as a Special	Votes cast in favor	145,265,202	89.61		
Resolution	Votes cast against	16,849,717	10.39		



Resolutions as given in Postal	Particulars	Result		
Ballot Notice dated February 03, 2020		Number of votes	% of votes	
Resolution No. 3 as an Special	Votes cast in favor	16,21,84,708	100.00	
Resolution	Votes cast against	3,924	0.00	
Resolution No.4 as an Ordinary	Votes cast in favor	16,21,86,629	100.00	
Resolution	Votes cast against	2,010	0.00	
Resolution No.5 as an Special	Votes cast in favor	15,30,77,248	100.00	
Resolution	Votes cast against	1,870	0.00	

XI. DISCLOSURE

a. Related Party Transactions.

For materially significant related party transactions, refer Note No. 42 of Notes to the Accounts annexed to the Financial Statement.

The Company's policy on dealing with Related Party Transactions as required under Regulation 23 of the SEBI (Listing Obligations and Disclosure Requirements) Regulations, 2015 is disclosed on the Company's website and a web link thereto is "http://www.welspuncorp.com" under the tab "Who We Are --> Polices, Disclosures, Notices".

b. Disclosure Pursuant to Regulation 34(3) of the SEBI (LODR), 2015.

For disclosures pursuant to Regulation 34(3), refer Note No. 53 of Notes to the Accounts annexed to the Financial Statement.

c. Non-Compliance

There were no non-compliances by the Company and hence no penalties and strictures were imposed on the Company by the Stock Exchanges or SEBI or any statutory authority, on any matter related to capital market, during the last 3 years.

d. Policy for determining "material" subsidiaries.

The Company's policy on determining material subsidiaries as required under Regulation 16 of the SEBI (Listing Obligations and Disclosure Requirements) Regulations, 2015 is disclosed on the Company's website and a web link thereto is under:

"http://www.welspuncorp.com" under the tab "Who We Are --> Polices, Disclosures, Notices"

Detail of compliance with mandatory requirement and adoption of the non-mandatory requirements of the Regulation 27 of the SEBI (Listing Obligations and Disclosure Requirements) Regulations, 2015.

The Company is in compliance with the mandatory requirements mentioned under Chapter IV of the SEBI (Listing Obligations and Disclosure Requirements) Regulations, 2015 to the extent applicable and in addition, the Company adopted non-mandatory requirement mentioned at "(A) The Board", "(C) Modified Opinion(s) in Audit Report", "(D) Separate Post of Chairperson and the Managing Director or the Chief Executive Officer", and "(E) Reporting of Internal Auditor" of Part "E" of Schedule II to the SEBI (Listing Obligations and Disclosure Requirements) Regulations, 2015.

f. Disclosure of commodity price risks and commodity hedging activities.

Detail of commodity price risks and commodity hedging activities as required under Schedule V to the SEBI (Listing Obligations and Disclosure Requirements) Regulations, 2015.

- Risk management policy of the listed entity with respect to commodities including through hedging: The Company proactively manages price fluctuation risks and in case of steel, it uses forward booking, inventory management and pre-emptive vendor development practices.
- Exposure of the listed entity to commodity and commodity risks faced by the entity throughout the year:
 - a. Total exposure (Annual Purchase) of the listed entity to commodities is ₹35,720.80 Mn

b. Exposure (Annual Purchase) of the listed entity to various commodities:

Commodity Name	Exposure in INR towards the particular commodity@	Exposure in Quantity terms towards the particular commodity@	% of such exposure hedged through commodity derivatives		Total		
	₹ (Mn)	(000 Tonnes)	Domes	nestic market International marke		onal market	
		_	ОТС	Exchange	ОТС	Exchange	
Steel Coils	22,802.07	320,375	-	-	-	-	-
Steel Plates	12,918.73	166,669	-	-	-	-	-
Total	35,720.80	487,044	-	-	-	-	-

@ Annual Purchase

 Commodity risks faced by the listed entity during the year and how they have been managed.

The Company mitigates this risk by way of arranging back to back pre-tender tie-ups with its selected group of pre-approved steel mills (directly or thru their nominated trading channel) at the time of bidding for a project or tender - on price as well as quantity allocation, with the tacit understanding that in case the Company happens to be the successful bidder, the Company will immediately confirm its order of steel.

In some markets, the Company do undertake channel sales where the Company is exposed to steel price fluctuation, however the contribution of such business to overall revenue is not significant.

Also refer to the Management Discussion and Analysis forming part of this Annual Report.

XII. MEANS OF COMMUNICATION

The quarterly, half-yearly and yearly financial results of the Company are sent out to the Stock Exchanges immediately after they are approved by the Board. The Company published its unaudited/audited financial results in "Kutch Mitra"

and "Kutch Uday" (Gujarati edition), and "Financial Express" (English Edition).

These results are simultaneously posted on the website of the Company at www.welspuncorp.com. The official press release and the presentations made to the investors or to the analysts are also available on the website of the Company.

XIII. GENERAL SHAREHOLDER INFORMATION

- 1. Annual General Meeting shall be held on Friday, July 29, 2022 at 11.30 AM via Video Conferencing ("VC")/Other Audio Visual Means ("OAVM").
- 2. Financial Year of the Company is 1st April to 31st March.
- 3. Record Date: Friday, June 10, 2022.
- **4. Dividend payment date:** Starting from Monday, August 1, 2022 and thereafter.
- 5. Listing on Stock Exchanges: The Equity Shares of the Company are listed on the National Stock Exchange of India Limited (NSE) and the BSE Limited, Mumbai (BSE). The Secured Redeemable Non-convertible Debentures are listed on the BSE. The unsecured Commercial Papers outstanding as at March 31, 2022 are listed on the NSE.

Stock Code /Symbol for equity shares:

BSE Limited : 532144

National Stock Exchange of India Limited : WELCORP; Series: EQ

ISIN No. (For dematerialized shares) : INE 191B01025



6. Stock Market price data, high and low price of equity shares on the BSE Ltd., Mumbai and the National Stock Exchange of India Limited and Performance in comparison to broad-based indices i.e. BSE - Sensex and NSE- S&P Nifty are as under:

Month		ce at BSE ı₹)		ce at NSE ı₹)	BSE Index	Closing price of Share at	NSE (S&P Nifty)	٠.	
	High	Low	High	Low	(Sensex)	BSE (₹)			
April-2021	164.50	135.50	164.95	133.50	48,782.36	142.90	14,631.10	142.90	
May-2021	154.65	138.30	154.80	138.25	51,937.44	152.40	15,582.80	152.35	
June-2021	165.00	139.30	165.90	139.20	52,482.71	143.25	15,721.50	143.10	
July-2021	160.65	136.70	160.70	136.55	52,586.84	138.40	15,763.05	138.45	
August-2021	141.40	106.00	140.40	105.85	57,552.39	118.95	17,132.20	118.95	
September-2021	149.25	114.35	129.00	115.15	59,126.36	144.40	17,618.15	144.85	
October-2021	153.60	123.00	153.65	123.10	59,306.93	133.50	17,671.65	133.50	
November-2021	175.45	127.10	175.40	127.05	57,064.87	165.50	16,983.20	165.05	
December-2021	193.75	152.00	194.00	152.00	58,253.82	178.40	17,354.05	178.45	
January-2022	197.00	163.50	197.30	160.15	58,014.17	184.35	17,339.85	184.35	
February-2022	193.00	135.60	193.90	136.05	56,247.28	141.85	16,793.90	142.20	
March-2022	168.90	135.55	168.80	135.50	58,568.51	167.45	17,464.75	167.40	

- The securities of the Company were not suspended from trading by any of the stock exchanges during the year under Report.
- 8. Registrar and Transfer Agent: The Company has appointed Registrar and Transfer Agent to handle the share /debenture transfer / transmission work and to resolve the complaints of shareholders/debenture holders. Name, address and telephone number of Registrar and Transfer Agent is given hereunder:

M/s. Link Intime India Private Limited (Formerly known as : Intime Spectrum Registry Limited)

Unit: Welspun Corp Limited

C 101, 247 Park, L B S Marg, Vikhroli West, Mumbai-400 083

Tel No: +91 22 49186000, Fax: +91 22 49186060

Email - rnt.helpdesk@linkintime.co.in; bonds.

helpdesk@linkintime.co.in

9. Debentures and Debenture Trustee

The Secured Non-Convertible Debentures issued by the Company are listed on BSE Ltd. with the following identification numbers:

BSE Scrip Code	ISIN No.	Outstanding Amount
948505	INE 191B07139	₹ 360.00 Mn
960468	INE191B07154	₹ 2,000.00 Mn
960491	INE191B07162	₹ 2,000.00 Mn
973309	INE191B08020	₹ 400.00 Mn

Debenture Trustee:

IDBI Trusteeship Services Limited,

Contact - Mr. Deepak Kumar

Asian Building, Ground Floor,

17, R. Kamani Marg, Ballard Estate, Near Custom House, Mumbai-400 001

Email Id: delhiitsl@idbitrustee.com

Contact No.: 011- 4513 8885

10. Share / Debenture Transfer System:

In terms of Regulation 40(1) of the SEBI (Listing Obligations and Disclosure Requirements) Regulations 2015, as amended from time to time, securities can be transferred only in dematerialized form with effect from April 1, 2019, except in case of request received for transmission or transposition of securities. Further, SEBI had fixed March 31, 2021 as the cut-off date for relodgment of transfer deeds and the securities that are re-lodged for transfer shall be issued only in dematerialized mode. The requests for effecting transfer/transmission/ transposition of securities shall not be processed unless the securities are held in the dematerialized form. Transfers of equity shares in electronic form are effected through the depositories with no involvement of the Company. Members holding shares in physical form are requested to consider converting their holdings to dematerialized form.

Pursuant of the SEBI Circular SEBI/HO/MIRS D/MIRSD_RTAMB/P/CIR / 2021 /655 dated November 03, 2021, the Company has intimated the holders

of physical securities with folios having inadequate KYC details, for furnishing valid PAN, KYC details and to register nomination. Relevant forms and formats are also placed on the website of the Company and Registrar and Transfer Agent. Members are requested to note that the folios wherein any one of the cited document / details are not available on or after April 01, 2023, shall be frozen by the RTA.

Transfer of shares into IEPF (in cases where dividend has not been paid or claimed for seven consecutive years or more)

In terms of Section 124(6) of the Act read with IEPF Authority (Accounting, Audit, Transfer and Refund) Rules, 2016 as amended, and Notifications issued by the Ministry of Corporate Affairs from time to time, the Company is required to transfer the shares in respect of which dividends have remained unpaid/ unclaimed for a period of seven (7) consecutive years or more to the IEPF Account established by the Central Government. As required under the said Rules, during the year the Company has transferred 16,260 shares on November 26, 2021 to the IEPF.

Guidelines for Investors to file claim in respect of the unclaimed dividend or shares transferred to the IEPF

Investors/ depositors whose unpaid dividends, matured deposits or debentures etc. have been transferred to IEPF under Companies Act, 2013, can claim the amounts. In addition, claims can also be made in respect of shares which have been transferred into the IEPF, as per the procedures/guidelines stated as follows:

 Login to website of MCA at https://www.mca. gov.in/content/mca/global/en/home.html and click on 'Investor Relations' tab under 'MCA Services' section for filing the web-based form IEPF-5 for the refund of dividend/ shares. Read the instructions provided on the website/instruction kit carefully before filling the form.

- Submit the duly filled form by following the instructions given on the website. On successful uploading, an acknowledgement will be generated indicating the SRN. Please note down the SRN details for future tracking of the form.
- Take a print out of the duly filled Form No. IEPF-5 and the acknowledgement issued after uploading the form.
- Submit an indemnity bond in original, copy of the acknowledgement and self-attested copy of the Form, along with other documents as mentioned in the Form No. IEPF-5 to the Nodal Officer (IEPF) of the Company at its Registered Office in an envelope marked 'Claim for refund from IEPF Authority/ Claim for shares from IEPF' as the case may be. Kindly note that submission of documents to the Company is necessary to initiate the refund process.
- Form IEPF-5 completed in all respects will be verified by the Company and on the basis of Company's Verification Report, refund will be released by the IEPF Authority in favour of claimants' Aadhaar-linked bank account through electronic transfer and/ or the shares shall be credited to the demat account of the claimant, as the case may be.

11. Distribution of Shareholding:

Shareholding Pattern as on March 31, 2022

Number of Shares	No. of shareholders	% of Shareholders	No. of Shares*	% of Shares held
Upto - 500	84,910	90.26	7,938,702	3.04
501-1,000	4,361	4.64	3,499,503	1.34
1,001-2,000	2,091	2.22	3,200,562	1.23
2,001-3,000	779	0.83	2,023,466	0.78
3,001-4,000	355	0.38	1,287,267	0.49
4,001-5,000	315	0.33	1,499,725	0.57
5,001-10,000	582	0.62	4,423,121	1.70
10,001 and above	675	0.72	237,077,049	90.85
Total	94,068	100.00	260,949,395	100.00

12. De-materialization of shares and liquidity: As on March 31, 2022, 99.90% equity shares have been dematerialized and have reasonable liquidity on the BSE Limited and the National Stock Exchange of India Limited.



13. Outstanding Employee Stock Options & GDR, conversion date and likely impact on equity share capital is as under:

There are no outstanding GD₹ However, the Company has outstanding Employee Stock Options. For relevant disclosure refer to the "Share Capital and Listing" section in the "Director's Report".

14. Disclosure of Shares held in suspense account under Clause F of Schedule V to the SEBI (Listing Obligations and Disclosure Requirements) Regulations, 2015.

Refer to point No. 10 (A)(V) to the Directors' Report.

15. List of all credit ratings obtained by the Company along with any revisions thereto during the relevant financial year, for all debt instruments / fixed deposit program or any scheme or proposal involving mobilization of funds, whether in India or abroad.

Instrument	Credit Rating at the beginning of the year	Change in the Credit Rating as the end of the year
Non-Convertible Debentures	AA; Stable by CARE	AA; Stable by CARE
Commercial Papers	A1+ by Crisil & CARE	A1+ by Crisil & CARE

16. Plant locations of the Company and its subsidiaries

Pipe Plants	Village Versamedi, Tal-Anjar, DistKutch, Gujarat - 370110				
	Survey No. 228-229 Village Jamunia & Khejda, Dist. Raisen, Madhya Pradesh - 464551				
	KIADB Industrial Area, Gejjalagere, Taluka-Maddur, Dist Mandya, Karnataka -571428				
	Village Jolva and Vadadla, Near Dahej, Tal: Vagra, Dist: Bharuch, Gujarat - 392130				
	9301 Frazier Pike, Little Rock, Arkansas 72205 (Subsidiary's plant in the US)				
Concrete Weight Coating Plant	Village Versamedi, Tal-Anjar, DistKutch, Gujarat - 370110 (Subsidiary's Plant in India)				
Pig Iron project under implementation phase	Village Versamedi, Tal-Anjar, DistKutch, Gujarat - 370110 (Subsidiary's Plant in India)				
DI Pipe project under implementation phase	Village Versamedi, Tal-Anjar, DistKutch, Gujarat - 370110 (Subsidiary's Plant in India)				
TMT project under implementation phase	Village Versamedi, Tal-Anjar, DistKutch, Gujarat - 370110 (Subsidiary's Plant in India)				
DRI, Billets	Village Versamedi, Tal-Anjar, DistKutch, Gujarat - 370110				
WSSL-Integrated facility for making steel and seamless pipes/ tubes	Plot No.1, G.I.D.C Industrial Estate, Valia Road, Jhagadia, Dist. Bharuch, Gujarat - 393110 (Subsidiary's Plant in India)				

17. Address for correspondence

The Company Secretary, Compliance Officer and Nodal Officer

Welspun Corp Limited

5th Floor, Welspun House,

Kamala Mills Compound,

Senapati Bapat Marg, Lower Parel (W), Mumbai - 400 013.

Tel: +91-22-66136000; +91-22-24908000, Fax: +91-22-24908020 /21

e-mail: CompanySecretary_WCL@welspun.com

MIHEN HALANI & ASSOCIATES

PRACTICING COMPANY SECRETARIES

A-501/L, Jaswanti Allied Business Centre, Next to Hotel Khwaishh Presidency, Kachpada, Ramchandra Lane Extn. Road, Malad (West), Mumbai - 400 064

■: 022 - 6236 0279 ■: mihenhalani@gmail.com

Certificate of Practicing Company Secretary on Corporate Governance Report

To, The Members,

WELSPUN CORP LIMITED CIN: L27100GJ1995PLC025609

We have examined the compliance of conditions of Corporate Governance by WELSPUN CORP LIMITED ("the Company"), for the year ended on March 31, 2022, as stipulated in Regulation 17 to 27 and clauses (b) to (i) of sub-regulation (2) of regulation 46 and para C, D and E of Schedule V of SEBI (Listing Obligations and Disclosure Requirements) Regulations, 2015.

The compliance of conditions of Corporate Governance is the responsibility of the management. Our examination was limited to procedure and implementation thereof, adopted by the Company for ensuring the compliance of the conditions of the Corporate Governance. It is neither an audit nor an expression of opinion on the financial statements of the Company.

In our opinion and to the best of our information and according to the explanations as given to us, we certify that the Company, to the extent applicable, has complied with the conditions of Corporate Governance as stipulated in Regulations 17 to 27, clauses (b) to (i) of sub-regulation (2) of Regulation 46 and Para C, D and E of Schedule V of SEBI (Listing Obligations and Disclosure Requirements) Regulations, 2015

We state that in respect of investor's grievance received during the year ended March 31 2022, the Registrar and Transfer Agent of the Company have certified that as at March 31, 2022, there were no investors' grievances remaining unattended / pending to the satisfaction of the investor.

We further state that such compliance is neither an assurance as to the future viability of the Company nor the efficiency or effectiveness with which the management has conducted the affairs of the Company.

For MIHEN HALANI & ASSOCIATES

Practicing Company Secretaries

Sd/-

Mihen Halani

(Proprietor) CP No: 12015 FCS No: 9926

UDIN: F009926D000409094

Date: May 27, 2022 Place: Mumbai



MIHEN HALANI & ASSOCIATES

PRACTICING COMPANY SECRETARIES

A-501/L, Jaswanti Allied Business Centre, Next to Hotel Khwaishh Presidency, Kachpada, Ramchandra Lane Extn. Road, Malad (West), Mumbai - 400 064

■: 022 - 6236 0279 ■: mihenhalani@gmail.com

CERTIFICATE OF NON-DISQUALIFICATION OF DIRECTORS

(pursuant to Regulation 34(3) and clause (10)(i) of Para C of Schedule V to the SEBI (Listing Obligations and Disclosure Requirements) Regulations, 2015)

To.

The Members,

WELSPUN CORP LIMITED
CIN: L27100GJ1995PLC025609
Welspun City, Village Versamedi,

Taluka - Anjar, Dist. Kutch, Gujarat - 370 110

We have examined the relevant registers, records, forms, returns and disclosures received from the Directors of WELSPUN CORP LIMITED bearing CIN - L27100GJ1995PLC025609 and having registered office at Welspun City, Village Versamedi, Taluka Anjar, Dist. Kutch, Gujarat - 370 110, India (hereinafter referred to as "the Company"), produced before us by the Company for the purpose of issuing this Certificate, in accordance with Regulation 34(3) read with Schedule V Para-C Sub clause 10(i) of the Securities Exchange Board of India (Listing Obligations and Disclosure Requirements) Regulations, 2015.

In our opinion and to the best of our information and according to the verifications (including Directors Identification Number (DIN) status at the portal of the Ministry of Corporate Affairs at "www.mca.gov.in") as considered necessary and explanations furnished to us by the Company and its officers, we hereby certify that none of the Directors on the Board of the Company as stated below for the Financial Year ending on March 31, 2022 have been debarred or disqualified from being appointed or continuing as Director of companies by the Securities and Exchange Board of India, Ministry of Corporate Affairs or any such other Statutory Authority.

Sr. No. Name of Director DIN Design		Designation	Date of Appointment In Company	
1	Mr. Balkrishan Goenka	00270175	Non-Executive - Non Independent Director	26.04.1995
2	Mrs. Dipali Goenka	00007199	Non-Executive - Non Independent Director	29.10.2020
3	Mr. Rajesh Rameshkumar Mandawewala	00007179	Non-Executive - Non Independent Director	26.04.1995
4	Mr. Vipul Mathur	07990476	Managing Director	01.12.2017
5	Ms. Revathy Ashok	00057539	Non-Executive - Independent Director	07.08.2014
6	Ms. Amita Misra	07942122	Non-Executive - Independent Director	22.10.2019
7	Mr. Desh Raj Dogra	00226775	Non-Executive - Independent Director	10.02.2017
8	Mr. Viswanathan Hariharan Kollengode	00391263	Non-Executive - Independent Director	28.10.2002

Ensuring the eligibility for the appointment / continuity of every Director on the Board is the responsibility of the management of the Company. Our responsibility is to express an opinion on these based on our verification. This certificate is neither an assurance as to the future viability of the Company nor of the efficiency or effectiveness with which the management has conducted the affairs of the Company.

For MIHEN HALANI & ASSOCIATES

Practicing Company Secretaries

Sd/-

Mihen Halani

(Proprietor) CP No: 12015 FCS No: 9926

UDIN: F009926D000409050

Date: May 27, 2022 Place: Mumbai

Business Responsibility and Sustainability Report (BRSR)

The SEBI circular SEBI/HO/CFD/CMD-2/P/CIR/2021/562 has stated that with effect from the financial year 2022-2023, filing of BRSR shall be mandatory for the top 1,000 listed companies (by market capitalization) and shall replace the existing BRR. Filing of BRSR is voluntary for the financial year 2021-22. As a proactive measure to adapt to changing regulatory requirements, we have attempted to map our existing ESG information with the requirements of BRSR. In addition to BRSR, we are also reporting Business Responsibility Report (BRR) as per mandates.

WELSPUN'S APPROACH TO BUSINESS RESPONSIBILITY AND SUSTAINABILITY

As the method's to assessing business performance evolves rapidly, their commitment and action with respect to environmental, social, and governance (ESG) principles have come into prominence. Welspun Corp Limited (WCL) believes in conducting its operations sustainably and aligning business with ESG objectives to enable value creation for all our stakeholders and to preserve the natural ecosystem for future generations.

At WCL, we build stakeholder value by taking responsibility for our operations and ensuring positive impacts in the ecosystem in which we operate, while ensuring the highest standards in product quality and fulfilling customer needs. The key pillars of business responsibility at WCL are: Governance, Protecting the Planet, Customer Centricity, Creating Healthy Communities, Empowering Our People and Collaborating with Stakeholders.

We believe that a sustainability centric approach is foundational to business responsibility and is instrumental in the coming together of economic, environmental and social dimensions that are essential to building a future ready organization and making a lasting positive impact on our stakeholders, operations and the natural ecosystem. Thus, we have integrated ESG goals into our overall business strategy to reinforce our market position, deliver financial performance, secure long-term value for our stakeholders and promote environmental preservation.

WCL is strongly committed to maintaining the highest standards of corporate governance, transparency and fairness in all matters related to the business and stakeholder engagement. A performance-driven successful business is governed by a defined structure of authorities guided by fundamental policies to operate ethically and create value. These policies are brought together as an assurance for WCL to enhance its integrity through a professional and mature work environment. We intend to build on these policies along our journey, and as we mature.

In light of our commitment to being a responsible business and growing sustainably, we have established an ESG committee at the Board level and have formulated plans for initiatives to be implemented across Environment. Social and Governance dimensions. Further, redefined we have governance of Environment and Social aspects across organizational levels and this is helping to propel us towards meeting our commitments on carbon, water, waste, supply chain and CSR.

Operational excellence, high standards of compliance and a performance driven culture are prioritized at WCL. Our manufacturing facilities are certified for quality management system, environmental management system, occupational health, and safety management system. The certifications include: APIQR, SPECQI, ISO-9001, ISO/TS-29001, AD 2000-Markblatt, HPOIEN / ISO 3834-3, ISO-14001 and ISO-45001. Our processes aim for maximum asset utilization and most of our products are made from externally procured plates and coils and make limited use of natural resources as raw materials. We continue to work towards greater resource efficiency by leveraging innovation, technology, R&D expertise and recovery and recycling methods.

Aligning with our commitment to minimizing the environmental impact of our operations, we have adopted a detailed risk assessment process that forms a part of our Enterprise Risk Management (ERM) framework. The process includes a detailed evaluation of all our processes, raw materials, products and services and helps to identify and measure the significance of Environmental Aspects and Associated Impacts. Our environmental performance is continuously monitored to ensure that it complies with regulatory requirements and we regularly submit compliance reports to relevant authorities to communicate our performance.

We are working to minimize the use of energy in our production and processing operations. We have put into action measures for energy efficiency and aim for carbon neutral status by employing renewable energy



and negating emissions with carbon offset programs. To this end, we have also taken steps in logistics that allow for greater efficiency in transporting materials and thereby reduce GHG emissions.

Our processes are not water intensive and we do not have a significant impact on water bodies through water withdrawal. The major industrial usage of water is for coating applications on line pipes while our offices use municipal supply water for domestic purposes such as drinking, cleaning, flushing, etc. We measure and monitor the quantity of water consumed across all our business locations and operations. WCL aims to ensure water stewardship by identifying operations where water conservation techniques can be implemented and by using recycled water to limit water consumption.

In order to reduce the impact of waste generated by our operations on the environment, we have adopted the 3R approach (i.e., Reduce, Reuse, Recycle) to monitor the waste generated and identify areas for waste reduction, recycling and reuse. All waste is segregated, treated, and disposed appropriately, in line with guidelines from Pollution Control Boards

For us to be truly sustainable, it is imperative that our value chain is equally a part of this journey. We recognize the need to take on board our supply chain and support necessary capacity building to enhance their ESG performance. Therefore, training in Environment and Social aspects and supplier assessments are among some of the steps we have articulated to develop a sustainable supply chain. We regularly evaluate our vendors on required quality standards to ensure the highest standards in material procurement. As our products depend on customer-specific requirements, we engage with a limited supplier base to procure high-quality materials. However, we encourage and promote local procurement for other components used in our processes. This not only lends to reducing the environmental impact of our procurement practices, but also supports employment and continued livelihoods in the communities surrounding our operations.

WCL's employees are our greatest asset, and we believe our diverse workforce contributes significantly to the innovation and creativity that fuels our growth strategy. We make equal opportunities available for all our employees, regardless of race, religion, gender, age, nationality, or disability. Our approach to learning and development aims to inculcate new competencies and enhance existing skills that address our people's development needs as well as our business goals.

Ensuring a healthy and safe work environment is accorded high priority and a culture of safety is driven by the top management and executed at every level through the EHS Management System. WCL is accredited for ISO 45001 that enables risk assessment of all activities for achieving organizational HSE goals. We have a well-established Occupational Health, Safety and Environment (OHSE) policy, and Safety Committees at the facilities ensure compliance with regulations and deliver safety trainings to our employees and contract staff.

Corporate Social Responsibility (CSR) is ingrained into our business strategy. Our CSR contributions are aimed towards creating a positive impact on the lives of the less privileged through well-planned initiatives and key focus areas. Our social mission is enshrined within the 3Es, namely, Education, Empowerment and Environment & Health. WCL's CSR activities are carried out through the Welspun Foundation for Health and Knowledge (WFHK) in areas such as strengthening educational foundation, improving access to healthcare services, empowering people, and preserving the environment.

In the coming years, our strategic focus would be to undertake action and allocate adequate resources to achieve our ESG goals in alignment with associated business goals:

- Energy-efficiency measures, prioritizing renewable energy strategies
- Effects on the wellbeing and prosperity of employees and stakeholders
- Monitoring targets and communicate to stakeholders on a timely basis while prioritizing our Environment and Social goals
- Sustainable supply chain program
- Strengthening organization's reputation through strategic stakeholder engagement and facilitating collaborations

Each phase of our ESG action is a holistic long-term vision aligned with our business, social and environmental objectives aimed at establishing a healthy ecosystem of economic growth and societal value creation. As we move into the future, ESG will be the cornerstone of our financial success, competitive advantage, and future accomplishments.

SECTION A - GENERAL DISCLOSURES

I. Details of the listed entity

Corporate Identity number:	L27100GJ1995PLC025609
Name of the Listed Entity:	Welspun Corp Limited
Year of incorporation:	1995
Registered office address:	Welspun City, Village Versamedi, Taluka Anjar, Dist. Kutch, Gujarat-370110
Corporate address:	Welspun House, 5th Floor, Kamala Mills Compound, Senapati Bapat Marg, Lower Parel, Mumbai - 400 013
E-mail:	CompanySecretary_WCl@welspun.com
Telephone:	+91 22 6613 6000
Website:	www.welspuncorp.com
Financial year for which reporting is being done:	April 1, 2021 to March 31, 2022
Name of the Stock Exchange(s) where shares are listed:	National Stock Exchange of India & BSE Limited
Paid-up Capital:	₹ 4,819,862,685 divided in to 260,949,395 Equity Shares of ₹ 5 each fully paid-up and 351,511,571 Preference Shares of ₹ 10 each fully paid-up
Name and contact details (telephone, email address) of the person who may be contacted	Mr. Alok Mishra - Group Head - Sustainability + 91 22 6613 5936
in case of any queries on the BRSR report:	alok_mishra@welspun.com
Reporting boundary:	The Environmental data is reported for the line pipe & coating operations of at locations (Anjar, Bhopal, Mandya and Dahej) of Welspun Corp Limited for period from 01, April 2021 to 31, March 2022. The head count metrics includes all employees of WCL in India (excluding WSSL).

II. Products/services

14. Details of business activities (accounting for 90% of the turnover):

S. No.	Description of Main Activity	Description of Business Activity	% of Turnover of the entity
i.	Welspun Corp Ltd, is in the business of manufacturing of tubes, pipes and hollow profiles and of tube or pipe fittings of cast-iron/cast-steel	The products are industrial B2B products that are engineered to order and hence very specific to the project for which they are to be used.	100%

15. Products/Services sold by the entity (accounting for 90% of the entity's Turnover):

S. No.	Product/Service	NIC Code	% of total Turnover contributed
i	Welded Pipes	24,311	
ii	Induction Bends		
iii.	Pipe Coating Systems		

III. Operations

16. Number of locations where plants and/or operations/offices of the entity are situated:

Location	Number of plants	Number of offices	Total
National	4 - (Anjar, Dahej, Mandya & Bhopal)	1 - Mumbai	5
International	Pipe Coating Systems	2- Houston, Mauritius	3



17. Markets served by the entity:

a. Number of locations

Locations	Number		
National (No. of states)	Available across India (28 states)		
International (No. of countries)	Australia, UAE, Iraq, Nepal, and Canada		

- b. What is the contribution of exports as a percentage of the total turnover of the entity? Contribution of exports is 41% of the total turnover.
- A brief on types of customers
 WCL trades its products in the B2B segment, and its customers comprises leaders of the oil and gas sector like Shell, Saudi Aramco, TOTAL, Chevron to name a few.

IV. Employees

- 18. Details as at the end of Financial Year:
 - a. Employees and workers (including differently abled):

S.	Particulars	Total	Mal	le	Female	
No.		(A)	No. (B)	% (B/A)	No. (C)	% (C/A)
Em	ployees					
1.	Permanent (D)	1,190	1,122	94.3%	68	5.7%
2.	Other than Permanent (E) (interns, trainees, part time employees, etc.)	262	231	88.2%	31	11.8%
3.	Total employees (D + E)	1,452	1,353	93.2%	99	6.8%
Wo	rkers					
4.	Permanent (F)	1,278	1,268	99.2%	10	0.8%
5.	Other than Permanent (G) (contract)	801	784	97.9%	17	2.1%
6.	Total workers (F + G)	2,079	2,052	98.7%	27	1.3%

b. Differently abled Employees and workers:

S.	Particulars	Total	Ма	le	Fem	nale
No.		(A)	No. (B)	% (B/A)	No. (C)	% (C/A)
DIF	FERENTLY ABLED EMPLOYEES					
1.	Permanent (D)	5	5	100.0%	0	0.0%
2.	Other than Permanent (E)	1	1	100.0%	0	0.0%
3.	Total differently abled employees (D + E)	6	6	100.0%	0	0.0%
DIF	FERENTLY ABLED WORKERS					
4.	Permanent (F)	4	4	100.0%	0	0.0%
5.	Other than Permanent (G)	0	0	-	0	-
6.	Total differently abled workers (F + G)	4	4	100%	0	0.0%

19. Participation/Inclusion/Representation of women

Particulars	Total (A)	No. and percentag	e of Females
		No. (B)	% (B/A)
Board of Directors	8	3	38%
Key Management Personnel	3	0	0%

20. Turnover rate for permanent employees and workers

Particulars		FY 2021-22	
	Male	Female	Total
Permanent Employees	252	16	268
Permanent Workers	210	0	210

V. Holding, Subsidiary and Associate Companies (including joint ventures)

21. (a) Names of holding / subsidiary / associate companies / joint ventures

No. subsidiary / associate holding / Subsidiary / held by at column A	
-----------------------------------------------------------------------	--

Welspun Corp Limited has 11 subsidiaries as of 31st March 2022.

S. No.	Name of the holding / subsidiary / associate companies / joint ventures	Indicate whether holding/ Subsidiary/ Associate/ Joint Venture	% of shares held by listed entity	Does the entity indicated at column A, participate in the Business Responsibility initiatives of the listed entity? (Yes/No)
1	Welspun Tradings Limited (India)	Wholly Owned Subsidiary	100%	No, the subsidiaries manage and carry
2	Welspun Pipes Inc (USA)	Wholly Owned Subsidiary	100%	out their own BR initiatives in line with
3	Welspun Tubular LLC (USA)	Wholly Owned Subsidiary	100%	the legal requirements applicable to them.
4	Welspun Global Trade LLC (USA)	Wholly Owned Subsidiary	100%	_
5	Welspun Metallics Limited (India)	Wholly Owned Subsidiary	100%	
6	Welspun DI Pipes Limited (India)	Wholly Owned Subsidiary	100%	
7	Welspun Specialty Solutions Limited (Listed subsidiary in India)	Subsidiary	50.03%	
8	Anjar TMT Steel Private Limited (India)	Wholly Owned Subsidiary	100%	
9	Welspun Wasco Coatings Private Limited (India)	Joint-Venture	51%	_
10	Welspun Mauritius Holdings Limited (Mauritius)	Subsidiary	89.98%	
11	Mahatava Plastic Products & Building Materials Private Limited (India)	Wholly Owned Subsidiary	100%	_



VI. CSR Details

- 22. (i) Whether CSR is applicable as per section 135 of Companies Act, 2013: Yes
 - (ii) Turnover (in ₹): ₹ 65,050 million
 - (iii) Net worth (in ₹): ₹ 45,280 million

VI. Transparency and Disclosures Compliances

23. Complaints/Grievances on any of the principles (Principles 1 to 9) under the National Guidelines on Responsible Business Conduct: *

Stakeholder group from	Grievance Redressal Mechanism in	FY 20	021-22
whom complaint is received	Place (Yes/No) (If Yes, then provide web-link for grievance redress policy)	Number of complaints filed during the year	Number of complaints pending resolution at close of the year
Communities		-	-
Investors (other than shareholders)	-	-	-
Shareholders	Yes (https://www.welspuncorp. com/system/downloads/ attachments/000/000/805/ original/Policy_on_ Investors%E2%80%99_Grievance_ Redressal_Mechanism10.03.2021. pdf?1615436668_	6	0
Employees and workers	Yes	0	0
Customers	Yes	6	4
Value Chain Partners	-	-	-
Other (please specify)	-	-	-

24. Overview of the entity's material responsible business conduct issues.

Please indicate material responsible business conduct and sustainability issues pertaining to environmental and social matters that present a risk or an opportunity to your business, rationale for identifying the same, approach to adapt or mitigate the risk along-with its financial implications, as per the following format

24. Overview of the entity's material responsible business conduct issues.

Please indicate material responsible business conduct and sustainability issues pertaining to environmental and social matters that present a risk or an opportunity to your business, rationale for identifying the same, approach to adapt or mitigate the risk along-with its financial implications, as per the following format

S. No.	Material issue identified	Indicate whether risk or oppor- tunity (R/O)	Rationale for identifying the risk / opportunity	In case of risk, approach to adapt or mitigate	Financial implications of the risk or opportunity (Indicate positive or negative implications)
	Climate Change	α		WCL has identified and assessed its physical and transition risks in line with recommendations provided by Task Force in Climate-Related Financial Disclosures (TCFD)	Negative Implication
8	Energy and Carbon	Œ	Accounting Standards Board (SASB), Global Reporting Initiative (GRI), ESG metrices, National Voluntary Guidelines (NVGs). This analysis has enabled in identifying the risks and	WCL has set a target to increase its renewable energy consumption to 20% by 2030 and be carbon neutral by 2040. The company has implemented various energy saving initiatives.	Negative Implication
M	Occupational Health & Safety	м		WCL has Safety Committees in its facilities that ensure adherence to WCL's Occupational Health, Safety and Environment (OHSE) policy, compliance with regulations and provide safety trainings to its employees and contract staff. Additionally, they access near-miss and other incidents at sites to identify the gaps in preventive risk mitigation, improving processes and procedures.	Negative Implication
4	Community development and engagement	0			
D.	Water management	œ.		WCL measures and monitors the quantity of water consumed across all its business locations and operations. WCL aims to ensure water stewardship by identifying operations where water conservation techniques can be implemented and using recycled water to limit water consumption. It also ensures proper treatment of wastewater from its facilities in line with applicable standards and regulations.	Negative Implication
9	Air emission	ď		Proper maintenance of power equipment. Maintain air to fuel ratio to avoid NOx generation.	
7	Governance, ethics & transparency	0			
_∞	Human Rights	α		Our Code of Conduct and Ethics Policy, Prevention of Sexual Harassment (PoSH) Policy, and HR practices covers aspects of human rights for WCL's operations and are extended to subsidiaries, suppliers and business partners.	Negative Implication
6	Product quality	0			



S. No.	Material issue identified	Indicate whether risk or oppor- tunity (R/O)	Rationale for identifying the risk / opportunity	In case of risk, approach to adapt or mitigate	Financial implications of the risk or opportunity (Indicate positive or negative implications)
01	Waste management	м		WCL has undertaken initiatives towards reducing waste generation and effectively segregate, treat and dispose it based on the type of waste generated in line with guidelines from Pollution Control Boards. It has adopted the 3R approach (i.e., Reduce, Reuse, Recycle) to monitor the waste generated from its operations and identify areas for waste reduction, recycling and reuse. All the metal scrap and e-waste from its sites are sent to authorized vendors promoting recycling of waste.	Negative Implication
E	Risk identification & management	α.		The Company has established a risk management policy that defines the overall risk management framework covering guidelines for risk identification, assessment, prioritization, mitigation and monitoring. The risk management committee of the Board oversees and reviews the risk management framework as well as the assessment of risks, its management and mitigation procedures. The committee reports its findings and recommendations to the Board.	Negative Implications
12	Economic performance and Business growth	0			
13	Customer centricity	0			
4	Compliance	С		Risk registers are developed for each location and drilled down to each function which includes the compliance aspects of business. Plant head and functional heads are responsible to manage the risks and ensure compliance to the regulatory requirements.	Negative Implications
15	Employee wellbeing	0			
16	Innovation	0			
17	Circular economy	0			
18	Sustainable product (Green Steel)	0			
61	Supply chain Sustainability/value chain	ч		WCL has implemented its Supplier Code of Conduct based on ESG parameters for its suppliers to adhere and follow. It regularly evaluates its vendors on required quality standards to ensure the highest standards in material procurement. The assessment procedures include screening on ISO, EMS certifications, supply chain management, labour practices, safety, in addition to quality, delivery and service ratings.	Positive Implication
20	Biodiversity and ecology	œ		Plantation initiatives through Welspun Foundation near all operation sites.	

SECTION B: MANAGEMENT AND PROCESS DISCLOSURES

Disclosure Questions	P 1	P 2	P 3	P 4	P 5	P 6	P 7	P 8	P 9
Policy and management	proce	sses							
1. a. Whether your entity's policy/ policies cover each principle and its core elements of the NGRBCs. (Yes/No)	Yes	Yes	Yes	Yes	Yes	Yes	No	Yes	Yes
b. Has the policy been approved by the Board? (Yes/No)	Yes	Yes	Yes	Yes	Yes	Yes	No	Yes	Yes
c. Web Link of the Policies, if available									
https://www.welspuncorp.com/resources									
2. Whether the entity has translated the policy into procedures. (Yes / No)	Yes	Yes	Yes	Yes	Yes	Yes	No	Yes	Yes
3. Do the enlisted policies extend to your value chain partners? (Yes/No)	Yes	Yes	Yes	No	Yes	Yes	No	Yes	Yes
certifications/ labels/ standards (e.g., Forest Stewardship Council, Fairtrade, Rainforest Alliance, Trustea) standards (e.g. SA 8000, OHSAS, ISO, BIS) adopted by your entity and mapped to each principle.				•		5001, UNGC guidelines and		lance.	
5. Specific commitments, goals and targets set by the entity with defined timelines, if any.				Assess 100% of all suppliers as per ESG compliant Code of Conduct		Carbon Neutrality – 20% RE by 2030 or Achieve carbon neutrality by 2040 To achieve water neutrality by 2040 To achieve Zero Waste to Landfill by 2040	t	Impact 20,00,000 lives chrough CSV by 2040	
6. Performance of the entity against the specific commitments, goals and targets along-with reasons in case the same are not met.				93% of critical suppliers assessed based on ESG compliant Code of Conduct		A 300KW solar park is planned for CAPEX 2022 to be setup at Anjar facility Achieved water intensity of 0.64 KL/MT in FY22 Achieved Zero Waste to Landfill in FY22	t	Impacted lives of 1,95,375 people through CSV	



Disclosure Questions P1 P2 P3 P4 P5 P6 P7	P 8	P 9
-------------------------------------------	-----	-----

Governance, leadership and oversight

7. Statement by director responsible for the business responsibility report, highlighting ESG related challenges, targets and achievements: Integrated Report >> Leadership messages

WCL is dedicated to cultivating a culture in which sustainability is woven into the very fabric of all that we do. We believe that a sustainability-centric approach is fundamental to business responsibility, and that it is pivotal in bringing together the economic, environmental, and social dimensions that are necessary for building a future-ready organisation and having a long-term positive impact on our stakeholders, operations, and natural ecosystem. We have integrated ESG objectives into our growth strategy and are convinced that working towards these goals will enable us to strengthen our market position, achieve financial performance, secure long-term value for our stakeholders, and support environmental preservation.

WCL evaluated its natural strengths, found areas for improvement, devised more effective techniques, and formed solid relationships. We constantly convert challenges into opportunities and leverage it's a strong balance sheet, outstanding governance framework, and maximum asset usage to maximize growth opportunities. The Company's solid financial position and execution expertise not only give WCL adequate room to deal with unexpected scenarios, but also enable us to explore and fund new business opportunities such as ductile iron pipes, that result in increased financial earnings and stability. Our emphasis on automation, digitization, and the development of our people, enables our business to grow from strength to strength and we are confident in our ability to maintain long-term focus while addressing immediate issues.

In keeping with our commitment to reducing the environmental impact of our business, we have implemented a rigorous risk assessment as part of our Enterprise Risk Management (ERM) framework. The procedure entails a thorough examination of all of our processes, raw materials, products, and services, as well as identifying and quantifying the importance of Environmental Aspects and Associated Impacts. Our environmental performance is constantly reviewed to ensure that it meets regulatory standards, and we submit compliance reports to the appropriate authorities on a regular basis to share our progress.

The Company recognises that climate change is not just an environmental issue but also a business risk. WCL thus focuses on identifying and mitigating environmental and social risks in its value chain. We have adopted renewable energy in our operations and will continue to track greenhouse gas emissions and remain committed to lowering our overall carbon footprint.

to lowering our overall ed		1-							
8. Details of the highest authority responsible for implementation	+ 91 22	2 6613 6	5000		ctor & CEO				
for implementation and oversight of the Business Responsibility policy (ies).	vipul_	mathur	@welspu	n.com					
9. Does the entity have a specified Committee of the Board/ Director responsible for decision making on sustainability related issues? (Yes / No). If yes, provide details.	Yes	Yes	Yes	No	Yes	Yes	No	Yes	Yes

Disclosure Questions	P 1	Р	2	Р3		P 4		P 5			P 6			Р	7	P 8	3	P 9
10. Details of Review of NGR	BCs	by th	e Co	mpany	/:													
				ether r nmitte Co		he Bo					quenc othe					early/	Quai	rterly/
	P1	P2	Р3	P4	P5	P6	P7	P8	Р9	P1	P2	Р3	P4	P5	Р6	P7	Р8	Р9
Performance against above policies and follow up action				Board	d Com	nmitte	е						(Quarte	erly			
Compliance with statutory requirements of relevance to the principles, and rectification of any noncompliances				Board	d Com	nmitte	е						(Quarte	erly			
	P 1	Р	2	P 3		P 4		P 5			P 6			Р	7	P 8	3	P 9
11. Has the entity carried out independent assessment/ evaluation of the working of its policies by an external agency? (Yes/No). If yes, provide name of the agency.									1	No								

SECTION C: PRINCIPLE WISE PERFORMANCE DISCLOSURE

Principle 1: Businesses should conduct and govern themselves with integrity in a manner that is Ethical, Transparent and Accountable

	Essential Indicators							
l. Percentage coverage by year:	by training and awareness programmes on any of the Principles during the financ							
Segment	Total number of Topics/ principles %age of persons in training and awareness covered under the respective category programmes held training and its impact covered by the awareness programmes							
Board of Directors	The Board members were taken through familiarisation programs which included							
Key Managerial Personnel	updates on:							
	1. Raw material (Principle 2)							
	2. Brands and Marketing (Principle 9)							
	3. Consumer Insights (Principle 9)							
	4. Business specific updates operational updates (Principle 6)							
	5. Different channels of customers (Principle 9)							
	6. CSR activities (Principle 8)							
	7. Code of conduct (Principle 1)							
Employees other than BoD and KMPs	The employees and workers were given training on health and safety (Principle 3), skill upgradation (Principle 3) and human rights (Principle 5)							



- 2. Details of fines / penalties / punishment / award / compounding fees / settlement amount paid in proceedings (by the entity or by directors / KMPs) with regulators / law enforcement agencies / judicial institutions, in the financial year, in the following format (Note: the entity shall make disclosures on the basis of materiality as specified in Regulation 30 of SEBI (Listing Obligations and Disclosure Obligations) Regulations, 2015 and as disclosed on the entity's website):
- Of the instances disclosed in Question 2 above, details of the Appeal/ Revision preferred in cases where monetary or non-monetary action has been appealed.

 NA
- 4. Does the entity have an anti-corruption or anti-bribery policy? If yes, provide details in brief and if available, provide a web-link to the policy.
 - Yes, WCL does have an anti-corruption and anti-bribery policy. The policy is available publicly on the following weblink: https://www.welspuncorp.com/system/downloads/attachments/000/000/981/original/3._WCL__ABAC_shorter_version_(1).pdf?1651060581
- 5. Number of Directors/KMPs/employees/workers against whom disciplinary action was taken by any law enforcement agency for the charges of bribery/ corruption:

	FY 2021-22
Directors	Nil
KMPs	Nil
Employees	Nil
Workers	Nil

6. Details of complaints with regard to conflict of interest:

	FY 2021-22
Number of complaints received in relation to issues of Conflict of Interest of the Directors	0
Number of complaints received in relation to issues of Conflict of Interest of the KMPs	0

7. Provide details of any corrective action taken or underway on issues related to fines / penalties / action taken by regulators/ law enforcement agencies/ judicial institutions, on cases of corruption and conflicts of interest.

ΝΑ

Leadership Indicators

 Awareness programmes conducted for value chain partners on any of the Principles during the financial year:

Total number of awareness programmes held	Total number of training and awareness programmes held	% age of value chain partners covered (by value of business done with each partner) under the awareness programmes
6	First Aid, QMS & SME courses with High Impact, Webinar on Environmental, Social and Governance	Anjar - Approx. 4% Bhopal - 27%

2. Does the entity have processes in place to avoid/ manage conflict of interests involving members of the Board? (Yes/No) If Yes, provide details of the same.

Yes. Annual Disclosures of interested parties and process to disclose conflict, if any, during the meeting held for consideration of proposal with interested party. Interested directors do not attend the agenda in which they have interest.

Principle 2: Businesses should provide goods and services in a manner that is sustainable and safe

Essential Indicators

 Percentage of R&D and capital expenditure (capex) investments in specific technologies to improve the environmental and social impacts of product and processes to total R&D and capex investments made by the entity, respectively

	FY 2021-22	Details of improvements in environmental and social impacts
R&D		25.2 million (Total R&D expense of the year).
Capex		Nil

- Does the entity have procedures in place for sustainable sourcing? (Yes/No)
 Yes
- 3. Describe the processes in place to safely reclaim your products for reusing, recycling and disposing at the end of life, for (a) Plastics (including packaging) (b) E-waste (c) Hazardous waste and (d) other waste.

Pro	oduct	Process to safely reclaim the product					
a.	Plastics (including packaging)	NA (Steel Being used for our product, which is 100% recycled)					
b.	E-Waste	Disposed to authorised recyclers.					
C.	Hazardous Waste	During Pipe coating Epoxy & paint cake Hazardous waste is generated which is transported to PCB (Pollution control board) approved vendors for Co processing.					
d.	Other Waste	Non-Hazardous Polyethylene (PE) waste generated during pipe coating and it is transported to local vendors for recycling & reprocessing. All other wastes are also transported to authorized recyclers					

4. Whether Extended Producer Responsibility (EPR) is applicable to the entity's activities (Yes / No). If yes, whether the waste collection plan is in line with the Extended Producer Responsibility (EPR) plan submitted to Pollution Control Boards? If not, provide steps taken to address the same.

No

If yes, whether the waste collection plan is in line with the Extended Producer Responsibility (EPR) plan submitted to Pollution Control Boards?

NA

Leadership Indicators

- Has the entity conducted Life Cycle Perspective / Assessments (LCA) for any of its products (for manufacturing industry) or for its services (for service industry)? If yes, provide details in the following format?
 No
- 2. If there are any significant social or environmental concerns and/or risks arising from production or disposal of your products / services, as identified in the Life Cycle Perspective / Assessments (LCA) or through any other means, briefly describe the same along-with action taken to mitigate the same.

NA



3. Percentage of recycled or reused input material to total material (by value) used in production (for manufacturing industry) or providing services (for service industry).

Indicate input material

Recycled or re-used input material to total material

FY 2021-22

4. Of the products and packaging reclaimed at end of life of products, amount (in metric tonnes) reused, recycled, and safely disposed, as per the following format:

	FY 2021-22						
	Re-used	Recycled	Safely disposed				
Plastics (including packaging)							
E-waste		NIA					
Hazardous Waste		NA					
Other Waste							

5. Reclaimed products and their packaging materials (as percentage of products sold) for each product category:

Indicate product category	Reclaimed products and their packaging materials as % of total products sold in respective category
NA	

Principle 3: Businesses should respect and promote the well-being of all employees, including those in their value chains

a. Details of	measures f	or the w	ell-being	g of em	oloyees:						
Category				%	of empl	oyees o	covered b	у			
	Total (A)		alth rance	Accident insurance		Maternity benefits		Paternity benefits		Day Care facilities	
		No. (B)	% (B/A)	No. (C)	% (C/A)	No. (D)	% (D/A)	No. (E)	% (E/A)	No. (F)	% (F/A
Permanent En	nployees										
Male	1217	1122	92%	1122	92%	0	0%	1217	100%	0	0%
Female	77	68	88%	68	88%	68	88%	0	0%	0	0%
Total	1294	1190	92%	1190	92%	68	5%	1217	94%	0	0%
Other than Pe	rmanent Er	nployee	es								
Male	231	0	0%	0	0%		0		0		0%
Female	31	О	0%	0	0%		0		0		0%
Total	262	0	0%	0	0%	0	0	0	0	0	0%

Category					% of wor	kers co	vered by	,			
	Total (A)		Health insurance		Accident insurance		Maternity benefits		ernity nefits		Care lities
		No. (B)	% (B/A)	No. (C)	% (C/A)	No. (D)	% (D/A)	No. (E)	% (E/A)	No. (F)	% (F/A)
Permanent w	orkers										
Male	1,268	937	74%	216	17%	0	0%	0	0%	0	0%
Female	10	7	70%	1	10%	7	70%	0	0%	0	0%
Total	1.278	944	74%	217	17%	7	1%	0	0%	0	0%

0%

0%

0%

0

0

0

0%

0%

0%

0

0

0

0%

0%

0%

0

0

0

0%

0%

0%

2. Details of retirement benefits, for Current FY*.

82

17

99

12

0

12

15%

0%

12%

0

0

0

Other than Permanent workers

Benefits	FY 2021-22				
	No. of employees covered as a % of total employees	No. of permanent workers covered as a % of total workers	Deducted and deposited with the authority (Y/N/NA)		
PF	100%	100%	YES		
Gratuity	100%	100%	YES		
ESI	4%	70%	YES		

3. Accessibility of workplaces: Are the premises / offices of the entity accessible to differently abled employees and workers, as per the requirements of the Rights of Persons with Disabilities Act, 2016? If not, whether any steps are being taken by the entity in this regard.

Yes

Male

Total

Female

4. Does the entity have an equal opportunity policy as per the Rights of Persons with Disabilities Act, 2016? If so, provide a web-link to the policy.

Yes.

 $https://welspungroup.sharepoint.com/PortalHRPolicy/Equal \% 20 Opportunity \% 20 Policy \% 20_V1.0.pdf \# search = equal$

5. Return to work and Retention rates of permanent employees and workers that took parental leave.

			Permanent	t Employees		
Gender	Total number of people returned after parental leave in FY	Total Number of people who took parental leave in FY	Return to work rate	Total Number of people retained for 12 months after returning from parental leave	Total number of people returned from parental leave in prior FY	Retention Rate
Male	20	20	100%	20	20	100%
Female	1	1	100%	1	0	0%
Total	21	21	100%	21	20	95%



5. Return to work and Retention rates of permanent employees and workers that took parental leave.

			Permanen	t Workers		
Gender	Total number of people returned after parental leave in FY	Total Number of people who took parental leave in FY	Return to work rate	Total Number of people retained for 12 months after returning from parental leave	Total number of people returned from parental leave in prior FY	Retention Rate
Male	0	0	0	0	0	Ο
Female	0	0	0	0	0	0
Total	0	0	0	0	0	0

6. Is there a mechanism available to receive and redress grievances for the following categories of employees and worker? If yes, give details of the mechanism in brief.

	Yes/No (If Yes, then give details of the mechanism in brief)
Permanent Workers	Yes. SA 8000 certified unit so system as per
Other than Permanent Workers	certification's requirement is implemented.
Permanent Employees	Anjar - SPT (Social Performance Team) is there
Other than Permanent Employees	which captures/ discusses such grievances.
	At Bhopal, we maintain Grievance Register.

7. Membership of employees and worker in association(s) or Unions recognised by the listed entity:

Category		FY 2021-22	
	Total employees / workers in respective category (A)	No. of employees / workers in respective category, who are part of association(s) or Union (B)	% (B / A)
Total Permanent Employees	1,191	0	0
- Male	1,123	0	0
- Female	68	0	0
Total Permanent Workers	1,278	414	33%
- Male	1,268	414	33%
- Female	10	0	0

8. Details of training given to employees and workers:

Category			FY 2021-22		
	Total (A)	On Health and	safety measures	On Skill u	ogradation
		No. (B)	% (B/A)	No. (C)	% (C/A)
Employees	_				
Male	1,123	729	65%	951	85%
Female	68	41	60%	60	88%
Others	262	2	1%	1	50%
Total	1,453	772	53%	1,070	74%
Permanent Workers					
Male	1,217	1,086	89%	998	82%
Female	10	10	100%	8	80%
Others	291	291	100%	0	0%
Total	1,518	1,387	91%	1,006	66%

9. Details of performance and career development reviews of employees and worker:

Category		FY 2021-22	
	Total (A)	No. (B)	% (B/A)
		No. (B)	% (B/A)
Employees			
Male	1,350	1,122	83%
Female	99	99	100%
Others	2	2	100%
Total	1,451	1,223	84%
Permanent Workers			
Male	2,052	1,268	62%
Female	27	0	0%
Others	291	0	0%
Total	2,370	1,268	54%

- 10. Health and safety management system:
- a. Whether an occupational health and safety management system has been implemented by the entity? (Yes/ No). If yes, the coverage such system?

Yes. HSE Management System is prepared with the integrated approach where all the 3 HSE factors are effectively managed to reduce risks in the workplace of company. The objective of a HSE Management System is to provide a structured management approach to control safety & environmental risks. Overall HSE management System have four level of documents as follow,

Level 1: Document: Health, Safety & Environmental Management System Manual

Level2: HSE Procedure Manual

Level 3: Operational Control Procedures

Level 4: HSE Document List

- b. What are the processes used to identify work-related hazards and assess risks on a routine and non-routine basis by the entity?
 - Step 1: Collect Existing Information about Workplace Hazards.
 - Step 2: Inspect the Workplace for Safety Hazards.
 - Step 3: Identify Health & Work-Related Hazards.
 - Step 4: Conduct Incident Investigations.
 - Step 5: Identify Hazards Associated with Emergency Situations.
- c. Whether you have processes for workers to report the work-related hazards and to remove themselves from such risks. (Y/N)

Yes

d. Do the employees/ worker of the entity have access to non-occupational medical and healthcare services? (Yes/ No)

Yes

11. Details of safety related incidents, in the following format:

Safety Incident/Number	Category	FY 2021-22 Current Financial Year
Lost Time Injury Frequency Rate (LTIFR)	Employees and Permanent workers	0.53
(per one million-person hours worked)	Contract Workers	0
Total recordable work-related injuries	Employees and Permanent workers	3
	Contract Workers	0



Safety Incident/Number	Category	FY 2021-22 Current Financial Year
No. of fatalities	Employees and Permanent workers	1
	Contract Workers	0
High consequence work-related injury	Employees	0
or ill-health (excluding fatalities)	Permanent Workers	0

The fatal incident at the plant was thoroughly investigated by the local HSE team member along with a cross functional plant operations team and the root cause of incident was identified. The team has revamped the concerned operational procedure and built in engineering controls to prevent future recurrence of such incidents at the plant. Minimizing manual interventions during such operations has also been adopted. Further focus on employee skill enhancement has also been adopted through repeated training and awareness sessions.

12. Describe the measures taken by the entity to ensure a safe and healthy workplace.

WCL provides trainings to its employees.

Reward employees for safe behaviour.

Partner with occupational clinicians.

Use labels and signs.

Keep things clean.

Make sure employees have the right tools and have regular equipment inspections.

Encourage stretch breaks.

Implement safety protocols from the start.

13. Number of Complaints on the following made by employees and workers:

	Filed during the year	Pending resolution at the end of year	Remarks
Working Conditions	Nil	Nil	Nil
Health & Safety	Nil	Nil	Nil

14. Assessments for the year:

% of your plants and offices that were assessed (by entity or statutory authorities or third parties)

practices

Health and safety 100% workplace assessments for the year F21-22 through,

- **1. INTERNAL AUDITS:** Once in a six-month, Internal Audit carried out by certified Internal Auditors.
- **2. EXTERNAL AUDIT:** Focus Audit and Certificate Renewal Audit successfully completed by accredited 3rd party audit firm M/s LRQA.
- **3. MONTHLY MANAGEMENT AUDIT:** Once in a month a complete safety audit conducted by respective Plant Head, HSE Head, other functional Head, Safety Champions and Plant team.
- **4. APEX COMMITTEE MEMBER'S PLANT VISIT:** With the objective of identifying the gaps in workplace management.

Working Conditions

The assessment of working conditions covers the entire premises including all operation & production activities, Health & hygienic, Admin and other office buildings, Canteen and Gurukul building, and Store.

15. Provide details of any corrective action taken or underway to address safety-related incidents (if any) and on significant risks / concerns arising from assessments of health & safety practices and working conditions

Hazard / Risk identification is a regular activity at the plant. Workplace hazards are identified and rectified by the plant EHS teams.

Leadership Indicators

- 1. Does the entity extend any life insurance or any compensatory package in the event of death of
- (A) Employees (Y/N) Yes
- (B) Permanent Workers (Y/N). Yes

Yes. All the employees are covered under the Social security Insurance Schemes and Medi-claim Insurance. In case of death or disablement, the nominee of the deceased employee (or the employee in case of disablement) is entitled for the compensation in accordance with the provisions of the Employees' Compensation Act. Further, the employee or his/her nominee is also entitled for the compensation under the "Employees' Deposit Linked Insurance Scheme" and under the "Associate Welfare Scheme".

2. Provide the measures undertaken by the entity to ensure that statutory dues have been deducted and deposited by the value chain partners.

Suppliers are assessed on ESG parameters and it is ensured that statutory requirements are met by the partners.

3. Provide the number of employees / workers having suffered high consequence work related injury / ill-health / fatalities (as reported in Q11 of Essential Indicators above), who have been are rehabilitated and placed in suitable employment or whose family members have been placed in suitable employment:

Category	FY 2021-22		
	Total no. of affected employees/ workers	No. of employees/workers that are rehabilitated and placed in suitable employment or whose family members have been placed in suitable employment	
Employees	0	0	
Permanent Workers	2	2	

4. Does the entity provide transition assistance programs to facilitate continued employability and the management of career endings resulting from retirement or termination of employment? (Yes/No)

Yes, for identified roles in reference to business requirement.

5. Details on assessment of value chain partners:

	% of value chain partners (by value of business done with such partners) that were assessed
Health and safety practices	50% of critical suppliers assessed
Working Conditions	50% of critical suppliers assessed

6. Provide details of any corrective actions taken or underway to address significant risks / concerns arising from assessments of health and safety practices and working conditions of value chain partners

Based on the severity of the findings of suppliers' assessment, suppliers are given a tentative time frame to close the findings with root-cause analysis and further correctional and corrective actions. We expect our suppliers to engage and improve their sustainability performance to achieve the larger goal of creating a sustainable value-chain. In case of a severe or major violation of our code of conduct, a follow-up assessment takes place based on or within the mutually agreed target date of completion of identified findings.

Principle 4: Businesses should respect the interests of and be responsive to all its stakeholders

Essential Indicators

1. Describe the processes for identifying key stakeholder groups of the entity.

Welspun continuously engages with its internal and external stakeholders regularly through structured mechanisms such as meetings, workshops, and one-on-one discussions and identifies the key stakeholder groups through timely feedback.



stakeholder group.

Business

partners /

suppliers and

Communities &

contractors

Customers

NGOs

No

Yes

No

Contract

meets,

Direct

CSR

Dedicated

initiatives,

assessments

qualification

Development

Applications,

Practices

Business

Stakeholder Group	Whether identified as Vulnerable & Marginalized Group (Yes/No)	Notice Board, Website),	engagement	Purpose and scope of engagement including key topics and concerns raised during such engagement
Investors	No	Quarterly results calls, Participation in investor conferences, Media releases and investor presentations	Quarterly	Financial performance, Capital allocation, Risk management
Government and regulators	No	Engagement on a need basis, Participation in industry level consultation groups, Participation in forums	Continuous	Compliance, Sustainable practices, Inclusive growth
Employees	No	Employee surveys, Team building workshop, Capacity building and training, Annual appraisals, Employee newsletters, Rewards and recognitions, Volunteering opportunities	Continuous	Professional growth, Diversity at the workplace, Leadership Connect sessions, Workplace safety, Equal opportunities, Work- life balance, Wages and benefits

agreements.

engagement,

Processes,

Programs

Multi-level

Development

team.

and

and

Membership in

CSR

Visits

Direct interactions, Supplier

projects

camps, Community need

Active Participation in Pre-

Visits and Presentations,

Participation in Product

for Specific Projects and

Relationship Management, Promoting Ethical Business

industry associations

Continuous

Continuous

Continuous

Payment

Compliance

cycles,

ethics,

rights

base,

over

Increasing

Solutions,

Collaboration.

Transparency

processing

Transparency,

Infrastructure

development,

Education & healthcare.

Environmental

protection, Employment

opportunities, Human

Providing Customized

Business

customer

competition.

Enhancing

Ethical

winning

List stakeholder groups identified as key for your entity and the frequency of engagement with each

Leadership Indicators

1. Provide the processes for consultation between stakeholders and the Board on economic, environmental, and social topics or if consultation is delegated, how is feedback from such consultations provided to the Board.

There is no mechanism for a direct consultation between board and stakeholders. The board is informed through the stakeholder relationship committee which receives the necessary feedback from stakeholders through the different business functions.

- 2. Whether stakeholder consultation is used to support the identification and management of environmental, and social topics (Yes / No). If so, provide details of instances as to how the inputs received from stakeholders on these topics were incorporated into policies and activities of the entity.
 - Yes. The initiatives of Wel-Shiksha which address the social concerns, Wel-Netrutva which addresses the health concerns and healthy life through organic green vegetable which addresses the environmental concerns were incorporated through stakeholder consultations.
- 3. Provide details of instances of engagement with, and actions taken to, address the concerns of vulnerable/marginalized stakeholder groups.
 - WCL has implemented initiatives like Wel-Shiksha and Wel-Netrutva to address the concerns of vulnerable groups like children and women in the community.

Principle 5: Businesses should respect and promote human rights

Essential Indicators

1. Employees and workers who have been provided training on human rights issues and policy(ies) of the entity, in the following format:

Category	FY 2021-22			
	Total (A)	No. of employees / workers covered (B)	% (B / A)	
Employees				
Permanent	846	21	2%	
Other than permanent	253	O	0%	
Total Employees	1,099	0	0%	
Workers				
Permanent	997	0	0%	
Other than permanent	510	0	0%	
Total Workers	1,507	0	0%	

2. Details of minimum wages paid to employees and workers, in the following format:

Category			FY 2021-22			
	Total (A)	Equal to Mir	nimum Wage	More than Mi	More than Minimum Wage	
	-	No. (B)	% (B/A)	No. (C)	% (C/A)	
Employees						
Permanent						
Male	1122		0%	1122	100%	
Female	68		0%	68	100%	
Other than Permanent						
Male	228		0%	228	100%	
Female	31		0%	31	100%	
Workers						
Permanent						
Male	1268	61	5%	898	71%	
Female	10	0	0%	10	100%	
Other than Permanent						
Male	784		0%	784	100%	
Female	0	0	0	0	0	



3. Details of remuneration/salary/wages, in the following format:

	Male		Female	
	Number	Median remuneration/ salary/ wages of respective category (in INR)	Number	Median remuneration/ salary/ wages of respective category (in INR)
Board of Directors (BoD)	5		3	
Key Managerial Personnel	3	18,457,500	0	
Employees other than BoD and KMP	1,149	606,620	70	471,570
Permanent Workers	1,230	268,518	10	216,000

4. Do you have a focal point (Individual/ Committee) responsible for addressing human rights impacts or issues caused or contributed to by the business? (Yes/No)

The HR team responds to any issues raised on human rights.

5. Describe the internal mechanisms in place to redress grievances related to human rights issues.

The issues related to human rights can be raised through the site representatives who then pass on the grievance to local HR / sustainability team who work towards the resolution of grievance.

6. Number of Complaints on the following made by employees and workers:

Category	FY 2021-22		
	Filed during the year	Pending resolution at the end of year	
Sexual Harassment	0	0	
Discrimination at workplace	0	0	
Child Labour	0	0	
Forced Labour/Involuntary Labour	0	0	
Wages	0	0	
Other human rights related issues	0	0	

- 7. Mechanisms to prevent adverse consequences to the complainant in discrimination and harassment cases.

 Internal Complaint Committee for POSH
- 8. Do human rights requirements form part of your business agreements and contracts? (Yes/No)
 Supplier Code of Conduct is in place which looks after the aspects of human rights issues and the same is duly signed and acknowledged by the suppliers as a commitment to the code of conduct.
- 9. Assessments for the year:

% of your plants and offices that were assessed (by entity or statutory authorities or third parties)
As per SA 8000: 2 Plants were assessed: Anjar + Dahej
As per SA 8000: 2 Plants were assessed: Anjar + Dahej
As per SA 8000: 2 Plants were assessed: Anjar + Dahej
As per SA 8000: 2 Plants were assessed: Anjar + Dahej
As per SA 8000: 2 Plants were assessed: Anjar + Dahej

10. Provide details of any corrective actions taken or underway to address significant risks / concerns arising from the assessments at Question 9 above.

There were no corrective actions taken since there were 0 concerns arising from the assessments.

Leadership Indicators

 Details of a business process being modified / introduced as a result of addressing human rights grievances/ complaints.

There have been no instances of business process being modified / introduced as a result of addressing human rights grievances/complaints.

2. Details of the scope and coverage of any Human rights due diligence conducted.

SA 8000 certified Anjar, Dahej units

3. Is the premise/office of the entity accessible to differently abled visitors, as per the requirements of the Rights of Persons with Disabilities Act, 2016?

Yes, we have provided facilities for differently abled Visitors at Admin Block, Anjar.

4. Details on assessment of value chain partners:

	% of value chain partners (by value of business done with such partners) that were assessed
Sexual Harassment	50% of critical suppliers
Discrimination at workplace	50% of critical suppliers
Child Labour	50% of critical suppliers
Forced Labour/Involuntary Labour	50% of critical suppliers
Wages	50% of critical suppliers
Others - please specify	50% of critical suppliers
	Aspects covered:
	 Freedom of association and Collective Bargaining
	 Environment Management and Compliance
	Health and Safety
	Business Ethics

5. Provide details of any corrective actions taken or underway to address significant risks / concerns arising from the assessments at Question 4 above.

NA

Principle 6: Businesses should respect and make efforts to protect and restore the environment

	Leadership Indicators Joules or multiples) and energy intensity, in the following forr
Details of total energy consumption (iii	Jodies of Multiples) and energy intensity, in the following form
Parameter	FY 2021-22
Total electricity consumption (in GJ)	257,493
Total fuel consumption (in GJ)	51,927
Energy consumption	
Total energy	309,421
Energy intensity per rupee of turnover (Total energy	4.75 GJ per ₹ million

Note: Indicate if any independent assessment/ evaluation/assurance has been carried out by an external agency? (Y/N) If yes, name of the external agency.

No



 Does the entity have any sites / facilities identified as designated consumers (DCs) under the Performance, Achieve and Trade (PAT) Scheme of the Government of India? (Y/N) If yes, disclose whether targets set under the PAT scheme have been achieved. In case targets have not been achieved, provide the remedial action taken, if any.

Yes, the following plants is registered as designated consumers under PAT scheme of Government of India: WCL Anjar (PAT Cycle II)

3. Provide details of the following disclosures related to water, in the following format:

Parameter	FY 2021-22
Water withdrawal by source (in kilolitres)	
(i) Surface water	
(ii) Groundwater	
(iii) Third party water (Municipal Water Supply)	311,118
(iv) Seawater / desalinated water	
(v) Others	
Total volume of water withdrawal (in kilolitres) (i + ii + iii + iv + v)	311,118
Total volume of water consumption (in kilolitres)	311,118
Water intensity per rupee of turnover (Water consumed KL / turnover)	4.78 KL per ₹ million

Note: Indicate if any independent assessment/ evaluation/assurance has been carried out by an external agency? (Y/N) If yes, name of the external agency.

No

4. Has the entity implemented a mechanism for Zero Liquid Discharge? If yes, provide details of its coverage and implementation.

No

5. Please provide details of air emissions (other than GHG emissions) by the entity, in the following format:

Parameter	Please specify unit	FY 2021-22
NOx	MT	10
SOx	MT	6
Particulate matter (PM)	MT	77
Persistent organic pollutants (POP)	-	-
Volatile organic compounds (VOC)	-	-
Hazardous air pollutants (HAP)	-	-
Others - please specify		-

Note: Indicate if any independent assessment/ evaluation/assurance has been carried out by an external agency? (Y/N) If yes, name of the external agency.

Yes. The external agency hired for assessment is M/s Royal Environment Auditing & Consultancy Service.

6. Provide details of greenhouse gas emissions (Scope 1 and Scope 2 emissions) & its intensity, in the following format

Parameter	Unit	FY 2021-22
Total Scope 1 emissions (Break-up of the GHG into CO2, CH4, N2O, HFCs, PFCs, SF6, NF3, if available)	Metric tonnes of CO2 equivalent	3,365
Total Scope 2 emissions (Break-up of the GHG into CO2, CH4, N2O, HFCs, PFCs, SF6, NF3, if available)	Metric tonnes of CO2 equivalent	92,435
Total Scope 1 and Scope 2 emissions per rupee of turnover	Tonne CO2 per INR	1.47 tCO2e per ₹ million

Note: Indicate if any independent assessment/ evaluation/assurance has been carried out by an external agency? (Y/N) If yes, name of the external agency.

No

- 7. Does the entity have any project related to reducing Green House Gas emission? If Yes, then provide details. A solar park of 300KW is being planned to be setup at Anjar facility. WCL has also taken several energy conservation measures like installing variable frequency Drives, digital temperature controllers, retrofitting LED lights, replacing the use of furnace oil and LPG with natural gas, switching to efficient pumps and improvements in the HVAC system.
- 8. Provide details related to waste management by the entity, in the following format:

Parameter		FY 2021-22
Total Waste generated (in metric tonnes)		
Plastic waste (A)		691 MT
E-waste (B)		-
Bio-medical waste (C)		-
Construction and demolition waste (D)		-
Battery waste (E)		1.3 MT
Radioactive waste (F)		-
Other Hazardous waste. Please specify, if any. (G)	1.	ETP Sludge: 14 MT
1. Grease	2.	Expander Sludge: 48 MT
2. Used Oil	3.	Paint waste cutback tape: 45 M7
3. ETP Sludge	4.	Paint Cake: 205 MT
4. Dry ink waste	5.	Used waste oil: 5 MT
5. Waste containing oil	6.	Empty barrels/containers contaminated with hazardous chemicals /waste: 81 MT
	7.	Cotton Waste: 0.2 MT
	8.	Process Waste: 20 MT
Other Non-hazardous waste generated (H).	1.	MS Scrap: 12955 MT
Please specify, if any.	2.	Other than MS scrap: 1382 MT
(Break-up by composition i.e., by materials relevant to the sector)	3.	Wooden pallets: 153 MT
Total (A+B + C + D + E + F + G + H)		600 MT



Parameter	FY 2021-22
For each category of waste generated, total verecovery operations (in metric tonnes)	waste recovered through recycling, re-using or other
(i) Recycled	MS Scrap: 12955
(ii) Re-used	Wooden pallets: 153
(iii) Other recovery operations	
Total	13,108
For each category of waste generated, tot (in metric tonnes)	al waste disposed by nature of disposal method
Category of waste	
(i) Incineration	332
(ii) Landfilling	
(iii) Other disposal operations	2,160 (Sold to authorised recycler)
Total	2,492

Note: Indicate if any independent assessment/ evaluation/assurance has been carried out by an external agency? (Y/N) If yes, name of the external agency

No

- 9. a. Briefly describe the waste management practices adopted in your establishments.
 - 1. All generated different types of waste have been managed and handled as per their characteristic i.e., Non-hazardous & Hazardous.
 - 2. Collection of different types of wastes into the waste bins, temporary Storage yard at each plant level and designated Waste Storage Yard are identified.
 - 3. Standard Operating Procedure (SOP) has been developed for smooth operation, handling, and transportation.
 - 4. Wastes are transported to the Vendor or Recycler authorized by Pollution Control Boards.
 - 5. Opted co-processing disposal practice for major hazardous waste class over to incineration for superior environmental performance.
 - b. Describe the strategy adopted by your company to reduce usage of hazardous and toxic chemicals in your products and processes and the practices adopted to manage such wastes.

Reduction of Paint waste:

Reduction in Hose length of Mixed Paint from 1500 mm to 1250 mm.

Optimizing Flushing time by Timer based automation.

10. If the entity has operations/offices in/around ecologically sensitive areas (such as national parks, wildlife sanctuaries, biosphere reserves, wetlands, biodiversity hotspots, forests, coastal regulation zones etc.) where environmental approvals / clearances are required, please specify details in the following format:

S. No.	Location of operations/offices	Type of operations	Whether the conditions of environmental approval / clearance are being complied with? (Y/N) If no, the reasons thereof and corrective action taken, if any.		
	Not applicable as there are no operations near above-mentioned zones.				

11. Details of environmental impact assessments of projects undertaken by the entity based on applicable laws, in the current financial year:

Name and brief details of project	EIA Notification No.	Date	Whether conducted by independent external agency (Yes / No)	Results communicated in public domain (Yes / No)	Relevant Web link
		No EIA ur	ndertaken in FY 2021-22		

12. Is the entity compliant with the applicable environmental law/ regulations/ guidelines in India, such as the Water (Prevention and Control of Pollution) Act, Air (Prevention and Control of Pollution) Act, Environment protection act and rules thereunder (Y/N). If not, provide details of all such non-compliances, in the following format:

Yes

S. No.	Specify the law / regulation / guidelines which was not complied with	Provide details of the non- compliance	Any fines / penalties / action taken by regulatory agencies such as pollution control boards or by courts	Corrective action taken if any
			NA	

Leadership Indicators

I. Provide break-up of the total energy consumed (in Joules or multiples) from renewable and non-renewable sources, in the following format:

Parameter	FY 2021-22	
From renewable sources		
Total electricity consumption (in GJ) (A)	-	
Total fuel consumption (B)	-	
Energy consumption through other sources (C)	-	
Total energy consumed from renewable sources (A+B+C) (in GJ)	-	
From non-renewable sources		
Total electricity consumption (in GJ) (D) 2,57,493	257,493	
Total fuel consumption (E) (in GJ)	51,927	
Energy consumption through other sources (F)		
Total energy consumed from non-renewable sources (D+E+F) (in GJ)	309,421	

Note: Indicate if any independent assessment/ evaluation/assurance has been carried out by an external agency? (Y/N) If yes, name of the external agency.

No

2. Provide the following details related to water discharged:

Parar	meter	FY 2021-22		
Water discharge by destination and level of treatment (in kilolitres)				
(i) 7	o Surface water			
-	No treatment			
-	With treatment - please specify level of treatment	Treatment - STP & ETP		
		Quantity - 5,622 KL		
(ii) T	o Groundwater			
-	No treatment			
_	With treatment - please specify level of treatment			



Parameter	FY 2021-22	
(iii) To Seawater		
- No treatment		
- With treatment - please specify level of treatment	Treatment - STP & ETP	
	Quantity - 94,290 KL	
(iv) Sent to third parties		
- No treatment		
- With treatment - please specify level of treatment		
(v) Others		
- No treatment		
- With treatment - please specify level of treatment		
Total water discharged (in kilolitres)	99,912	

Note: Indicate if any independent assessment/ evaluation/assurance has been carried out by an external agency? (Y/N) If yes, name of the external agency.

No

- 3. Water withdrawal, consumption and discharge in areas of water stress (in kilolitres):
 - For each facility / plant located in areas of water stress, provide the following information:
 - (i) Name of the area: Anjar
 - (ii) Nature of operations: Steel Pipe Manufacturing
 - (iii) Water withdrawal, consumption and discharge in the following format:

WCL's Anjar facility falls under a water stress area. We have setup a 30 MLD Sewage Treatment plant at our Anjar factory, which recycles sewage wastewater from the neighbouring areas, leading to zero intake of freshwater for manufacturing processes.

Parameter	FY 2021-22
Water withdrawal by source (in kilolitres)	
(i) Surface water	0
(ii) Groundwater	0
Total volume of water withdrawal (in kilolitres)	
Total volume of water consumption (in kilolitres)	228,324
Water intensity per rupee of turnover	3.51 KL per ₹ million
(KL Water consumed / INR million turnover)	
Water discharge by destination and level of treatment (in kilolitres)	
Total water discharged (in kilolitres)	94,290

Note: Indicate if any independent assessment/ evaluation/assurance has been carried out by an external agency? (Y/N) If yes, name of the external agency.

No

Parameter	Unit	FY 2021-22	
Total Scope 3 emissions Metric tonnes of CO2 equivalent	Metric tonnes of CO2	5,02,453	
	(The emission inventory includes 7 out of 12 applicable categories of Scope 3. Remaining 5 categories are being computed and to be reported next fiscal year. The reported categories are:		
	 Downstream Transportation & Distribution Upstream Transportation & Distribution Purchase goods & Services Capital Goods Investments Waste generated from operations End of Life 		
Total Scope 3 emissions per rupee of turnover	Tonne CO2 per INR million	7.72 tCO2e per ₹ million	

Note: Indicate if any independent assessment/ evaluation/assurance has been carried out by an external agency? (Y/N) If yes, name of the external agency.

No

5. With respect to the ecologically sensitive areas reported at Question 10 of Essential Indicators above, provide details of significant direct & indirect impact of the entity on biodiversity in such areas along-with prevention and remediation activities.

NA

6. If the entity has undertaken any specific initiatives or used innovative technology or solutions to improve resource efficiency, or reduce impact due to emissions / effluent discharge / waste generated, please provide details of the same as well as outcome of such initiatives, as per the following format:

Sr. No	Initiative undertaken	Details of the initiative (Web-link, if any, may be provided along- with summary)	Outcome of the initiative
1	Installed STP of 30 MLD to recycle wastewater and reuse within the manufacturing process at WCL Anjar.	This process ensures recycling and treatment of sewage water generations. 100% of water requirement is met through the recycled water thus ensuring zero freshwater usage.	100% recycled water usage in our entire production activities
2	Solar dried bio-sludge (used a fuel in boiler)	The sludge generated from the operating facility has an equivalent calorific value as coal. Therefore, it is dried and used as an alternative fuel in boilers.	It reduces the coal consumption in the boiler
3	Briquettes	Biomass briquettes are a biofuel substitute to coal and charcoal and is used in boiler operations.	It reduces the coal consumption in the boiler

7. Does the entity have a business continuity and disaster management plan? Give details in 100 words/web link. Yes.

We have implemented Disaster management plant for occurrence of a sudden calamity of chain of events, which affect normal working within the factory area and/or may Cause Serious injuries, loss of life, extensive damage to the Properties etc. It may also result from Natural phenomena like flood, earthquakes, cyclones, forest fires in Which the day-to-day Patterns of life are, in many instances, suddenly disturbed and people are plugged in to helplessness and Suffering and as a Result needs Protection, clothing, shelter, Medical and necessity of life.



Aim of this Disaster Plan is to familiarize employees in the Factory to:

- (a) Control Disaster
- (b) Combat Fire
- (c) Rescue People
- (d) Save life not only inside the Factory but also in neighbouring area in Case of an Accident.
- 8. Disclose any significant adverse impact to the environment, arising from the value chain of the entity. What mitigation or adaptation measures have been taken by the entity in this regard?

There is no significant adverse impact to the environment, arising from the value chain of WCL.

9. Percentage of value chain partners (by value of business done with such partners) that were assessed for environmental impacts.

50% of critical suppliers assessed based on suppliers' code of conduct consisting of ESG aspects including environmental compliance

Principle 7: Businesses, when engaging in influencing public and regulatory policy, should do so in a manner that is responsible and transparent

Essential Indicators

- a. Number of affiliations with trade and industry chambers/ associations.
 Welspun Corp Limited is a part of 18 associations.
 - b. List the top 10 trade and industry chambers/ associations (determined based on the total members of such body) the entity is a member of/ affiliated to.

S. No.	Name of the trade and industry chambers/associations	Reach of trade and industry chambers/ associations (State/National)
1	Bombay Chamber of Commerce and Industry (BCCI)	National
2	The Associated Chambers of Commerce and Industry (ASSOCHAM)	National
3	Indian Merchants Chamber (IMC)	National
4	Indian Pipe Manufacturers Association (IPMA)	National
5	Federation of Kutch Industries Associations, (FOKIA)	National
6	International Tube Association, India Chapter (ITA)	National
7	Pipeline Research Council International (PRCI)	National
8	National Association of Corrosion Engineers (NACE)	National
9	American Society of Mechanical Engineers (ASME)	International
10	Engineering Export Promotion Council (EEPC)	National
11	Federation of Indian Exporters Organization (FIEO)	National
12	Interstate Natural Gas Association of America (INGAA)	International
13	Southern Gas Association (SGA)	International
14	North American Steel Pipe Distributors (NASPD)	International
15	Pipeliners Association of Houston	International
16	San Antonio Pipeliners Association (SAPA)	International
17	American Line Pipe Association (ALPA)	International
18	US-India Business Council (USIBC)	International

2. Provide details of corrective action taken or underway on any issues related to anticompetitive conduct by the entity, based on adverse orders from regulatory authorities.

Name of authority	Brief of the case	Corrective action taken
Nil	Nil	Nil

Leadership Indicators				
Details of public policy positions advocated by the entity:				
S. Public policy No. advocated	Method resorted for such advocacy	Whether information available in public domain? (Yes/No)	Frequency of Review by Board (Annually/ Half yearly/ Quarterly / Others - please specify)	Web Link, if available
		NA		

Principle 8: Businesses should promote inclusive growth and equitable development

Essential Indicators

1. Details of Social Impact Assessments (SIA) of projects undertaken by the entity based on applicable laws, in the current financial year.

Name and brief details of project	SIA Notification No.	SIA Notification No.	Whether conducted by independent external agency (Yes / No)	Results communicated in public domain (Yes / No)	Relevant Web link
			NA		

2. Provide information on project(s) for which ongoing Rehabilitation and Resettlement (R&R) is being undertaken by your entity, in the following format:

S. Name of Project No. for which R&R is ongoing	State	District	No. of Project Affected Families (PAFs)	% of PAFs covered by R&R	Amounts paid to PAFs in the FY (In INR)
			NA		

Principle 8: Businesses should promote inclusive growth and equitable development

3. Describe the mechanisms to receive and redress grievances of the community.

Grievances of the community, if any, are first communicated with the CSR team. Based on the nature of grievance, the matter is discussed with the respective department. The suggestions / solutions to mitigate the problem are then communicated to the community. Based on mutual agreement, the action plan is executed.

4. Percentage of input material (inputs to total inputs by value) sourced from suppliers:

	FY 2021-22
Directly sourced from MSMEs/ small producers	
Sourced directly from within the district and	
neighbouring districts	

Leadership Indicators

1. Provide details of actions taken to mitigate any negative social impacts identified in the Social Impact Assessments (Reference: Question 1 of Essential Indicators above):

Details of negative social impact identified	Corrective action taken
No negative social impact identified.	



2. Provide the following information on CSR projects undertaken by your entity in designated aspirational districts as identified by government bodies:

S. State Aspirational District Amount spent No. (In INR)

CSR activities are executed in villages around the manufacturing sites. No aspirational districts are taken up currently under CSR.

3. (a) Do you have a preferential procurement policy where you give preference to purchase from suppliers comprising marginalized /vulnerable groups? (Yes/No)
No

Essential Indicators

- (b) From which marginalized /vulnerable groups do you procure? NA
- (c) What percentage of total procurement (by value) does it constitute? NA
- 4. Details of the benefits derived and shared from the intellectual properties owned or acquired by your entity (in the current financial year), based on traditional knowledge:

S. No.	Intellectual Property based on traditional knowledge	Owned/ Acquired (Yes/No)	Benefit shared (Yes / No)	Basis of calculating benefit share	
	Not Applicable				

5. Details of corrective actions taken or underway, based on any adverse order in intellectual property related disputes wherein usage of traditional knowledge is involved.

Name of authority	Brief of the Case	Corrective action taken
	Not Applicable	

6. Details of beneficiaries of CSR Projects:

S. No.	CSR Project	No. of persons benefitted from CSR Projects	% of beneficiaries from vulnerable and marginalized groups
1	Wel-Shiksha	75,000	100% (children)
2	Wel-Netrutva	70,427	100% (women)
3	We-Volunteer	344	
4	Covid-19	15,000	100%

Principle 9: Businesses should engage with and provide value to their consumers in a responsible manner

Essential Indicators

1. Describe the mechanisms in place to receive and respond to consumer complaints and feedback.

In case any product supplied to the client is found to not conform to the specifications, then the Clients can raise a formal customer complaint. Upon receiving the complaint, we review the same, refer the data of the testing done at our mills and if need arises, we mobilise our inspector to the site to verify the complaint. Once the complaint is verified as genuine, a root cause analysis is done to identify the root cause/s and a corrective and preventive actions (CAPA) is prepared and presented to the customer. Any commercial issues, costs for repair/ rectification, rectification plan schedule etc is negotiated with the customer and the rectification/ repairs are completed.

As a preventive action, any lessons learnt from the project are discussed at Quarterly review meetings and any modifications needed to the SOP's/ Quality Assurance Plans are made. These lessons learnt are taken into consideration while negotiating any future project contracts.

2. Turnover of products and/ services as a percentage of turnover from all products/service that carry information about:

	As a percentage to total turnover
Environmental and social parameters relevant to the product	0% as this is not relevant to the nature of our business activity at this point of time
Safe and responsible usage	0% as this is not relevant to the nature of our business activity at this point of time
Recycling and/or safe disposal	0% as this is not relevant to the nature of our business activity at this point of time

3. Number of consumer complaints in respect of the following:

Category	FY 2021-22		
	Received during the year	Pending resolution at end of year	Remarks
Data privacy	0	0	0
Advertising	0	0	0
Cyber-security	0	0	0
Delivery of essential services	0	0	0
Restrictive Trade Practices	0	0	0
Unfair Trade Practices	0	0	0
Other (Product related)	0	0	0

4. Details of instances of product recalls on account of safety issues:

CSR Project	Number	Reasons for recall
Voluntary recalls	Nil	NA
Forced recalls	Nil	NA

5. Does the entity have a framework/ policy on cyber security and risks related to data privacy? (Yes/No) If available, provide a web-link of the policy.

Yes

6. Provide details of any corrective actions taken or underway on issues relating to advertising, and delivery of essential services; cyber security and data privacy of customers; re-occurrence of instances of product recalls; penalty / action taken by regulatory authorities on safety of products / services.

Cyber Security and Data privacy of customers: We have a project specific server/ share point for each project where the data pertaining to that project is stored. The access to this is controlled and provided to only select persons handling the project. Generally, project contracts have a secrecy/ non-disclosure clause wherein a specific period is mentioned up to which we must store the project data with us. If not, then the project data is stored for a period of 5 years.

Re-occurrence of instances of product recalls: In case even after taking the preventive actions and modifications to SOP's Quality plans as mentioned above, there is an instance of a re-occurrence of defects, then a re-assessment of the root cause analysis is done any parameters that were previously overlooked are identified. A new CAPA is made and accordingly actions taken, and any further necessary changes made to the SOP's and Quality plans

Penalty/ action taken by regulatory authorities: Since our products are engineered by the client, the question does not apply to us. Regarding any manufacturing related activity, we have not received any penalty/ action on safety of our products. We are certified as per ISO 45001 and SA 8000 and continue to conform to the same.



Leadership Indicators

1. Channels / platforms where information on products and services of the entity can be accessed (provide web link, if available).

We manufacture and supply to the customer's specification. Our product range is available at our website https://www.welspuncorp.com/

2. Steps taken to inform and educate consumers about safe and responsible usage of products and/or services.

We manufacture and supply to the customer's specification. Hence generally the customer is more knowledgeable than us on the usage of our supplied pipes into their pipelines, the operating pressures of their pipelines, the maintenance pigging intervals for pipelines etc.

A safe handling procedure to efficiently handle the pipes without damage and a pipe preservation procedure to safely store the pipes for a long term are provided to the customer as and when required against the specific project.

- 3. Mechanisms in place to inform consumers of any risk of disruption/discontinuation of essential services.
 - Any forced major events or other delays in delivery/ project progress, in a project are immediately informed to the client as soon as they come to our knowledge
- 4. Does the entity display product information on the product over and above what is mandated as per local laws? (Yes/No/Not Applicable) If yes, provide details in brief. Did your entity carry out any survey with regard to consumer satisfaction relating to the major products / services of the entity, significant locations of operation of the entity or the entity as a whole? (Yes/No)

Yes. To conform to API 5L requirements the API monogram and minimum required information is always marked on each pipe.

In addition to this depending on project requirements, specific additional information can be marked and is covered under a separate document titled "marking map."

Depending on customer requirements 1D or 2D bar codes can also be applied to the pipes at specified locations.

Upon the completion of the Final delivery of every project, a customer feedback form is sent to the customer. Their responses and ratings are noted and circulated to the plant, quality team and all relevant departments for their continuous improvement. The customer satisfaction scores across various projects are compiled into a final CSAT (Customer Satisfaction) score. This score must satisfy the CSAT target for the year. If not, then a root cause analysis and CAPA (Corrective and Preventive Actions) is performed.

5. Provide the following information relating to data breaches:

Nil

- a. Number of instances of data breaches along-with impact
- Percentage of data breaches involving personally identifiable information of customers
 Nil

Independent Auditors' Report

To the Members of Welspun Corp Limited

REPORT ON THE AUDIT OF THE STANDALONE FINANCIAL STATEMENTS

OPINION

- 1. We have audited the accompanying standalone financial statements of Welspun Corp Limited (the "Company"), which comprise the standalone balance sheet as at March 31, 2022, the standalone statement of profit and loss (including other comprehensive income), the standalone statement of changes in equity and the standalone statement of cash flows for the year then ended, and notes to the standalone financial statements, including a summary of significant accounting policies and other explanatory information.
- 2. In our opinion and to the best of our information and according to the explanations given to us, the aforesaid standalone financial statements give the information required by the Companies Act, 2013 (the "Act") (refer Emphasis of matter paragraph 5 below) in the manner so required and give a true and fair view in conformity with the accounting principles generally accepted in India, of the state of affairs of the Company as at March 31, 2022 and total comprehensive income (comprising of profit and other comprehensive income), changes in equity and its cash flows for the year then ended.

BASIS FOR OPINION

3. We conducted our audit in accordance with the Standards on Auditing (SAs) specified under section 143(10) of the Act. Our responsibilities under those Standards are further described in the "Auditors' responsibilities for the audit of the standalone financial statements" section of our report. We are independent of the Company in accordance with the Code of Ethics issued by the Institute of Chartered Accountants of India together with the ethical requirements that are

relevant to our audit of the standalone financial statements under the provisions of the Act and the Rules thereunder, and we have fulfilled our other ethical responsibilities in accordance with these requirements and the Code of Ethics. We believe that the audit evidence we have obtained is sufficient and appropriate to provide a basis for our opinion.

EMPHASIS OF MATTERS

- We draw your attention to Note 51 to the standalone financial statements, regarding the approval of the Scheme of Arrangement between Welspun Steel Limited (the "Demerged Company" or "WSL") and the Company and their respective shareholders for transfer of the Demerged Undertaking (the 'Scheme') received from the National Company Law Tribunal vide its Order dated March 16, 2022, from appointed date of April 1, 2021. However, the accounting treatment pursuant to the Scheme has been given effect to from the date required under Ind AS 103 - Business Combinations, which is the beginning of the preceding period from April 1, 2020. Accordingly, the figures for the year ended March 31, 2021, have been restated to give effect to the aforesaid merger.
- 5. We draw your attention to note 51 to the standalone financial statements, regarding the accounting treatment and presentation of Cumulative Redeemable Preference shares ("CRPS"), issued on March 16, 2022 pursuant to the Scheme (Refer paragraph 4 above) as a financial liability in its entirety in accordance with the requirements of Ind AS 32 'Financial Instruments: Presentation' and Ind AS 109 'Financial Instruments'. Such accounting treatment and presentation, however, is not in accordance with the provisions of section 2(64) and section 43 of the Act.

Our opinion is not modified in respect of these matters.



KEY AUDIT MATTERS

Key audit matters are those matters that, in our professional judgment, were of most significance in our audit of the standalone financial statements of the current period. These matters were addressed in the context of our audit of the standalone financial statements as a whole, and in forming our opinion thereon, and we do not provide a separate opinion on these matters.

Key audit matter

How our audit addressed the key audit matter

Appropriateness of revenue recognition

(Refer note 1.3 and 25 to the standalone We performed the following procedures: financial statements)

The Company recognises revenue in accordance with Ind AS 115 "Revenue from Contracts with Customers".

Revenue from the sale of goods is recognised at a point in time when the control has been transferred, which generally coincides with terms as agreed with the customers.

The above was considered to be a key audit matter since revenue is significant to the standalone financial statements, and is required to be recognised in accordance with the terms • of the customer contracts, which involve management judgements as described above.

- Understanding, evaluating and testing the design and the operating effectiveness of controls relating to revenue recognition under Ind AS 115;
- Testing the reconciliation of the amounts as per the sales register to the general ledger;
- Reading of contracts to identify significant terms of the contracts;
- Evaluating the contract terms to assess the timing of transfer of control to the customer and to determine whether revenue is recognised appropriately;
- Testing whether the revenue recognition (including procedures related to cut off) is in line with the terms of customer contracts;
- Testing of journal entries for revenue transactions; and
- Evaluating adequacy of the presentation and disclosures.

Based on the above procedures, no significant exceptions were noted by us in revenue recognition including those relating to presentation and disclosures as required by applicable accounting standard.

Assessment of impairment of carrying value of investments in and recoverability of loans to a subsidiary

(Refer note 6, 8 and 51 to the standalone Our procedures included, the following: financial statements)

The Company has investment in equity shares of Welspun Specialty Solutions Limited ('WSSL' or 'subsidiary') of ₹ 2,836.50 million as at March 31, 2022. The Company has also granted loans to the subsidiary with carrying value of ₹ 886.34 million as at March 31, 2022. These amounts are significant to the financial statements.

Consequent to the deteriorating net worth and continued losses of the subsidiary, the Company has assessed the impairment of the carrying value of the investment in subsidiary based on the market approach model (the "model"). The Company has also assessed the impairment of the carrying value of the loans based on expected credit loss model ("ECL").

We considered this as a key audit matter due to significant management judgement involved in the above impairment models.

- Understanding and evaluating the design and testing the operating effectiveness of the Company's controls over impairment assessment of investments in subsidiary and ECL model for loans and recognition of provision;
- In respect of assessment of carrying value of the investment in the subsidiary and recoverability of loans to the subsidiary.
 - (a) Understanding the operating parameters used in the ECL and assessing consistency of our understanding of parameters with those considered in the ECL;
 - (b) Reviewing the market prices available independent website for model;
 - (c) Reviewing the information considered in the model and ECL by examining supporting documentation;
 - (d) Assessing the work of the Management's external valuation expert for model including their independence and objectivity;

Key audit matter How our audit addressed the key audit matter (e) Testing the mathematical accuracy of the model and ECL; and (f) Reading the latest financial information available including quarterly results and audit report issued by the auditors of the subsidiary. Based on the above procedures performed, we found the Management's conclusion with respect

OTHER INFORMATION

7. The Company's Board of Directors is responsible for the other information. The other information comprises the information included in Management Discussion and Analysis, Directors' Report, Corporate Governance Report and Business Responsibility Report and Other Information in Annual Report including Annexure thereto but does not include the standalone financial statements and our auditors' report thereon.

Our opinion on the standalone financial statements does not cover the other information and we do not express any form of assurance conclusion thereon.

In connection with our audit of the standalone financial statements, our responsibility is to read the other information and, in doing so, consider whether the other information is materially inconsistent with the standalone financial statements or our knowledge obtained in the audit or otherwise appears to be materially misstated. If, based on the work we have performed, we conclude that there is a material misstatement of this other information, we are required to report that fact.

We have nothing to report in this regard.

RESPONSIBILITIES OF MANAGEMENT AND THOSE CHARGED WITH GOVERNANCE FOR THE STANDALONE FINANCIAL STATEMENTS

The Company's Board of Directors is responsible for the matters stated in section 134(5) of the Act with respect to the preparation of these standalone financial statements that give a true and fair view of the financial position, financial performance, changes in equity and cash flows of the Company in accordance with the accounting principles generally accepted in India, including the Accounting Standards specified under section 133 of the Act. This responsibility also includes maintenance of adequate accounting records in accordance with the provisions of the Act for safeguarding of the assets of the Company and for preventing and detecting frauds and other irregularities; selection and application of appropriate accounting policies; making judgments and estimates that are reasonable and prudent; and design, implementation and

maintenance of adequate internal financial controls, that were operating effectively for ensuring the accuracy and completeness of the accounting records, relevant to the preparation and presentation of the standalone financial statements that give a true and fair view and are free from material misstatement, whether due to fraud or error.

to recoverability of these amounts to be reasonable

and appropriate.

2. In preparing the standalone financial statements, management is responsible for assessing the Company's ability to continue as a going concern, disclosing, as applicable, matters related to going concern and using the going concern basis of accounting unless management either intends to liquidate the Company or to cease operations, or has no realistic alternative but to do so. Those Board of Directors are also responsible for overseeing the Company's financial reporting process.

AUDITORS' RESPONSIBILITIES FOR THE AUDIT OF THE STANDALONE FINANCIAL STATEMENTS

- 10. Our objectives are to obtain reasonable assurance about whether the standalone financial statements as a whole are free from material misstatement, whether due to fraud or error, and to issue an auditors' report that includes our opinion. Reasonable assurance is a high level of assurance, but is not a guarantee that an audit conducted in accordance with SAs will always detect a material misstatement when it exists. Misstatements can arise from fraud or error and are considered material if, individually or in the aggregate, they could reasonably be expected to influence the economic decisions of users taken on the basis of these standalone financial statements.
- 11. As part of an audit in accordance with SAs, we exercise professional judgment and maintain professional scepticism throughout the audit. We also:
 - Identify and assess the risks of material misstatement of the standalone financial statements, whether due to fraud or error, design and perform audit procedures responsive to those risks, and obtain audit evidence that is sufficient and appropriate to provide a basis for our opinion. The risk of not



detecting a material misstatement resulting from fraud is higher than for one resulting from error, as fraud may involve collusion, forgery, intentional omissions, misrepresentations, or the override of internal control.

- Obtain an understanding of internal control relevant to the audit in order to design audit procedures that are appropriate in the circumstances. Under Section 143(3)(i) of the Act, we are also responsible for expressing our opinion on whether the company has adequate internal financial controls with reference to financial statements in place and the operating effectiveness of such controls.
- Evaluate the appropriateness of accounting policies used and the reasonableness of accounting estimates and related disclosures made by management.
- Conclude on the appropriateness management's use of the going concern basis of accounting and, based on the audit evidence obtained, whether a material uncertainty exists related to events or conditions that may cast significant doubt on the Company's ability to continue as a going concern. If we conclude that a material uncertainty exists, we are required to draw attention in our auditors' report to the related disclosures in the standalone financial statements or, if such disclosures are inadequate, to modify our opinion. Our conclusions are based on the audit evidence obtained up to the date of our auditors' report. However, future events or conditions may cause the Company to cease to continue as a going concern.
- Evaluate the overall presentation, structure and content of the standalone financial statements, including the disclosures, and whether the standalone financial statements represent the underlying transactions and events in a manner that achieves fair presentation.
- 12. We communicate with those charged with governance regarding, among other matters, the planned scope and timing of the audit and significant audit findings, including any significant deficiencies in internal control that we identify during our audit.
- 13. We also provide those charged with governance withastatementthatwehavecomplied with relevant ethical requirements regarding independence, and to communicate with them all relationships and other matters that may reasonably be thought to bear on our independence, and where applicable, related safeguards.
- 14. From the matters communicated with those charged with governance, we determine those

matters that were of most significance in the audit of the standalone financial statements of the current period and are therefore the key audit matters. We describe these matters in our auditors' report unless law or regulation precludes public disclosure about the matter or when, in extremely rare circumstances, we determine that a matter should not be communicated in our report because the adverse consequences of doing so would reasonably be expected to outweigh the public interest benefits of such communication.

OTHER MATTER

15. We did not audit the comparative figures for year ended March 31, 2021, which have been restated to include the financial information of the Demerged undertaking (referred to in Note 51 of the standalone financial statements) which reflects total assets of ₹ 7,255.82 millions as at March 31, 2021, net assets of ₹ 5,135.74 millions as at March 31, 2021, total revenue of ₹ 6,504.80 millions, total net profit after tax of ₹ 159.30 millions and total comprehensive income of ₹ 159.43 millions for the year ended March 31, 2021, and cash flows (net) of ₹ (0.10) millions for the year ended March 31, 2021. The said financial information of the Demerged undertaking have been provided to us by the management, and our opinion on the standalone financial statements of the Company to the extent they relate to these Demerged Undertaking is based solely on such unaudited financial information furnished to us. We have audited the adjustments made by the Management, including adjustments required for consistency of accounting policies, arrising on account of scheme of arrangement to arrive at the restated comparative figures for year ended March 31, 2021. Our opinion is not modified in respect of the above matter.

REPORT ON OTHER LEGAL AND REGULATORY REQUIREMENTS

16. As required by the Companies (Auditor's Report) Order, 2020 (the "Order"), issued by the Central Government of India in terms of sub-section (11) of section 143 of the Act, we give in the Annexure B, a statement on the matters specified in paragraphs 3 and 4 of the Order, to the extent applicable.

- 17. As required by Section 143(3) of the Act, we report that:
 - (a) We have sought and obtained all the information and explanations which to the best of our knowledge and belief were necessary for the purposes of our audit.
 - (b) In our opinion, proper books of account as required by law have been kept by the Company so far as it appears from our examination of those books. (Refer Emphasis of matter paragraph 5 above)

- (c) The standalone balance sheet, the standalone statement of profit and loss (including other comprehensive income), the standalone statement of changes in equity and the standalone statement of cash flows dealt with by this Report are in agreement with the books of account.
- (d) In our opinion, the aforesaid standalone financial statements comply with the Accounting Standards specified under Section 133 of the Act.
- (e) On the basis of the written representations received from the directors subsequent to March 31, 2022, taken on record by the Board of Directors, none of the directors is disqualified as on March 31, 2022, from being appointed as a director in terms of Section 164 (2) of the Act.
- (f) With respect to the adequacy of the internal financial controls with reference to financial statements of the Company and the operating effectiveness of such controls, refer to our separate report in "Annexure A".
- (g) With respect to the other matters to be included in the Auditors' report in accordance with Rule 11 of the Companies (Audit and Auditors) Rules, 2014, as amended, in our opinion and to the best of our information and according to the explanations given to us:
 - The Company has disclosed the impact of pending litigations on its financial position in its standalone financial statements - Refer Note 45 to the standalone financial statements.
 - ii. The Company was not required to recognise a provision as at March 31, 2022, under the applicable law or accounting standards, as it does not have any material foreseeable losses on long-term contract. The Company did not have any long-term derivative contracts as at March 31, 2022.
 - iii. There has been no delay in transferring amounts, required to be transferred, to the Investor Education and Protection Fund by the Company during the year.
 - iv. (a) The management has represented that, to the best of its knowledge and belief, other than as disclosed in the note 56 (vii) to the standalone financial statements, no funds have been advanced or loaned or invested (either from borrowed funds or share premium or any

- other sources or kind of funds) by the Company to or in any other person(s) or entity(ies), including foreign entities ("Intermediaries"), with the understanding, whether recorded in writing or otherwise, that the Intermediary shall, whether, directly or indirectly, lend or invest in other persons or entities identified in any manner whatsoever by or on behalf of the Company ("Ultimate Beneficiaries") or provide any guarantee, security or the like on behalf of the Ultimate Beneficiaries;
- (b) The management has represented that, to the best of its knowledge and belief, other than as disclosed in the notes to the standalone financial statements, no funds have been received by the Company from any person(s) or entity(ies), including foreign entities ("Funding Parties"), with the understanding, whether recorded in writing or otherwise, that the Company shall, whether, directly or indirectly, lend or invest in other persons or entities identified in any manner whatsoever by or on behalf of the Funding Party ("Ultimate Beneficiaries") or provide any guarantee, security or the like on behalf of the Ultimate Beneficiaries; and
- (c) Based on such audit procedures that we considered reasonable and appropriate in the circumstances, nothing has come to our notice that has caused us to believe that the representations under sub-clause (a) and (b) contain any material misstatement.
- v. The dividend declared and paid during the year by the Company is in compliance with Section 123 of the Act.
- 18. The Company has provided for managerial remuneration in accordance with the requisite approvals mandated by the provisions of Section 197 read with Schedule V to the Act.

For Price Waterhouse Chartered Accountants LLP Firm Registration Number: 012754N/N500016

Neeraj Sharma

Partner

Place: Mumbai Membership No. 108391 Date: May 27, 2022 UDIN: 22108391AJSHPS2221



Annexure A to Independent auditors' report

Referred to in paragraph 17(f) of the Independent auditors' report of even date to the members of Welspun Corp Limited on the standalone financial statements for the year ended March 31, 2022

REPORT ON THE INTERNAL FINANCIAL CONTROLS WITH REFERENCE TO FINANCIAL STATEMENTS UNDER CLAUSE (I) OF SUBSECTION 3 OF SECTION 143 OF THE ACT

 We have audited the internal financial controls with reference to financial statements of Welspun Corp Limited (the "Company") as of March 31, 2022 in conjunction with our audit of the standalone financial statements of the Company for the year ended on that date.

MANAGEMENT'S RESPONSIBILITY FOR INTERNAL FINANCIAL CONTROLS

The Company's management is responsible for establishing and maintaining internal financial controls based on the internal control over financial reporting criteria established by the Company considering the essential components of internal control stated in the Guidance Note on Audit of Internal Financial Controls Over Financial Reporting issued by the Institute of Chartered Accountants of India (ICAI). These responsibilities include the design. implementation and maintenance of adequate internal financial controls that were operating effectively for ensuring the orderly and efficient conduct of its business, including adherence to company's policies, the safeguarding of its assets, the prevention and detection of frauds and errors, the accuracy and completeness of the accounting records, and the timely preparation of reliable financial information, as required under the Act.

AUDITORS' RESPONSIBILITY

Our responsibility is to express an opinion on the Company's internal financial controls with reference to financial statements based on our audit. We conducted our audit in accordance with the Guidance Note on Audit of Internal Financial Controls Over Financial Reporting (the "Guidance Note") and the Standards on Auditing deemed to be prescribed under section 143(10) of the Act to the extent applicable to an audit of internal financial controls, both applicable to an audit of internal financial controls and both issued by the ICAI. Those Standards and the Guidance Note require that we comply with ethical requirements and plan and perform the audit to obtain reasonable assurance about whether adequate internal financial controls with reference to financial statements was established

- and maintained and if such controls operated effectively in all material respects.
- Our audit involves performing procedures to obtain audit evidence about the adequacy of the internal financial controls system with reference to financial statements and their operating effectiveness. Our audit of internal financial controls with reference to financial statements included obtaining an understanding of internal financial controls with reference to financial statements, assessing the risk that a material weakness exists, and testing and evaluating the design and operating effectiveness of internal control based on the assessed risk. The procedures selected depend on the auditors' judgement, including the assessment of the risks of material misstatement of the standalone financial statements, whether due to fraud or error.
- We believe that the audit evidence we have obtained is sufficient and appropriate to provide a basis for our audit opinion on the Company's internal financial controls system with reference to financial statements.

MEANING OF INTERNAL FINANCIAL CONTROLS WITH REFERENCE TO FINANCIAL STATEMENTS

A company's internal financial controls with reference to financial statements is a process designed to provide reasonable assurance regarding the reliability of financial reporting and the preparation of standalone financial statements for external purposes in accordance with generally accepted accounting principles. A company's internal financial controls with reference to financial statements includes those policies and procedures that (1) pertain to the maintenance of records that, in reasonable detail, accurately and fairly reflect the transactions and dispositions of the assets of the company; (2) provide reasonable assurance that transactions are recorded as necessary to permit preparation of standalone financial statements in accordance with generally accepted accounting principles, and that receipts and expenditures of the company are being made only in accordance with authorisations of management and directors of the company; and (3) provide reasonable assurance regarding prevention or timely detection of unauthorised acquisition, use, or disposition of the company's assets that could have a material effect on the standalone financial statements.

Annexure A to Independent auditors' report

Referred to in paragraph 17(f) of the Independent auditors' report of even date to the members of Welspun Corp Limited on the standalone financial statements for the year ended March 31, 2022

LIMITATIONS OF INHERENT INTERNAL FINANCIAL CONTROLS WITH REFERENCE TO **FINANCIAL STATEMENTS**

Because of the inherent limitations of internal financial controls with reference to financial statements, including the possibility of collusion or improper management override of controls, material misstatements due to error or fraud may occur and not be detected. Also, projections of any evaluation of the internal financial controls with reference to financial statements to future periods are subject to the risk that the internal financial control controls with reference to financial statements may become inadequate because of changes in conditions, or that the degree of compliance with the policies or procedures may deteriorate.

OPINION

8. In our opinion, the Company has, in all material respects, an adequate internal financial controls system with reference to financial statements and such internal financial controls with reference to financial statements were operating effectively as at March 31, 2022, based on the internal control over financial reporting criteria established by the Company considering the essential components of internal control stated in the Guidance Note on Audit of Internal Financial Controls Over Financial Reporting issued by the Institute of Chartered Accountants of India.

For Price Waterhouse Chartered Accountants LLP

Firm Registration Number: 012754N/N500016

Neeraj Sharma

Partner

Place: Mumbai Membership No. 108391 Date: May 27, 2022 UDIN: 22108391AJSHPS2221



Annexure B to Independent auditors' report

Referred to in paragraph 16 of the Independent auditors' report of even date to the members of Welspun Corp Limited on the standalone financial statements as of and for the year ended March 31, 2022

- i. (a) (A) The Company is maintaining proper records showing full particulars, including quantitative details and situation, of property, plant and equipment (including right-of-use assets and investment properties).
 - (B) The Company is maintaining proper records showing full particulars of intangible assets.
 - (b) The property, plant and equipment (including right-of-use assets and investment properties) are physically verified by the Management according to a phased programme designed to cover all the items over a period of 3 years which, in our opinion, is reasonable having regard to the size of the Company
- and the nature of its assets. Pursuant to the programme, a portion of the property, plant and equipment (including right-of-use assets and investment properties) has been physically verified by the Management during the year and no material discrepancies have been noticed on such verification.
- (c) The title deeds of all the immovable properties (other than properties where the Company is the lessee and the lease agreements are duly executed in favour of the lessee), as disclosed in Note 3(a) on property, plant and equipment, 3(b) on right-of-use assets and Note 4 on investment property to the standalone financial statements, are held in the name of the Company, except for the following:

Description of property	Gross carrying value (in INR million)	Held in the name of	Whether promoter, director or their relative or employee	Period held - indicate range, where appropriate
Freehold Land	341.81	Welspun Steel Limited	No	12 - 17 years
Right of use assets	4.13	Welspun Steel Limited	No	1 - 2 years
Investment properties	76.22	Welspun Steel Limited	No	17 years

Reason for not being held in the name of the Company: -

Title deeds are held in the name of the demerged undertaking which has been merged with the Company in the current year (Refer notes 3(a), 3(b), 4, 51 and 56(xi) to the standalone financial statement).

- (d) The Company has chosen cost model for its property, plant and equipment (including right-of -use assets) and intangible assets. Consequently, the question of our commenting on whether the revaluation is based on the valuation by a Registered Valuer, or specifying the amount of change, if the change is 10% or more in the aggregate of the net carrying value of each class of property, plant and equipment (including right-of-use assets) or intangible assets does not arise.
- (e) Based on the information and explanations furnished to us, no proceedings have been initiated on or are pending against the Company for holding benami property under the Prohibition of Benami Property Transactions Act, 1988 (as amended in 2016) (formerly the Benami Transactions (Prohibition) Act, 1988 (45 of 1988)) and Rules made thereunder, and therefore the question of our commenting on whether the

- Company has appropriately disclosed the details in its standalone financial statements does not arise.
- . (a) The physical verification of inventory excluding stocks with third parties has been conducted at reasonable intervals by the Management during the year and, in our opinion, the coverage and procedure of such verification by Management is appropriate. In respect of inventory lying with third parties, these have substantially been confirmed by them. The discrepancies noticed on physical verification of inventory as compared to book records were not 10% or more in aggregate for each class of inventory.
 - (b) During the year, the Company has been sanctioned working capital limits in excess of ₹ 5 crores, in aggregate, from banks and financial institutions on the basis of security of current assets. The Company has filed

Annexure B to Independent auditors' report

Referred to in paragraph 16 of the Independent auditors' report of even date to the members of Welspun Corp Limited on the standalone financial statements as of and for the year ended March 31, 2022

quarterly returns or statements with such banks and financial institutions, which are in agreement with the audited books of account (Also refer note 56(ii) to the standalone financial statements)

iii. (a) The Company has made investments in 4 companies, granted unsecured loans to 3 companies, advance in nature of loans to 1 company and stood as a guarantor of 4 companies. The aggregate amount during the year, and balance outstanding at the balance sheet date with respect to such loans and guarantees are as per the table given below:

(₹in million)

	Guarantees	Loans	Advance in
			nature of loans
Aggregate amount granted/ provided during the year			
- Subsidiaries	20,200.00	5,871.92	
- Others			499.51
Balance outstanding as a balance sheet date in respect of the above case			
- Subsidiaries	16,873.60	3,377.12	
- Others			499.51

(Also refer Note 42 to the standalone financial statements)

According to the information and explanations given to us and the records of the Company examined by us, the Company has not granted any loans, securities, guarantees to joint ventures and associates and to parties other than subsidiaries. The Company has not granted any advance in nature of loans to subsidiaries, joint ventures and associates and the Company has not granted any securities or advances in nature of loans to subsidiaries, and accordingly, reporting under this Clause, to this extent, is not applicable.

(b) In respect of the aforesaid investments/ guarantees/ loans, the terms and conditions under which such loans were granted/ investments were made/guarantees provided/ advances in nature of loans are not prejudicial to the Company's interest. According to the information and explanations given to us and the records of the Company examined by us, the Company has not granted any securities as referred above, and accordingly, reporting under this Clause, to this extent, is not applicable.

- (c) In respect of the aforesaid loans/ advances in nature of loans, the schedule of repayment of principal and payment of interest has been stipulated, and the parties are repaying the principal amounts, as stipulated, and are also regular in payment of interest as applicable.
- (d) In respect of the aforesaid loans/advances in nature of loans, there is no amount which is overdue for more than ninety days.
- (e) Following loan was granted to same party, which has fallen due during the year and was extended -

Name of the parties	Aggregate amount dues extended (INR in millions)	Percentage of the aggregate to the total loans granted during the year
Welspun Wasco Coatings	35.40	0.60%
Private Limited		

According to the information and explanations given to us and the records of the Company examined by us, there were no advances in nature of loans that were granted to same party, which have fallen due during the year and were renewed/extended and accordingly, reporting under this Clause, to this extent, is not applicable.

Further, according to the information and explanations given to us and the records of the Company examined by us, there were no loans/advances in nature of loans where fresh loans were granted to settle the overdue loans/advances in nature of loan and accordingly, reporting under this Clause, to this extent, is not applicable.

(f) The loans granted during the year, including to related parties had stipulated the scheduled repayment of principal and payment of interest and the same were not repayable on demand.



Referred to in paragraph 16 of the Independent auditors' report of even date to the members of Welspun Corp Limited on the standalone financial statements as of and for the year ended March 31, 2022

According to the information and explanations given to us and the records of the Company examined by us, there were no advances in nature of loans that were granted during the year to related parties, and accordingly, reporting under this Clause, to this extent, is not applicable.

Further, according to the information and explanations given to us and the records of the Company examined by us, there were no loans or advances in nature of loans which were granted during the year to promoters, and accordingly, reporting under this Clause, to this extent, is not applicable.

- iv. In our opinion, and according to the information and explanations given to us, the Company has complied with the provisions of Sections 185 and 186 of the Companies Act, 2013 in respect of the loans and investments made, and guarantees and security provided by it.
- v. The Company has not accepted any deposits or amounts which are deemed to be deposits within the meaning of Sections 73, 74, 75 and 76 of the Act and the Rules framed there under to the extent notified.
- vi. Pursuant to the rules made by the Central Government of India, the Company is required to maintain cost records as specified under Section 148(1) of the Act in respect of its products. We have broadly reviewed the same, and are of the opinion that, prima facie, the prescribed accounts and

- records have been made and maintained. We have not, however, made a detailed examination of the records with a view to determine whether they are accurate or complete.
- vii. (a) According to the information and explanations given to us and the records of the Company examined by us, in our opinion, the Company is generally regular in depositing undisputed statutory dues in respect of provident fund, professional tax, labour welfare fund and income tax, though there has been a slight delay in a few cases, and is regular in depositing statutory undisputed dues. employees' state insurance, sales tax, service tax, duty of customs, duty of excise, value added tax, cess, goods and services tax and other material statutory dues, as applicable, with the appropriate authorities. Also, refer Note 38 to the standalone financial statements regarding management's assessment on certain matters relating to provident fund.
 - (b) According to the information and explanations given to us and the records of the Company examined by us, there are no statutory dues of provident fund, professional tax, labour welfare fund, employees' state insurance, duty of customs and cess which have not been deposited on account of any dispute. The particulars of other statutory dues referred to in sub-clause (a) as at March 31, 2022, which have not been deposited on account of a dispute, are as follows:

Name of the statute	Nature of dues		Period to which the amount relates	Forum where the dispute is pending
Central Excise Act, 1944	Duty of Excise	3.38	FY 2008-2009	Commissioner (Appeals)
		19.37	FY 2005-2006 to FY 2007- 2008, FY 2009-2010 and FY 2012-2013	Custom Excise Service Tax Appellate Tribunal (CESTAT)
		160.68	FY 2010-2011 to FY 2013-2014	Commissioner of Central Excise & Service Tax
		240.43	FY 2007-2008 to FY 2011-2012	High Court
		9.77	FY 2008-09	Joint Commissioner, Central Goods and Service Tax
Gujarat Sales Tax Act, 1969 and Gujarat Value Added Tax Act, 2003	Central Sales Tax	4.26	FY 2008-2009 and FY 2009- 2010	Gujarat Value Added Tax Tribunal

Referred to in paragraph 16 of the Independent auditors' report of even date to the members of Welspun Corp Limited on the standalone financial statements as of and for the year ended March 31, 2022

Name of the statute	Nature of dues		Period to which the amount relates	Forum where the dispute is pending
Gujarat Sales Tax Act, 1969 and Gujarat Value Added Tax Act, 2003	Sales Tax/ Value Added Tax	1,429.30	FY 1999-2000 to FY 2003-2004 and FY 2005-2006 to FY 2012- 2013	Gujarat Value Added Tax Tribunal
		1.89	FY 2005-2006	Supreme Court
		1.26	FY 2013-2014	Joint Commissioner of Commercial Tax
The Service Tax under the Finance Act, 1994	Service Tax	127.79	FY 2005-2006 to FY 2012-2013	Custom Excise Service Tax Appellate Tribunal (CESTAT)
		29.03	FY 2012-2013 to FY 2014-2015	Commissioner (Appeals)
		20.47	FY 2015-2016	Joint Commissioner of Commercial Tax
Custom Act, 1962	Duty of Customs	2.19	FY 2012-2013 and FY 2013-2014	Custom Excise Service Tax Appellate Tribunal (CESTAT)
		0.52	FY 2013-2014	Additional Commissioner of Customs
Income Tax Act, 1961	Income Tax	10.96	AY 2014-2015	Commissioner of Income Tax (Appeals)

Net of amounts paid under protest/lying under balance with government authorities ₹ 133.83 million.

- viii. According to the information and explanations given to us and the records of the Company examined by us, there are no transactions in the books of account that has been surrendered or disclosed as income during the year in the tax assessments under the Income Tax Act, 1961, that has not been recorded in the books of account.
- ix. (a) According to the records of the Company examined by us and the information and explanation given to us, the Company has not defaulted in repayment of loans or other borrowings or in the payment of interest to any lender during the year.
 - (b) According to the information and explanations given to us and on the basis of our audit procedures, we report that the Company has not been declared Wilful Defaulter by any bank or financial institution or government or any government authority.
 - (c) In our opinion, and according to the information and explanations given to us, the term loans (i.e. non-convertible debentures issued on private placement) have been applied for the purposes for which they were

- obtained. (Also refer Note 56 (xiii) to the standalone financial statements)
- (d) According to the information and explanations given to us, and the procedures performed by us, and on an overall examination of the standalone financial statements of the Company, we report that no funds raised on short-term basis have been used for long-term purposes by the Company.
- (e) According to the information and explanations given to us and on an overall examination of the standalone financial statements of the Company, we report that the Company has not taken any funds from any entity or person on account of or to meet the obligations of its subsidiaries, associates or joint ventures.
- (f) According to the information and explanations given to us and procedures performed by us, we report that the Company has not raised loans during the year on the pledge of securities held in its subsidiaries, joint ventures or associate companies.



Referred to in paragraph 16 of the Independent auditors' report of even date to the members of Welspun Corp Limited on the standalone financial statements as of and for the year ended March 31, 2022

- x. (a) The Company has not raised any money by way of initial public offer or further public offer (including debt instruments) during the year. Accordingly, the reporting under clause 3(x)(a) of the Order is not applicable to the Company.
 - (b) The Company has not made any preferential allotment or private placement of shares or fully or partially or optionally convertible debentures during the year. Accordingly, the reporting under clause 3(x)(b) of the Order is not applicable to the Company.
- xi (a) During the course of our examination of the books and records of the Company, carried out in accordance with the generally accepted auditing practices in India, and according to the information and explanations given to us, we have neither come across any instance of material fraud by the Company or on the Company, noticed or reported during the year, nor have we been informed of any such case by the Management.
 - (b) During the course of our examination of the books and records of the Company, carried out in accordance with the generally accepted auditing practices in India, and according to the information and explanations given to us, a report under Section 143(12) of the Act, in Form ADT-4, as prescribed under rule 13 of Companies (Audit and Auditors) Rules, 2014 (as amended) was not required to be filed with the Central Government. Accordingly, the reporting under clause 3(xi)(b) of the Order is not applicable to the Company.
 - (c) During the course of our examination of the books and records of the Company carried out in accordance with the generally accepted auditing practices in India, and according to the information and explanations given to us, the Company has received whistle-blower complaints during the year, which have been considered by us for any bearing on our audit and reporting
- xii. As the Company is not a Nidhi Company and the Nidhi Rules, 2014 are not applicable to it, the reporting under clause 3(xii) of the Order is not applicable to the Company.

- xiii. The Company has entered into transactions with related parties in compliance with the provisions of Sections 177 and 188 of the Act. The details of such related party transactions have been disclosed in the standalone financial statements as required under Indian Accounting Standard 24, Related Party Disclosures specified under Section 133 of the Act.
- xiv. (a) In our opinion and according to the information and explanation given to us, the Company has an internal audit system commensurate with the size and nature of its business.
 - (b) The reports of the Internal Auditor for the period under audit have been considered by us.
- xv. The Company has not entered into any non-cash transactions with its directors or persons connected with him within the meaning of Section 192 of the Act. Accordingly, the reporting on compliance with the provisions of Section 192 of the Act under clause 3(xv) of the Order is not applicable to the Company.
- xvi. (a) The Company is not required to be registered under Section 45-IA of the Reserve Bank of India Act, 1934. Accordingly, the reporting under clause 3(xvi)(a) of the Order is not applicable to the Company.
 - (b) The Company has not conducted non-banking financial / housing finance activities during the year. Accordingly, the reporting under clause 3(xvi)(b) of the Order is not applicable to the Company.
 - (c) The Company is not a Core Investment Company (CIC) as defined in the regulations made by the Reserve Bank of India. Accordingly, the reporting under clause 3(xvi)(c) of the Order is not applicable to the Company.
 - (d) Based on the information and explanations provided by the management of the Company, the Group ('Companies in the Group' is as defined in Master Direction -Core Investment Companies (Reserve Bank) Directions, 2016, as amended) has three CICs as part of the Group as detailed in note 61 to the standalone financial statements. We have not, however, separately evaluated whether the information provided by the management is accurate and complete.

Referred to in paragraph 16 of the Independent auditors' report of even date to the members of Welspun Corp Limited on the standalone financial statements as of and for the year ended March 31, 2022

- xvii. The Company has not incurred any cash losses in the financial year or in the immediately preceding financial year.
- xviii. There has been no resignation of the statutory auditors during the year and accordingly the reporting under clause (xviii) is not applicable.
- xix. According to the information and explanations given to us and on the basis of the financial ratios, ageing and expected dates of realisation of financial assets and payment of financial liabilities, other information accompanying the standalone financial statements, our knowledge of the Board of Directors and management plans and based on our examination of the evidence supporting the assumptions, nothing has come to our attention, which causes us to believe that any material uncertainty exists as on the date of the audit report that Company is not capable of meeting its liabilities existing at the date of balance sheet as and when they fall due within a period of one year from the balance sheet date. We, however, state that this is not an assurance as to the future viability of the Company. We further state that our reporting is based on the facts up to the date of the audit report and we neither give any guarantee nor any assurance that all liabilities falling due
- within a period of one year from the balance sheet date, will get discharged by the Company as and when they fall due.
- xx. (a) In respect of other than ongoing projects, as at balance sheet date, the Company does not have any amount remaining unspent under Section 135(5) of the Act.
 - (b) In respect of ongoing projects, as at balance sheet date, the Company does not have any amount remaining unspent under Section 135(5) of the Act. Accordingly, reporting under this clause is not applicable.
- xxi. The reporting under clause 3(xxi) of the Order is not applicable in respect of audit of standalone financial statements. Accordingly, no comment in respect of the said clause has been included in this report.

For Price Waterhouse Chartered Accountants LLP Firm Registration Number: 012754N/N500016

Neeraj Sharma

Partner ip No. 108391

Place: Mumbai Membership No. 108391 Date: May 27, 2022 UDIN: 22108391AJSHPS2221



Standalone Balance Sheet

as at March 31, 2022

(All amounts in Rupees (Rs.) million, unless otherwise stated)

	Notes	As at March 31, 2022	As at March 31, 2021
ETS			
Non-current assets			
Property, plant and equipment	3(a)	9,643.69	10,367.47
Capital work-in-progress	3(a)	42.43	103.44
Right-of-use assets	3(b)	229.71	351.48
Investment property	4	156.42	149.55
Intangible assets	5	42.48	70.56
Intangible assets under development	5	9.02	-
Financial assets			
Investments in subsidiaries, associate and joint venture	6	13,487.28	5,033.23
Investments	7(a)	1.24	799.68
Loans	8(a)	886.34	
Other financial assets	9(a)	831.47	202.05
Other non-current assets	10(a)	333.38	266.34
Total non-current assets		25,663.46	17,343.80
Current assets		,	,
Inventories	11	7,900.73	5,524.23
Financial assets		7,000170	0,02 1120
Investments	7(b)	13,973.11	11,400.92
Trade receivables	12	8.014.78	6,064.50
Cash and cash equivalents	13	3,564.96	912.14
Bank balances other than cash and cash equivalents	14	188.12	304.72
Loans	8(b)	2.493.41	62.73
			8.721.50
Other financial assets	9(b)	1,225.23	
Other current assets	10(b)	1,293.22	1,378.67
Assets held for sale	15	15.32	74.700.4
Total current assets		38,668.88	34,369.4
Total Assets		64,332.34	51,713.21
TY AND LIABILITIES			
Equity			
Equity share capital	16(a)	1,304.75	1,304.43
Other equity			
Reserves and surplus	16(b)	29,363.57	25,780.00
Other reserves	16(c)	(124.26)	(25.10)
Share application money pending allotment	16(d)	<u> </u>	6.50
Total equity		30,544.06	27,065.83
LIABILITIES			
Non-current liabilities			
Financial liabilities			
Borrowings	17(a)	7,902.98	4,343.47
Lease liabilities	3(b)	100.10	190.82
Other financial liabilities	18(a)	114.30	3,629.68
Provisions	19(a)	529.76	718.33
Deferred tax liabilities (net)	20	90.53	120.62
Government grants	21	703.56	908.32
Total non-current liabilities		9,441.23	9,911.24
Current liabilities		3,111120	3,31112
Financial liabilities			
Borrowings	17(b)	5,211.49	968.14
Lease liabilities	3(b)	81.23	84.09
Trade payables	3(0)	01.23	04.03
- total outstanding dues of micro and small enterprises	23	15.17	75.95
		9,652.26	
- total outstanding dues other than above	23		4,783.64
Other financial liabilities	18(b)	345.41	447.88
Provisions	19(b)	299.00	309.49
Government grants	21	204.76	204.76
Current tax liabilities (net)	24	4,723.25	4,792.42
		3,814.48	3,069.77
Other current liabilities	22		
Other current liabilities Total current liabilities	22	24,347.05	14,736.14
Other current liabilities	22		14,736.14 24,647.38 51,713.21

This is the standalone balance sheet referred to in our report of even date.

For Price Waterhouse Chartered Accountants LLP

Firm Registration No: 012754N / N500016

Neeraj Sharma Partner

Membership No.108391

Place: Mumbai Date: May 27, 2022

For and on behalf of Board

B.K.Goenka Chairman DIN No.00270175

Percy Birdy

Chief Financial Officer

Place: Mumbai Date: May 27, 2022

Vipul Mathur

Managing Director and Chief Executive Officer DIN - 07990476

Pradeep Joshi

Company Secretary FCS-4959

Standalone Statement of Profit and Loss

(All amounts in Rupees (Rs.) million, unless otherwise stated)

	Notes	Year ended March 31, 2022	Year ended March 31, 2021
Continuing operations			
Revenue from operations	25	52,878.73	52,854.14
Other income	26	4,826.19	8,649.03
Total income		57,704.92	61,503.17
Expenses			
Cost of materials consumed	27	39,320.63	28,734.38
Purchases of stock-in-trade	28	1,466.68	249.36
Changes in inventories of work-in progress and finished goods	29	204.01	6,429.66
Employee benefit expense	30	2,090.24	1,967.69
Depreciation and amortisation expense	31	1,152.75	1,096.79
Other expenses	32	6,753.24	9,341.85
Finance costs	33	768.78	579.40
Total expenses		51,756.33	48,399.13
Profit before tax		5,948.59	13,104.04
Income tax expense		<u> </u>	<u> </u>
Current tax	34	1,094.60	3,889.59
Deferred tax	35	(3.24)	(1,036.97)
Total income tax expense	_	1,091.36	2,852.62
Profit from continuing operations	_	4,857.23	10,251.42
Discontinued operations		,,,,,,,,,,,,,,,,,,,,,,,,,,,,,,,,,,,,,,,	-, -
Loss before tax from discontinued operations	50	-	(104.26)
Tax credit from discontinued operations		-	(33.26)
Loss from discontinued operations		-	(71.00)
Profit for the year (A)	_	4,857.23	10,180.42
Other comprehensive income		.,	,
Items that may be reclassified to profit or loss			
Deferred gains/ (losses) on cash flow hedges (net)	16(c)	(142.68)	38.21
Income tax relating to this item	10(0)	33.35	(16.64)
		(109.33)	21.57
Items that will not be reclassified to profit or loss		(100100)	
Remeasurements of post employment benefit obligations	36	25.82	23.18
Income tax relating to this item		(6.50)	(5.83)
		19.32	17.35
Other comprehensive income for the year, net of tax (B)		(90.01)	38.92
Total comprehensive income for the year (A+B)	_	4,767.22	10,219.34
Earnings per equity share from continuing operations	58	1,7 07122	10,213101
Basic earnings per share (in Rupees)		18.61	39.29
Diluted earnings per share (in Rupees)		18.57	39.19
Loss per equity share from discontinuing operations	58	10.07	33.13
Basic loss per share (in Rupees)			(0.27)
Diluted loss per share (in Rupees)			(0.27)
Earnings per equity share from continuing and discontinuing operations	58		(0.27)
Basic earnings per share (in Rupees)	50	18.61	39.02
Diluted earnings per share (in Rupees)		18.57	38.92
The above standard and the second of small and the second language of the small and t		10.57	30.92

The above standalone statement of profit and loss should be read in conjunction with the accompanying notes.

This is the standalone statement of profit and loss referred to in our report of even date.

For Price Waterhouse Chartered Accountants LLP

Firm Registration No: 012754N / N500016

Neeraj Sharma

Partner Membership No.108391

Place: Mumbai Date: May 27, 2022 For and on behalf of Board **B.K.Goenka**

Chairman DIN No.00270175

Percy Birdy Chief Financial Officer

Place: Mumbai Date: May 27, 2022 **Vipul Mathur**

Managing Director and Chief Executive Officer DIN - 07990476

Pradeep Joshi Company Secretary FCS-4959



Standalone Statement of Cash Flows

(All amounts in Rupees (Rs.) million, unless otherwise stated)

		Year ended March 31, 2022	Year ended March 31, 2021
A)	Cash flow from operating activities		
	Profit/ (loss) before tax		
	Continuing operations	5,948.59	13,104.04
	Discontinued operations	-	(104.26)
	Profit before tax	5,948.59	12,999.78
	Adjustments for:		
	Depreciation and amortisation expense	1,152.75	1,096.79
	Employee share-based expense	5.60	17.30
	Loss/ (gain) on disposal of property, plant and equipment (net)	68.12	(575.35)
	Loss on sale of disposal group classified as held for sale	-	32.44
	Reversal of Impairment loss on disposal group (net)	-	(51.90)
	Gain on sale/redemption of	-	-
	Current investments	(56.34)	(488.19)
	Non-current investments	-	(1.60)
	Fair valuation loss/(gain) on investment (net)	70.13	(328.15)
	Liabilities/ Provision no longer required written back	-	(109.57)
	Provision for litigation, disputes and other matters (net)	9.00	(6.87)
	Allowance for doubtful debts (net)	(100.26)	217.38
	Bad debts expense	-	91.88
	Dividend income	(3,077.57)	(6,184.78)
	Interest income and commission income	(1,259.90)	(629.00)
	Interest expenses	579.02	347.20
	Unrealised net exchange differences	(10.90)	(73.50)
		(2,620.35)	(6,645.92)
	Operating profit before changes in operating assets and liabilities	3.328.24	6,353.86
	Changes in operating assets and liabilities (bracket figures represents increase in asset and decrease in liabilities)	3,323.23	-,,,,,,,,,,,,,,,,,,,,,,,,,,,,,,,,,,,,,,
	Movement in other non-current financial assets	(635.86)	(0.15)
	Movement in other non current assets	5.15	108.08
	Movement in inventories	(2,376.50)	9,440.66
	Movement in trade receivables	(1,842.68)	912.48
	Movement in other current financial assets	(650.28)	76.98
	Movement in other current assets	93.57	539.51
	Movement in other non-current financial liabilities	(0.26)	(54.80)
	Movement in trade payables	4,807.83	(5,116.57)
	Movement in other current financial liabilities	19.76	216.42
	Movement in other current liabilities	744.71	(6,925.41)
	Movement in provisions	(182.24)	37.42
	Movement in government grants	(204.76)	(319.54)
	Total changes in operating assets and liabilities	(221.56)	(1,084.92)
	Cash flow from operations	3,106.68	5.268.94
	Income taxes paid (net of refund received)	(1,173.77)	(1,486.01)
	Net cash from operating activities (A)	1,932.91	3,782.93
	The treatment operating activities (A)	1,552.51	3,702.33
B)	Cash flow used in investing activities		
	Payments for property, plant and equipment, investment property and intangible	(483.03)	(763.23)
	assets (including capital work-in-progress and intangible assets under development)		
	Proceeds from disposal of property, plant and equipment and investment property	37.69	637.51
	Proceeds from assets of disposal group	7,809.54	-
	Proceeds from sale/redemption of long term investments	-	208.38
	Purchase of long term investments	(7,683.90)	(2,076.19)
	Purchase of current investments	(161,710.25)	(99,827.63)
	Proceeds from sale/redemption of current investments	159,252.56	92,929.14
	Proceeds from maturity of fixed deposit (net)	123.04	443.14
	Interest and commission received	1,268.27	344.55
	Dividend received	3,077.57	6,184.78
	Loans given to subsidiaries	(6,661.40)	(760.00)
	Repayment of loans by subsidiaries	3,344.20	700.00
	Repayment of loans by others (net)	0.18	-
	Net cash used in investing activities (B)	(1,625.53)	(1,979.55)
		(.,020.00)	(1,070100

Standalone Statement of Cash Flows

(All amounts in Rupees (Rs.) million, unless otherwise stated)

		Year ended March 31, 2022	Year ended March 31, 2021
C) (Cash flow from/ (used in) financing activities		
F	Proceeds from Share application money pending allotment	-	6.50
F	Proceeds from long term borrowings	400.00	4,000.00
F	Repayment of long term borrowings	(270.00)	(4,770.00)
F	Proceeds from short term borrowings	20,193.02	3,332.73
F	Repayment of short term borrowings	(16,039.67)	(4,001.90)
- I	nterest paid	(531.84)	(315.75)
	Dividend paid	(1,302.65)	(129.00)
F	Principal elements of lease payments	(103.42)	(96.79)
1	Net cash from/ (used in) financing activities (C)	2,345.44	(1,974.21)
1	Net increase/ (decrease) in cash and cash equivalents (A+B+C)	2,652.82	(170.84)
	Cash and cash equivalents at the beginning of the year	912.14	1,082.98
(Cash and cash equivalents at the end of the year (refer note 13)	3,564.96	912.14
1	Net (decrease)/ increase in cash and cash equivalents	2,652.82	(170.84)
	In and investing addition		
	Non-cash investing activities:		
-	Acquisition of right-of-use asets	-	4.25

The above standalone statement of cash flows should be read in conjunction with the accompanying notes.

This is the standalone statement of cash flows referred to in our report of even date.

For Price Waterhouse Chartered Accountants LLP

Firm Registration No: 012754N / N500016

Neeraj Sharma

Partner Membership No.108391

Place: Mumbai Date: May 27, 2022

For and on behalf of Board

B.K.Goenka Chairman

DIN No.00270175

Percy Birdy

Chief Financial Officer

Place: Mumbai Date: May 27, 2022

Vipul Mathur

Managing Director and Chief Executive Officer DIN - 07990476

Pradeep Joshi

Company Secretary FCS-4959



Standalone Statement of Changes in Equity (All amounts in Rupees (Rs.) million, unless otherwise stated)

EQUITY SHARE CAPITAL Ä

Particulars									Notes	tes	Amount
Balance as at April 01, 2020											1,304.43
Changes in equity share capital during the year	ing the year								16(a)	(a)	1
Balance as at March 31, 2021											1,304.43
Changes in equity share capital during the year	ing the year								16(a)	(a)	0.32
Balance as at March 31, 2022											1,304.75
B. OTHER EQUITY [REFER NOTE 16(B) AND (C)]	OTE 16(B)	AND (C)]									
				Reserves a	Reserves and surplus	_			Other	Share	Total
									reserves	application	other
	Securities	Securities Debenture	General	Equity	Capital	Capital	Retained	Total	Cash flow	money	ednity
		reserve	0	share based	reserve	0		and	reserve	allotment	
				payments				surblus			
Balance as at April 01, 2020	7,183.71	505.84	621.73	90.65	21.78	1.79	5,920.85	14,346.35	(77.88)		14,268.47
Capital Reserve persuant to business	1	1		1	ı	1,349.02		1,349.02			1,349.02
combination (refer note 51)											
Profit for the year	1	1	1	ı	1	ı	10,180.42	10,180.42	ı	1	10,180.42
Other comprehensive income	ı	ı	1	ı	1	1	17.35	17.35	21.57	1	38.92
Total comprehensive income for the					•		10,197.77	10,197.77	21.57	•	10,219.34
year											
Movement in general reserve	1	1	370.84	ı	1			370.84	ı	ı	370.84
Movement in debenture redemption	1	(370.84)	1	1	1	1	1	(370.84)	ı	1	(370.84)
reserve											
Hedging loss transferred to inventory	'	1	1	1	1	'	'	,	31.21	1	31.21
Transactions with owners in their capacity as owners:											
Share application money pending allotment	ı	1	ı	'	ı	ı	1			6.50	6.50
Employee share-based expense	1	ı	ı	17.30	I	1	ı	17.30	ı	1	17.30
Employee share-based options lapsed	ı	1	1.87	(1.87)	ı	1	1	•			1
Dividends paid	1	1	1	1	1	1	(130.44)	(130.44)	ı	ı	(130.44)
Balance as at March 31, 2021	7,183.71	135.00	994.44	106.08	21.78	1,350.81	15,988.18	25,780.00	(25.10)	6.50	25,761.40

Standalone Statement of Changes in Equity (All amounts in Rupees (Rs.) million, unless otherwise stated)

				Reserves and surplus	nd surplus				Other	Share	Total
									reserves	application	other
•	Securities premium	securities Debenture premium redemption	General reserve	Equity settled	Capital Redemption	Capital reserve	Retained earnings	Total reserve	Cash flow hedging	money	equity
		reserve	••	share based payments	reserve			and surplus	reserve	allotment	
Profit for the year	1	1	1	1	1	1	4,857.23	4,857.23	1	1	4,857.23
Other comprehensive income	1	1		ı	1	1	19.32	19.32	(109.33)	ı	(10.06)
Total comprehensive income for the year	1	•		•			4,876.55	4,876.55	(109.33)		4,767.22
Movement in general reserve	'	'	45.00	ı	1	'	'	45.00		ı	45.00
Movement in debenture redemption reserve	1	(45.00)	1	1	1	1	1	(45.00)	1	1	(45.00)
Hedging loss transferred to inventory			'	I	ı	'			10.17	ı	10.17
Transactions with owners in their capacity as owners:											
Share application money pending allotment	1	1	1	1	1	1	1	1	1	(6.50)	(6.50)
Employee share-based expense	1	ı	1	5.60	ı	1	,	5.60	ı	ı	5.60
Options exercised	9.25	1	'	(3.08)	1			6.17	ı	ı	6.17
Employee share-based options lapsed	1	1	7.80	(7.80)	1	1	1	1	1	1	1
Dividends paid	1	1	1	ı	1	1	(1,304.75)	(1,304.75)	ı	ı	(1,304.75)
Balance as at March 31, 2022	7,192.96	90.00 1,047	1,047.24	100.80	21.78	21.78 1,350.81	19,559.98	29,363.57	(124.26)	1	29,239.31

The above standalone statement of changes in equity should be read in conjunction with the accompanying notes.

This is the standalone statement of changes in equity referred to in our report of even date.

For Price Waterhouse Chartered Accountants LLP

For and on behalf of Board

Vipul Mathur Managing Director and Chief Executive Officer DIN - 07990476	Pradeep Joshi Company Secretary FCS-4959	
B.K.Goenka Chairman DIN No.00270175	Percy Birdy Chief Financial Officer	Place: Mumbai Date: May 27, 2022
Firm Registration No: 012754N / N500016	Neeraj Sharma Partner Membership No.108391	Place: Mumbai Date: May 27, 2022



Notes annexed to and forming part of the standalone balance sheet as at March 31, 2022 and the standalone statement of profit and loss for the year ended March 31, 2022

(All amounts in Rupees (Rs.) million, unless otherwise stated)

GENERAL INFORMATION

Welspun Corp Limited (hereinafter referred to as "WCL" or "the Company") is engaged in the business of Production and Coating of High Grade Submerged Arc Welded Pipes, Hot Rolled Steel Plates and Coils.

The Company is a public limited company which is listed on the Bombay Stock Exchange (BSE) and the National Stock Exchange (NSE) and is incorporated and domiciled in India. The address of its registered office is "Welspun City", Village Versamedi, Tal. Anjar, Dist Kutch, Gujarat - 370110, India.

These standalone financial statements were approved for issue by the Board of Directors on May 27, 2022.

NOTE 1: SIGNIFICANT ACCOUNTING POLICIES

This note provides a list of the significant accounting policies adopted in the preparation of these standalone financial statements. These policies have been consistently applied to all the years presented, unless otherwise stated.

1.1 BASIS OF PREPARATION OF STANDALONE FINANCIAL STATEMENTS

a) Compliance with Ind AS

The standalone financial statements comply in all material aspects with Indian Accounting Standards (Ind AS) notified under Section 133 of the Companies Act, 2013 (the Act) [Companies (Indian Accounting Standards) Rules, 2015 as amended] and other relevant provisions of the Act.

b) Historical cost convention

The standalone financial statements have been prepared on an accrual and going concern basis. The standalone financial statements have been prepared on a historical cost basis, except for the following items:

Items	Measurement basis
Certain financial assets and liabilities (including derivatives instruments)	Fair value
Assets or disposal groups held for sale	Fair value less cost to sell
Share based payments	Fair value
Net defined benefit (asset)/ liability	Fair value of plan assets less present value of defined benefit obligations

c) Current and non-current classification

All assets and liabilities have been classified as current or non-current as per the Company's normal operating cycle (i.e 12 months) and other criteria set out in Schedule III (Division II) to the Act.

d) Recent Accounting Pronouncements

New and amended standards adopted by the Company

The Comany has applied the following amendments to Ind AS for the first time for their annual reporting period commencing 1 April 2021:

- Extension of COVID-19 related concessions - amendments to Ind AS 116
- Interest rate benchmark reform amendments to Ind AS 109, Financial Instruments, Ind AS 107, Financial Instruments: Disclosures, Ind AS 104, Insurance Contracts and Ind AS 116, Leases.

The amendments listed above did not have any impact on the amounts recognised in prior periods and are not expected to significantly affect the current or future periods.

ii. New amendments issued but not effective

The Ministry of Corporate Affairs has vide notification dated 23 March 2022 notified Companies (Indian Accounting Standards) Amendment Rules, 2022 which amends certain accounting standards, and are effective 1 April 2022. These amendments are not expected to have a material impact on the group in the current or future reporting periods and on foreseeable future transactions.

Below is a summary of such amendments:

Title	Key requirements
Ind AS 16, Property, Plant and Equipment	Proceeds before intended use of property, plant and equipment The amendment clarifies that an entity shall deduct from the cost of an item of property, plant and equipment any proceeds received from selling items produced while the entity is preparing the asset for its intended use (for example, the proceeds from selling samples produced when testing a machine to see if it is functioning properly)

Notes annexed to and forming part of the standalone balance sheet as at March 31, 2022 and the standalone statement of profit and loss for the year ended March 31, 2022

(All amounts in Rupees (Rs.) million, unless otherwise stated)

Title	Key requirements
Ind AS 37, Provisions, Contingent Liabilities and Contingent Assets	Onerous Contracts - Cost of fulfilling a contract The amendment explains that the cost of fulfilling a contract comprises: the incremental costs of fulfilling that contract and an allocation of other costs that relate directly to fulfilling contracts
Ind AS 103, Business combinations	References to the conceptual framework The amendment adds a new exception in Ind AS 103 for liabilities and contingent liabilities.
Ind AS 109, Financial Instruments	Fees included in the 10% test for derecognition of financial liabilities. The amendment clarifies which fees an entity includes when it applies the '10%' test in assessing whether to derecognise a financial liability. An entity includes only fees paid or received between the entity (the borrower) and the lender, including fees paid or received by either the entity or the lender on the other's behalf.
Ind AS 101, First time adoption	Subsidiary as a first-time adopter Simplifies the application of Ind AS 101 by a subsidiary that becomes a first-time adopter after its parent in relation to the measurement of cumulative translation differences.

iii. Reclassification consequent to amendment to Schedule III

The Ministry of Corporate Affairs amended the Schedule III to the Companies Act, 2013 on 24 March 2021 to increase the and provide additional transparency disclosures to users of financial statements. These amendments are effective from 1 April 2021. Consequent to above, the group has changed the classification/presentation of (i) current maturities of long-term borrowings (ii) security deposits, in the current year. The current maturities of long-term borrowings (including interest accrued) has now been included in the "Current borrowings"

line item. Previously, current maturities of long-term borrowings and interest accrued were included in 'other financial liabilities' line item. Further, security deposits (which meet the definition of a financial asset as per Ind AS 32) have been included in 'other financial assets' line item. Previously, these deposits were included in 'loans' line item. The group has reclassified comparative amounts to conform with current year presentation as per the requirements of Ind AS 1. Refer note no 51 of standalone financial statements.

1.2 FOREIGN CURRENCY TRANSLATION

a) Functional and presentation currency

Items included in the standalone financial statements of the Company are measured using the currency of the primary economic environment in which the Company operates ('the functional currency'). The standalone financial statements are presented in Indian rupee (INR), which is Company's functional and presentation currency.

b) Transactions and balances

Foreign currency transactions are translated into the functional currency using the exchange rates at the dates of the transactions. Foreign exchange gains and losses resulting from the settlement of such transactions and from the translation of monetary assets and liabilities denominated in foreign currencies at year end exchange rates are generally recognised in profit or loss.

Foreign exchange differences regarded as an adjustment to borrowing costs are presented in the statement of profit and loss, within finance costs. All other foreign exchange gains and losses are presented in the statement of profit and loss on a net basis within other expenses or other income, as applicable.

Non-monetary items that are measured in terms of historical cost in a foreign currency are translated using the exchange rates at the date of initial transaction.

Non-monetary items that are measured at fair value in a foreign currency are translated using the exchange rates at the date when the fair value was determined. Translation differences on assets and liabilities carried at fair value are reported as part of the fair value gain or loss.



Notes annexed to and forming part of the standalone balance sheet as at March 31, 2022 and the standalone statement of profit and loss for the year ended March 31, 2022

(All amounts in Rupees (Rs.) million, unless otherwise stated)

The Company has elected to apply the exemption from the transition date i.e. April 01, 2015 in respect of accounting policy followed for long term foreign currency monetary items. Accordingly, long term foreign currency monetary items in the standalone financial statement have been accounted in accordance with adopted under previous GAAP as given below:

- Foreign exchange differences on account of depreciable assets are adjusted in the cost of depreciable assets and depreciated over the balance life of the assets.
- In other cases, foreign exchange differences are accumulated in "Foreign Currency Monetary Item Translation Difference Account" and amortised over the balance period of such long term assets / liabilities.

1.3 REVENUE RECOGNITION

a) Sale of goods

The Company derives revenue principally from sale of pipes.

The Company recognises revenue when it satisfies a performance obligation in accordance with the provisions of contract with the customer. This is achieved when control of the product has been transferred to the customer, which is generally determined when title, ownership, risk of obsolescence and loss pass to the customer and the Company has the present right to payment, all of which occurs at a point in time upon shipment or delivery of the product. The Company considers freight activities as costs to fulfil the promise to transfer the related products and the customer payments for freight costs are recorded as a component of revenue.

A receivable is recognised when the goods are delivered as this is the point in time that the consideration is unconditional because only the passage of time is required before the payment is due.

In certain customer contracts, freight services are treated as a distinct separate performance obligation and the Company recognises revenue for such services when the performance obligation is completed.

The Company considers the terms of the contract in determining the transaction price. The transaction price is based upon the amount the Company expects to be entitled to in exchange for transferring of promised goods and services to the customer after deducting incentive programs, included but not limited to discounts, volume rebates, etc.

Revenue is recognized at a determined transaction price when identified performance obligations are satisfied. The bill and hold contracts are entered at the request of the customer. Revenue from bill and hold contracts is recognised at the agreed transaction price (determined price) .The price for bill and hold contracts is determined at the time of entering into the transaction and the performance obligation is satisfied when goods have been appropriated towards the sale transaction (the control of asset is transferred to the customer).

Revenue excludes any taxes and duties collected on behalf of the government.

b) Sale of services

The Company provides freight services to its customers. Revenue from providing freight services is recognised in the accounting period in which the services are rendered. The related freight costs incurred are included in freight expenses when the Company is acting as principal in the freight arrangement.

Freight services may be considered a separate performance obligation if control of the goods transfers to the customer before goods reach to the agreed place of shipment, but the entity has promised to ship the goods (or arrange for the goods to be shipped). In contrast, if control of a good does not transfer to the customer before goods reach to the agreed place of shipment, freight service is not a promised service to the customer. This is because freight service is a fulfillment activity as the costs are incurred as part of transferring the goods to the customer.

1.4 CONTRACT ASSETS AND CONTRACT LIABILITIES

When the Company performs a service or transfers a good in advance of receiving consideration, it recognises a contract asset or receivable.

Notes annexed to and forming part of the standalone balance sheet as at March 31, 2022 and the standalone statement of profit and loss for the year ended March 31, 2022

(All amounts in Rupees (Rs.) million, unless otherwise stated)

A contract asset is a Company's right to consideration in exchange for goods or services that the Company has transferred to a customer. If the Company transfers control of goods or services to a customer before the customer pays consideration, the Company records a contract asset when the nature of the Company's right to consideration for its performance is other than passage of time. A contract asset will be classified as a receivable when the Company's right to consideration is unconditional (that is, when payment is due only on the passage of time). The Company shall assess a contract asset for impairment in accordance with Ind AS 109. Impairment of a contract asset is measured, presented and disclosed on similar basis as other financial asset in nature of trade receivable within the scope of Ind AS 109. The Company discloses contract assets under "Other Assets".

The Company recognises a contract liability if the customer's payment of consideration precedes the Company's performance. A contract liability is recognised if the Company receives consideration (or if it has the unconditional right to receive consideration) in advance of performance. The Company discloses contract liabilities under "Other Liabilities".

1.5 SEGMENT REPORTING

The board of directors of the Company assess the financial performance and position of the Company, and makes strategic decisions. The chief operating decision makers are board of directors of the Company. Operating segments are reported in a manner consistent with the internal reporting provided to the chief operating decision maker.

1.6 GOVERNMENT GRANTS

Grants from the government are recognised at their fair value where there is a reasonable assurance that the grant will be received, and the Company will comply with all attached conditions.

Export incentives and subsidies are recognized when there is reasonable assurance that the Company will comply with the conditions and the incentive will be received.

Grants related to assets are government grants whose primary condition is that an entity qualifying for them should purchase, construct or otherwise

acquire long-term assets. Grants related to income are government grants other than those related to assets.

Government grants relating to income are deferred and recognised in the profit or loss over the period necessary to match them with the costs that they are intended to compensate and presented either under "other operating income" or are deducted in reporting the related expense.

Government grants relating to the purchase of property, plant and equipment are included in liabilities as "Government grants" and are credited to profit or loss on a straight-line basis over the expected lives of the related assets and presented within "Other operating income". In case of disposal of such property, plant and equipment, related Government Grants included in the liabilities are written back and charged to the statement of profit and loss.

1.7 INCOME TAX, DEFERRED TAX AND DIVIDEND DISTRIBUTION TAX

The Income tax expense or credit for the year is the tax payable on the current year's taxable income based on the applicable income tax rate adjusted by changes in deferred tax assets and liabilities attributable to temporary differences and to unused tax losses.

Current and deferred tax is recognised in the profit and loss except to the extent it relates to items recognised directly in equity or other comprehensive income, in which case it is recognised in equity or other comprehensive income respectively.

a) Current income tax

Current tax charge is based on taxable profit for the year. The tax rates and tax laws used to compute the amount are those that are enacted or substantively enacted, at the reporting date where the Company operates and generates taxable income. Management periodically evaluates positions taken in tax returns with respect to situations in which applicable tax regulation is subject to interpretation. It establishes provisions where appropriate on the basis of amounts expected to be paid to the tax authorities.

Current tax assets and tax liabilities are offset when there is a legally enforceable right to



Notes annexed to and forming part of the standalone balance sheet as at March 31, 2022 and the standalone statement of profit and loss for the year ended March 31, 2022

(All amounts in Rupees (Rs.) million, unless otherwise stated)

set off current tax assets against current tax liabilities and Company intends either to settle on a net basis, or to realise the asset and settle the liability simultaneously.

b) Deferred tax

Deferred tax is provided in full using the liability method, on temporary differences arising between the tax bases of assets and liabilities and their carrying amounts in the standalone financial statements. However, deferred tax liabilities are not recognized if they arise from the initial recognition of goodwill.

Deferred tax is determined using tax rates that have been enacted or substantially enacted by the end of the reporting period and are expected to apply when the related deferred tax assets is realized or deferred tax liability is settled.

Deferred tax are recognised for all deductible temporary difference and unused tax losses only if it is probable that future taxable amounts will be available to utilise those temporary differences and losses.

Deferred income tax is not accounted for if it arises from initial recognition of an asset or liability in a transaction other than a business combination that at the time of the transaction affects neither accounting profit nor taxable profit (tax loss).

The carrying amount of deferred tax assets is reviewed at each reporting date and adjusted to reflect changes in probability that sufficient taxable profits will be available to allow all or part of the asset to be recovered.

Deferred income tax assets and liabilities are off-set against each other and the resultant net amount is presented in the Balance Sheet, if and only when, (a) the Company has a legally enforceable right to set-off the current income tax assets and liabilities, and (b) the deferred income tax assets and liabilities relate to income tax levied by the same taxation authority.

Current and deferred tax is recognised in profit or loss, except to the extent that it relates to items recognised in other comprehensive income or directly in equity. In this case, the

tax is also recognised in other comprehensive income or directly in equity, respectively

c) Dividend distribution tax

Dividend distribution tax paid on the dividends is recognised consistently with the presentation of the transaction that creates the income tax consequence. Dividend distribution tax is charged to statement of profit and loss if the dividend itself is charged to statement of profit and loss. If the dividend is recognised in equity, the presentation of dividend distribution tax is recognised in equity.

1.8 LEASES

a) As a lessee

The Company leases various leasehold lands, buildings, vehicles, and office and other equipments. Rental contracts are typically made for fixed periods of one to ninety-nine years but may have extension options as described in note 3(b). Lease terms are negotiated on an individual basis and contain a wide range of different terms and conditions. The lease agreements do not impose any covenants, but leased assets may not be used as security for borrowing purposes.

Based on the notification released by MCA, Ind AS 116 has been made applicable w.e.f April 01, 2019. From April 01, 2019, leases are recognized as a right-of-use assets and a corresponding lease liability at the date at which the leased assets is available for the use by the Company.

Assets and liabilities arising from a lease are initially measured on a present value basis. Lease liabilities include the net present value of the following lease payments, as applicable:

- fixed payments (including in-substance fixed payments), less any lease incentives receivable
- variable lease payment that are based on an index or a rate, initially measured using the index or rate as at the commencement date
- amounts expected to be payable by the Company under residual value guarantees
- the exercise price of a purchase option if the lessee is reasonably certain to exercise that option, and
- payments of penalties for terminating the lease, if the lease term reflects the lessee exercising that option.

Notes annexed to and forming part of the standalone balance sheet as at March 31, 2022 and the standalone statement of profit and loss for the year ended March 31, 2022

(All amounts in Rupees (Rs.) million, unless otherwise stated)

Lease payment to be made under reasonably certain extension options are also included in the measurement of the liability. The lease payments are discounted using the interest rate implicit in the lease. If that rate cannot be readily determined, the lessee's incremental borrowing rate is used, being the rate that the lessee would have to pay to borrow the funds necessary to obtain an asset of similar value to the right-of-use asset in a similar economic environment with similar terms, security and conditions.

Lease payments are allocated between principal and finance cost. The finance cost is charged to profit or loss over the lease period so as to produce a constant periodic rate of interest on the remaining balance of the liability for each period.

Right-of-use assets are measured at cost comprising the following, wherever applicable:

- the amount of the initial measurement of lease liability
- any lease payments made at or before the commencement date less any lease incentives received
- any initial direct costs, and
- restoration costs.

Right-of-use assets are generally depreciated over the shorter of the asset's useful life and the lease term (including extension considering reasonable certainty), on a straight-line basis. If the Company is reasonably certain to exercise a purchase option, the right-of-use asset is depreciated over the underlying asset's useful life.

Payments associated with short-term leases of equipment and all leases of low-value assets are recognised on a straight-line basis as an expense in profit or loss. Short-term leases are leases with a lease term of 12 months or less. Low-value assets and short term lease assets comprises of dumpsite land, laptops and other office equipments.

b) As a lessor

Lease income from operating leases where the Company is a lessor is recognised in income on a straight-line basis over the lease term. Initial direct cost incurred in obtaining an operating lease are added to the carrying amount of the underlying asset and recognised as expense over the lease term on the same basis as lease income.

The respective leased assets are included in the balance sheet based on their nature. The Company did not need to make any adjustments to the accounting for assets held as lessor as a result of adopting the new leasing standard.

1.9 PROPERTY, PLANT AND EQUIPMENT

Freehold land is carried at historical cost. All other items of property, plant and equipment are stated at historical cost less depreciation. Historical cost includes expenditure that is directly attributable to the acquisition of the items.

Subsequent costs are included in the asset's carrying amount or recognised as a separate asset, as appropriate, only when it is probable that future economic benefits associated with the item will flow to the company and the cost of the item can be measured reliably. The carrying amount of any component accounted for as a separate asset is derecognised when replaced. All other repairs and maintenance are charged to profit or loss during the reporting period in which they are incurred.

Cost of Capital Work in Progress ('CWIP') comprises amount paid towards acquisition of property, plant and equipment outstanding as of each balance sheet date and construction expenditures, other expenditures necessary for the purpose of preparing the CWIP for it intended use and borrowing cost incurred before the qualifying asset is ready for intended use. CWIP is not depreciated until such time as the relevant asset is completed and ready for its intended use.

Depreciation methods, estimated useful lives and residual value

Freehold land is not depreciated. Leasehold improvements and Lease hold land are amortised over the shorter of estimated useful life or the related lease term. Depreciation is calculated using the straight-line method to allocate their cost, net of their residual values, over their estimated useful lives as follows:

Assets	Estimated Useful Lives (in years)
Buildings	
Building	30
Residential and other buildings	60
Road, fencing, etc.	Ranging between 3 to 15 years



Notes annexed to and forming part of the standalone balance sheet as at March 31, 2022 and the standalone statement of profit and loss for the year ended March 31, 2022

(All amounts in Rupees (Rs.) million, unless otherwise stated)

Assets	Estimated Useful Lives (in years)
Office and other equipments	
Office equipment	Ranging between 3 to 10 years
Computer	3 years except Networking equipment's which are depreciated over useful life of 5 years
Vehicles	8
Furniture and fixtures	10

These estimated useful lives are in accordance with those prescribed under Schedule II to the Companies Act, 2013 except in respect of plant and machinery wherein the estimated useful lives are different than those under Schedule II to the Companies Act, 2013 based on a technical evaluation done by the Management.

Plant and machinery is depreciated on straight line method over the useful life ranging between 2 years to 40 years in order to reflect the actual usage of the assets. The estimated useful lives of plant and machinery has been determined based on internal technical advice which considers the nature of the asset, the usage of the asset, expected physical wear and tear, the operating conditions of the asset, anticipated technological changes, etc.

The residual values are not more than 5% of the original cost of the asset.

An asset's carrying amount is written down immediately to its recoverable amount if the asset's carrying amount is greater than its estimated recoverable amount.

Estimated useful lives, residual values and depreciation methods are reviewed annually, taking into account commercial and technological obsolescence as well as normal wear and tear and adjusted prospectively, if appropriate.

Gains and losses on disposals are determined by comparing proceeds with carrying amount. These are included in profit or loss within other expenses or other income or other expenses, as applicable.

1.10 INVESTMENT PROPERTIES

Property that is held for long-term rental yields or for capital appreciation or both, and that is not occupied by the Company, is classified as Investment property. Investment property is measured initially at its cost, including related transaction costs and where applicable borrowing costs. Subsequent expenditure is capitalised to the asset's carrying amount only when it is probable that future economic benefits associated with the expenditure will flow to the Company and the cost of the item can be measured reliably. All other repairs and maintenance costs are expensed when incurred. When part of an investment property is replaced, the carrying amount of the replaced part is derecognised.

Investment properties (except freehold land) are depreciated using the straight-line method over their estimated useful lives over a period of thirty years. These estimated useful lives are in accordance with those prescribed under Schedule II to the Companies Act, 2013.

1.11 INTANGIBLE ASSETS

Intangible assets with finite useful lives acquired by the Company are measured at cost less accumulated amortization and accumulated impairment losses. Amortization is charged on a straight-line basis over the estimated useful lives. The estimated useful life and amortization method are reviewed at the end of each annual reporting period, with the effect of any changes in the estimate being accounted for on a prospective basis.

Amortisation methods and periods

Intangible assets comprise of computer software which is amortised on a straight-line basis over its expected useful life over a period of five years which is based on a technical evaluation done by the Management.

1.12 NON-CURRENT ASSETS (OR DISPOSAL GROUPS) HELD FOR SALE AND DISCONTINUED OPERATIONS

Non-current assets (or disposal groups) are classified as held for sale if their carrying amount will be recovered principally through a sale transaction rather than through continuing use and a sale is considered highly probable. They are measured at the lower of their carrying amount and fair value less costs to sell, except for assets

Notes annexed to and forming part of the standalone balance sheet as at March 31, 2022 and the standalone statement of profit and loss for the year ended March 31, 2022

(All amounts in Rupees (Rs.) million, unless otherwise stated)

such as deferred tax assets, assets arising from employee benefits, financial assets, which are specifically exempt from this requirement.

An impairment loss is recognised for any initial or subsequent write-down of the asset (or disposal groups) to fair value less costs to sell. A gain is recognised for any subsequent increases in fair value less costs to sell of an asset (or disposal groups), but not in excess of any cumulative impairment loss previously recognised. A gain or loss not previously recognised by the date of the sale of the non-current asset (or disposal groups) is recognised at the date of de-recognition.

Non-current assets (including those that are part of disposal groups) are not depreciated or amortised while they are classified as held for sale. Interest and other expenses attributable to liabilities of disposal groups classified as held for sale continue to be recognized.

Non-current assets classified as held for sale and the assets of disposal groups classified as held for sale are presented separately from the other assets in the balance sheet under the head "Assets or disposal groups classified as held for sale". The liabilities of disposal groups classified as held for sale are presented separately from other liabilities in the balance sheet under the head "Liabilities directly associated with disposal groups classified as held for sale".

A discontinued operation is a component of the entity that has been disposed of or is classified as held for sale and that represents a separate major line of business or geographical area of operations, is part of a single co-ordinated plan to dispose of such a line of business or are of operations, or is a subsidiary acquired exclusively with a view to resale. The results of discontinued operations are presented separately in the statement of profit and loss.

1.13 IMPAIRMENT OF ASSETS

Intangible assets that have an indefinite useful life are not subject to amortization and are tested annually for impairment or more frequently if events or changes in circumstances indicate that they might be impaired. Other assets are tested for impairment whenever events or changes in circumstances indicate that the carrying amount may not be recoverable. An impairment loss is

recognised for the amount by which the asset's carrying amount exceeds its recoverable amount. The recoverable amount is the higher of an asset's fair value less costs of disposal and value in use. For the purposes of assessing impairment, assets are grouped at the lowest levels for which there are separately identifiable cash inflows which are largely independent of the cash inflows from other assets or groups of assets (cash-generating units). Non-financial assets that suffered impairment are reviewed for possible reversal of the impairment at the end of each reporting period.

1.14 INVENTORIES

Raw materials, stores and spares, work in progress, traded goods and finished goods

Raw materials, stores, work in progress, traded and finished goods are stated at the lower of cost and net realisable value. Cost of raw materials and traded goods comprises cost of purchases on moving weighted average basis. Cost of work-in progress and finished goods comprises direct materials, direct labour and an appropriate proportion of variable and fixed overhead expenditure, the latter being allocated on the basis of normal operating capacity. Cost of inventories also includes all other costs incurred in bringing the inventories to their present location and condition. Costs are assigned to individual items of inventory on moving weighted average basis. Costs of purchased inventory are determined after deducting rebates and discounts. Net realisable value is the estimated selling price in the ordinary course of business less the estimated costs of completion and the estimated costs necessary to make the sale.

1.15 INVESTMENT IN SUBSIDIARIES, JOINT VENTURES AND ASSOCIATE

The investments in subsidiaries, joint ventures and associate are carried in the standalone financial statements at historical cost except when the investment, or a portion thereof, is classified as held for sale, in which case it is accounted for as Non-current assets held for sale and discontinued operations.

When the Company is committed to a sale plan involving disposal of an investment, or a portion of an investment, in any subsidiary or joint venture, the investment or the portion of the investment that will be disposed of is classified



Notes annexed to and forming part of the standalone balance sheet as at March 31, 2022 and the standalone statement of profit and loss for the year ended March 31, 2022

(All amounts in Rupees (Rs.) million, unless otherwise stated)

as held for sale when the criteria described above are met. Any retained portion of an investment in a subsidiary or a joint venture that has not been classified as held for sale continues to be accounted for at historical cost.

Company considers issuance of non-market rate redeemable preference shares by subsidiary as compound instrument comprising a loan with market terms and a capital injection and hence treat the difference between the cash paid and fair value on initial recognition as an addition to the investment in the subsidiary and presented separately as 'Investment in equity component of preference shares' under 'Equity investments in subsidiaries and joint ventures'. Equity Component is not subsequent remeasured.

1.16 FINANCIAL INSTRUMENTS

A financial instrument is any contract that gives rise to a financial asset of one entity and a financial liability or equity instrument of another entity.

a) Financial assets

(I) Classification

The Company classifies its financial assets in the following measurement categories:

- those to be measured subsequently at fair value (either through other comprehensive income, or through profit or loss); and
- those measured at amortised cost.

The classification depends on the entity's business model for managing the financial assets and the contractual terms of the cash flows.

For assets measured at fair value, gains and losses will either be recorded in profit or loss or other comprehensive income. For investments in debt instruments, this will depend on the business model in which the investment is held.

For investments in equity instruments, this will depend on whether the Company has made an irrevocable election at the time of initial recognition to account for the equity investment at fair value through other comprehensive income.

The Company reclassifies debt investments when and only when its business model for managing those assets changes.

(II) Measurement

At initial recognition, the Company measures a financial asset at its fair value plus, in the case of a financial asset not at fair value through profit or loss, transaction costs that are directly attributable to the acquisition of the financial asset. After initial recognition, financial assets not measured at fair value through profit & Loss are measured using effective interest method. The effective interest rate is the rate that exactly discounts estimated future cash flow through the expected life of the financial asset, or, where appropriate, a shorter period, to the net carrying amount on initial recognition. Transaction costs of financial assets carried at fair value through profit or loss are expensed in profit or loss.

(i) Debt instruments

Subsequent measurement of debt instruments depends on the Company's business model for managing the asset and the cash flow characteristics of the asset. There are three measurement categories into which the Company classifies its debt instruments:

- Amortised cost: Assets that are held for collection of contractual cash flows where those cash flows represent solely payments of principal and interest are measured at amortised cost. A gain or loss on a debt investment that is subsequently measured at amortised cost and is not part of a hedging relationship is recognised in profit or loss when the asset is derecognised or impaired. Interest income from these financial assets is included in other income using the effective interest rate method.
- Fair value through other comprehensive income (FVOCI): Assets that are held for collection of contractual cash flows and for selling the financial assets, where

Notes annexed to and forming part of the standalone balance sheet as at March 31, 2022 and the standalone statement of profit and loss for the year ended March 31, 2022

(All amounts in Rupees (Rs.) million, unless otherwise stated)

the assets' cash flows represent solely payments of principal and interest, are measured at fair value comprehensive other through income (FVOCI). Movements in the carrying amount are taken through OCI, except for the recognition of impairment gains or losses, interest income and foreign exchange gains and losses which are recognised in profit and loss. When the financial asset is derecognised, the cumulative gain or loss previously recognised in OCI is reclassified from equity to profit or loss and recognised in other income or other expenses (as applicable). Interest income from these financial assets is included in other income using the effective interest rate method.

Fair value through profit or loss (FVTPL): Assets that do not meet the criteria for amortised cost or FVOCI are measured at fair value through profit or loss. A gain or loss on a debt investment that is subsequently measured at fair value through profit or loss and is not part of a hedging relationship is recognised in profit or loss and presented net in the statement of profit and loss within other income or other expenses (as applicable) in the period in which it arises. Interest income from these financial assets is included in other income or other expenses, as applicable.

(ii) Equity instruments

The Company subsequently measures all equity investments at fair value. Where the Company's management has elected to present fair value gains and losses on equity investments in other comprehensive income and there is no subsequent reclassification of fair value gains and losses to profit or loss. Dividends from such investments and gain/loss on restatement of equity shares held in foreign currency are recognised in profit or loss as other income when the Company's right to receive payments is established.

Changes in the fair value of financial assets at fair value through profit or loss are recognised in other income or other expenses, as applicable in the statement of profit and loss. Impairment losses (and reversal of impairment losses) on equity investments measured at FVOCI are not reported separately from other changes in fair value.

(III) Impairment of financial assets

The Company assesses on a forward looking basis the expected credit losses associated with its assets carried at amortised cost and FVOCI debt instruments. The impairment methodology applied depends on whether there has been a significant increase in credit risk.

For trade receivables and contract assets, the Company applies the simplified approach permitted by Ind AS 109 Financial Instruments, which requires expected lifetime losses to be recognised from initial recognition of the receivables.

(IV) Derecognition of financial assets

A financial asset is derecognised only when

- The Company has transferred the rights to receive cash flows from the financial asset or
- Retains the contractual rights to receive the cash flows of the financial asset, but assumes a contractual obligation to pay the cash flows to one or more recipients.

Where the entity has transferred an asset, the Company evaluates whether it has transferred substantially all risks and rewards of ownership of the financial asset. In such cases, the financial asset is derecognised. Where the entity has not transferred substantially all risks and rewards of ownership of the financial asset, the financial asset is not derecognised.

Where the entity has neither transferred a financial asset nor retains substantially all risks and rewards of ownership of the financial asset, the financial asset is derecognised if the Company has not retained control of the financial asset. Where the Company retains control of the financial asset, the asset is continued to be recognised to the extent of continuing involvement in the financial asset.



Notes annexed to and forming part of the standalone balance sheet as at March 31, 2022 and the standalone statement of profit and loss for the year ended March 31, 2022

(All amounts in Rupees (Rs.) million, unless otherwise stated)

(V) Income recognition

(i) Interest income

Interest income from a financial assets is recognized when it is probable that the economic benefits will flow to the Group and the amount of income can be measured reliably. Interest income is accrued on time basis by reference to principal outstanding and the effective interest rate applicable which is the rate that exactly discounts estimated future cash receipts through the expected life of the financial asset to the gross carrying amount of a financial asset. When calculating the effective interest rate, the Group estimates the expected cash flows by considering all the contractual terms of the financial instrument (for example, prepayment, extension, call and similar options) but does not consider the expected credit losses.

Interest on income tax and indirect tax are recognised in the year in which it is received.

(ii) Dividend income

Dividend income are recognised in profit or loss only when the right to receive payment is established, it is probable that the economic benefits associated with the dividend will flow to the Company and the amount of the dividend can be measured reliably.

(iii) Export Benefits

In case of sale made by the Company as Support Manufacturer, export benefits arising from Duty Entitlement Pass Book (DEPB), Duty Drawback scheme and Merchandise Export Incentive Scheme (MEIS) are recognised on export of such goods in accordance with the agreed terms and conditions with customers. In case of direct exports made by the Company, export benefits arising from DEPB, Duty Drawback scheme and Merchandise Export Incentive Scheme are recognised on shipment of direct exports.

(VI) Cash and cash equivalents

Cash and cash equivalents comprise cash at bank and in hand, short-term deposits with an original maturity of three months or less and short term highly liquid investments that are readily convertible to known amounts of cash and which are subject to an insignificant risk of changes in value.

For the purposes of the statement of cash flow, cash and cash equivalents is as defined above, net of outstanding bank overdrafts. In the balance sheet, bank overdrafts are shown within borrowings in current liabilities.

(VII) Trade receivable

Trade Receivables are amounts due from customers for goods sold or services performed in the ordinary course of business. Trade receivables are recognised initially at the amount of consideration that is unconditional unless they contain significant financing components, when they are recognised at fair value. The Company holds the trade receivables with the objective to collect the contractual cash flows and therefore measures them subsequently at amortised cost less loss allowance.

b) Financial liabilities

(I) Measurement

Financial liabilities are initially recognised at fair value, reduced by transaction costs (in case of financial liability not at fair value through profit or loss), that are directly attributable to the issue of financial liability. After initial recognition, financial liabilities are measured at amortised cost using effective interest method. The effective interest rate is the rate that exactly discounts estimated future cash outflow (including all fees paid, transaction cost, and other premiums or discounts) through the expected life of the financial liability, or, where appropriate, a shorter period, to the net carrying amount on initial recognition. At the time of initial recognition, there is no financial liability irrevocably designated as measured at fair value through profit or loss.

(II) Derecognition

A financial liability is derecognised when the obligation under the liability is discharged or cancelled or expires. When an existing

Notes annexed to and forming part of the standalone balance sheet as at March 31, 2022 and the standalone statement of profit and loss for the year ended March 31, 2022

(All amounts in Rupees (Rs.) million, unless otherwise stated)

financial liability is replaced by another from the same lender on substantially different terms, or the terms of an existing liability are substantially modified, such an exchange or modification is treated as the de-recognition of the original liability and the recognition of a new liability. The difference in the respective carrying amounts is recognised in the statement of profit or loss.

(III) Borrowings

Borrowings are initially recognised at fair value, net of transaction costs incurred. Borrowings are subsequently measured at amortised cost. Any difference between the proceeds (net of transaction costs) and the redemption amount is recognised in profit or loss over the period of the borrowings using the effective interest method.

Fees paid on the establishment of loan facilities are recognised as transaction costs of the loan to the extent that it is probable that some or all of the facility will be drawn down. In this case, the fee is deferred until the draw down occurs. To the extent there is no evidence that it is probable that some or all of the facility will be drawn down, the fee is capitalised as a prepayment for liquidity services and amortised over the period of the facility to which it relates.

Borrowings are removed from the balance sheet when the obligation specified in the contract is discharged, cancelled or expired. The difference between the carrying amount of a financial liability that has been extinguished or transferred to another party and the consideration paid, including any non-cash assets transferred or liabilities assumed, is recognised in profit and loss as other income or other expenses, as applicable.

Where the terms of a financial liability are renegotiated and the entity issues equity instruments to a creditor to extinguish all or part of the liability (debt for equity swap), a gain or loss is recognised in profit or loss, which is measured as the difference between the carrying amount of the financial liability and the fair value of the equity instruments issued.

Borrowings are classified as current liabilities unless the Company has an unconditional right to defer settlement of the liability for at least 12 months after the reporting period. Where there is a breach of a material provision of a long-term loan arrangement on or before the end of the reporting period with the effect that the liability becomes payable on demand on the reporting date, the entity does not classify the liability as current, if the lender agreed, after the reporting period and before the approval of the standalone financial statements for issue, not to demand payment as a consequence of the breach.

(IV) Trade and other payables

These amounts represent liabilities for goods and services provided to the Company prior to the end of financial year which are unpaid. Trade and other payables are presented as current liabilities unless payment is not due within 12 months after the reporting period. Trade and other payables are recognised, initially at fair value, and subsequently measured at amortised cost using effective interest rate method.

Trade payables includes acceptances arrangements where operational suppliers of goods are paid by banks while Company continues to recognise the liability till settlement with the banks.

c) Financial guarantee contracts

Financial guarantee contracts are recognized as a financial liability at the time the guarantee is issued. The liability is initially measured at fair value and subsequently at the higher of the amount determined in accordance with Ind AS 37 and amount initially recognized less cumulative amortization, where appropriate. The fair value of guarantee is determined as at the present value of difference in net cash flows between the contractual payments under the debt instrument and the payment that would be required without the guarantee, or the estimated amount that would be payable to a third party for assuming the obligation. Where guarantee in relation to loan or other payables of group companies are provided for no consideration, the fair values are accounted for as contributions and recognized as part of the cost of investment.



Notes annexed to and forming part of the standalone balance sheet as at March 31, 2022 and the standalone statement of profit and loss for the year ended March 31, 2022

(All amounts in Rupees (Rs.) million, unless otherwise stated)

d) Derivatives and hedging activities

In order to hedge its exposure to foreign exchange and interest rate, the Company enters into forward and interest rate swap contracts and other derivative financial instruments. The Company does not hold derivative financial instruments for speculative purposes.

Derivatives alre initially recognised at fair value on the date a derivative contract is entered into and are subsequently marked to market to their fair value at the end of each reporting period.

The accounting for subsequent changes in fair value depends on whether the derivative is designated as a hedging instrument, and if so, the nature of the item being hedged and the type of hedge relationship designated.

The Company designates their derivatives as hedges of foreign exchange risk associated with the cash flows of highly probable forecast transactions and variable interest rate risk associated with borrowings (cash flow hedges).

The Company documents at the inception of the hedging transaction the economic relationship between hedging instruments and hedged items including whether the hedging instrument is expected to offset changes in cash flows of hedged items. The Company documents its risk management objective and strategy for undertaking various hedge transactions at the inception of each hedge relationship.

The full fair value of a hedging derivative is classified as a non-current asset or liability when the remaining maturity of the hedged item is more than 12 months; it is classified as a current asset or liability when the remaining maturity of the hedged item is less than 12 months.

(I) Cash flow hedges that qualify for hedge accounting

The effective portion of changes in the fair value of derivatives that are designated and qualify as cash flow hedges is recognised in the other comprehensive income in cash flow hedging reserve within equity, limited

to the cumulative change in fair value of the hedged item on a present value basis from the inception of the hedge. The gain or loss relating to the ineffective portion is recognised immediately in profit or loss, within other income or other expenses (as applicable).

When forward contracts are used to hedge forecast transactions, the Company generally designates the full change in fair value of the forward contract (including forward points) as the hedging instrument. In such cases, the gains and losses relating to the effective portion of the change in fair value of the entire forward contract are recognised in the cash flow hedging reserve within equity.

Amounts accumulated in equity are reclassified to profit or loss in the periods when the hedged item affects profit or loss.

Where the hedged item subsequently results in the recognition of a non-financial asset (such as inventory), both the deferred hedging gains and losses and the deferred time value of the deferred forward contracts, if any are included within the initial cost of the asset.

When a hedging instrument expires, or is sold or terminated, or when a hedge no longer meets the criteria for hedge accounting, any cumulative deferred gain or loss in equity at that time remains in equity until the forecast transaction occurs. When the forecast transaction is no longer expected to occur, the cumulative gain or loss that was reported in equity is immediately reclassified to profit or loss within other income or other expense (as applicable). If the hedge ratio for risk management purposes is no longer optimal but the risk management objective remains unchanged and the hedge continues to qualify for hedge accounting, the hedge relationship will be rebalanced by adjusting either the volume of the hedging instrument or the volume of the hedged item so that the hedge ratio aligns with the ratio used for risk management purposes. Any hedge ineffectiveness is calculated and accounted for in statement of profit or loss at the time of the hedge relationship rebalancing.

Notes annexed to and forming part of the standalone balance sheet as at March 31, 2022 and the standalone statement of profit and loss for the year ended March 31, 2022

(All amounts in Rupees (Rs.) million, unless otherwise stated)

(II) Derivatives that are not designated as hedges

The Company enters into derivative contracts to hedge risks which are not designated as hedges. Such contracts are accounted for at fair value through profit or loss and are included in other income or other expenses (as applicable).

e) Embedded Derivatives

Derivatives embedded in a host contract that is an asset within the scope of Ind AS 109 are not separated. Financial assets with embedded derivatives are considered in their entirety when determining whether their cash flows are solely payment of principal and interest.

f) Embedded foreign currency derivatives

Embedded foreign currency derivatives are not separated from the host contract if they are closely related. Such embedded derivatives are closely related to the host contract, if the host contract is not leveraged, does not contain any option feature and requires payments in one of the following currencies:

- the functional currency of any substantial party to that contract,
- the currency in which the price of the related good or service that is acquired or delivered is routinely denominated in commercial transactions around the world, and
- the currency that is commonly used in contracts to purchase or sell non-financial items in the economic environment in which the transaction takes place (i.e. relatively liquid and stable currency).

Foreign currency embedded derivatives which do not meet the above criteria are separated and the derivative is accounted for at fair value through profit and loss. The Company currently does not have any such derivatives which are not closely related.

g) Offsetting financial instruments

Financial assets and liabilities are offset and the net amount is reported in the balance sheet where there is a legally enforceable right to offset the recognised amounts and there is an intention to settle on a net basis or realise the asset and settle the liability simultaneously. The legally enforceable right must not be contingent on future events and must be enforceable in the normal course of business and in the event of default, insolvency or bankruptcy of the Company or the counterparty.

1.17 BORROWING COSTS

General and specific borrowing costs that are directly attributable to the acquisition, construction or production of a qualifying asset are capitalised during the period of time that is required to complete and prepare the asset for its intended use or sale. Qualifying assets are assets that necessarily take a substantial period of time to get ready for their intended use or sale. Investment income earned on the temporary investment of specific borrowings pending their expenditure on qualifying assets is deducted from the borrowing costs eligible for capitalisation. Other borrowing costs are expensed in the period in which they are incurred.

1.18 EMPLOYEE BENEFITS

a) Short-term obligations

Liabilities for wages and salaries, including non-monetary benefits that are expected to be settled wholly within 12 months after the end of the period in which the employees render the related service are recognised in respect of employees' services up to the end of the reporting period and are measured at the amounts expected to be paid when the liabilities are settled. The liabilities are presented as current employee benefit obligations in the balance sheet.

b) Other long-term employee benefit obligations

The liabilities for earned leave are not expected to be settled wholly within 12 months after the end of the period in which the employees render the related service. They are therefore measured as the present value of expected future payments to be made in respect of services provided by employees up to the end of the reporting period using the projected unit credit method. The benefits are discounted using the market yields at the end of the reporting period that have terms approximating to the terms of the related obligation. Remeasurements as a result of experience adjustments and changes in actuarial assumptions are recognised in profit or loss.



Notes annexed to and forming part of the standalone balance sheet as at March 31, 2022 and the standalone statement of profit and loss for the year ended March 31, 2022

(All amounts in Rupees (Rs.) million, unless otherwise stated)

The obligations are presented as current liabilities in the balance sheet if the entity does not have an unconditional right to defer settlement for at least twelve months after the reporting period, regardless of when the actual settlement is expected to occur.

c) Post-employment obligations

The Company operates the following post-employment schemes:

- defined benefit plans such as gratuity; and
- defined contribution plans such as provident fund and superannuation fund.

(I) Defined Benefit Plans

(i) Gratuity obligations

The liability or asset recognised in the balance sheet in respect of defined benefit gratuity plans is the present value of the defined benefit obligation at the end of the reporting period less the fair value of plan assets. The defined benefit obligation is calculated annually by actuaries using the projected unit credit method.

The present value of the defined benefit obligation denominated in INR is determined by discounting the estimated future cash outflows by reference to market yields at the end of the reporting period on government bonds that have terms approximating to the terms of the related obligation.

The net interest cost is calculated by applying the discount rate to the net balance of the defined benefit obligation and the fair value of plan assets. This cost is included in employee benefit expense in the statement of profit and loss.

Remeasurement gains and losses arising from experience adjustments and changes in actuarial assumptions are recognised in the period in which they occur, directly in other comprehensive income. They are included in retained earnings in the statement of changes in equity and in the balance sheet. Remeasurements are not reclassified to profit and loss in the subsequent periods.

Changes in the present value of the defined benefit obligation resulting from plan amendments or curtailments are recognised immediately in profit or loss as past service cost.

(II) Defined contribution plans

(i) Provident Fund, Employee State Insurance Corporation (ESIC) and Pension Fund

The Contribution towards provident fund, ESIC and pension fund for certain employees is made to the regulatory authorities where the Company has no further obligations. Such benefits are classified as Defined Contribution Schemes as the Company does not carry any further obligations apart from the contributions made on a monthly basis.

(ii) Superannuation Fund

Contribution towards superannuation fund for certain employees is made to SBI Life Insurance Company where the Company has no further obligations. Such benefits are classified as Defined Contribution Schemes as the Company does not carry any further obligations, apart from contribution made on monthly basis.

d) Bonus Plan

The Company recognises a liability and an expense for bonus. The Company recognises a provision where contractually obliged or where there is a past practice that has created a constructive obligation.

e) Equity-settled share-based payments (ESOP)

Equity-settled share-based payments to employees are measured at the fair value of the options at the grant date.

The fair value of option at the grant date is expensed over the vesting period with a corresponding increase in equity as "Equity settled share based payments". In case of forfeiture of unvested option, portion of amount already expensed is reversed. In a situation where the vested option forfeited or expires unexercised, the related balance standing to the credit of the "Equity settled share based payments" are transferred to the "Retained Earnings".

Notes annexed to and forming part of the standalone balance sheet as at March 31, 2022 and the standalone statement of profit and loss for the year ended March 31, 2022

(All amounts in Rupees (Rs.) million, unless otherwise stated)

When the options are exercised, the Company issues new equity shares of the Company of ₹ 5 each fully paid-up. The proceeds received and the related balance standing to credit of the Equity settled share based payments, are credited to share capital (nominal value) and Securities Premium.

1.19 PROVISIONS, CONTINGENT LIABILITIES AND CONTINGENT ASSETS

a) Provisions

Provisions for legal claims are recognised when the Company has a present legal or constructive obligation as a result of past events, it is probable that an outflow of resources will be required to settle the obligation and the amount can be reliably estimated. Provisions are not recognised for future operating losses.

Where there are a number of similar obligations, the likelihood that an outflow will be required in settlement is determined by considering the class of obligations as a whole. A provision is recognised even if the likelihood of an outflow with respect to any one item included in the same class of obligations may be small. Provisions are measured at the present value of management's best estimate of the expenditure required to settle the present obligation at the end of the reporting period. The discount rate used to determine the present value is a pre-tax rate that reflects current market assessments of the time value of money and the risks specific to the liability. The increase in the provision due to the passage of time is recognised as interest expense.

The measurement of provision for restructuring includes only direct expenditures arising from the restructuring, which are both necessarily entailed by the restructuring and not associated with the ongoing activities of the Company.

b) Contingent liabilities

Contingent liabilities are disclosed when there is a possible obligation arising from past events the existence of which will be confirmed only by the occurrence or non-occurrence of one or more uncertain future events not wholly within the control of the company or a present obligation that arises from past events where it is either not probable that an outflow of resources will be required to settle or a reliable estimate of the amount cannot be made.

c) Contingent Assets

Contingent Assets are disclosed, where an inflow of economic benefits is probable.

1.20 CONTRIBUTED EQUITY

Equity shares are classified as equity. Incremental costs directly attributable to the issue of new shares or options are shown in equity as a deduction, net of tax, from the proceeds.

1.21 DIVIDENDS

Provision is made for the amount of any dividend declared, being appropriately authorised and no longer at the discretion of the entity, on or before the end of the reporting period but not distributed at the end of the reporting period.

1.22EARNINGS PER SHARE

a) Basic earnings per share

Basic earnings per share is calculated by dividing:

- the profit attributable to owners of the Company; and
- by the weighted average number of equity shares outstanding during the financial year, adjusted for bonus elements in equity shares issued during the year and excluding treasury shares.

b) Diluted earnings per share

Diluted earnings per share adjust the figures used in the determination of basic earnings per share to take into account:

- the after income tax effect of interest and other financing costs associated with dilutive potential equity shares; and
- the weighted average number of additional equity shares that would have been outstanding assuming the conversion of all dilutive potential equity shares.

1.23ROUNDING OF AMOUNTS

All amounts disclosed in the standalone financial statements and notes have been rounded off to the nearest Rupees millions (upto two decimals), unless otherwise stated as per the requirement of Schedule III (Division II).

1.24 BUSINESS COMBINATIONS

The acquisition method of accounting is used to account for all business combinations, regardless of whether equity instruments or other assets are acquired. The consideration transferred for the acquisition of a subsidiary comprises the



Notes annexed to and forming part of the standalone balance sheet as at March 31, 2022 and the standalone statement of profit and loss for the year ended March 31, 2022

(All amounts in Rupees (Rs.) million, unless otherwise stated)

- fair values of the assets transferred
- liabilities incurred to the former owners of the acquired business
- equity interests issued by the group
- fair value of any asset or liability resulting from a contingent consideration arrangement.

Identifiable assets acquired and liabilities and contingent liabilities assumed in a business combination are, with limited exceptions, measured initially at their fair values at the acquisition date. The group recognises any non-controlling interest in the acquired entity on an acquisition-by-acquisition basis either at fair value or at the non-controlling interest's proportionate share of the acquired entity's net identifiable assets.

The excess of the:

- consideration transferred
- amount of any non-controlling interest in the acquired entity
- acquisition-date fair value of any previous equity interest in the acquired entity

over the fair value of the net identifiable assets acquired is recorded as goodwill. If those amounts are less than the fair value of the net identifiable assets of the business acquired, the difference is recognised in other comprehensive income and accumulated in equity as capital reserve provided there is clear evidence of the underlying reasons for classifying the business combination as a bargain purchase. In other cases, the bargain purchase gain is recognised directly in equity as capital reserve.

Where settlement of any part of cash consideration is deferred, the amounts payable in the future are discounted to their present value as at the date of exchange. The discount rate used is the entity's incremental borrowing rate, being the rate at which a similar borrowing could be obtained from an independent financier under comparable terms and conditions.

Contingent consideration is classified either as equity or a financial liability. Amounts classified as a financial liability are subsequently remeasured to fair value with changes in fair value recognised in profit or loss.

If the business combination is achieved in stages, the acquisition date carrying value of the acquirer's previously held equity interest in the acquiree is remeasured to fair value at the acquisition date. Any gains or losses arising from such remeasurement are recognised in profit or loss or other comprehensive income, as appropriate.

NOTE 2: CRITICAL ESTIMATES AND JUDGMENTS

The preparation of standalone financial statements requires the use of accounting estimates which, by definition, will seldom equal the actual results. Management also needs to exercise judgment in applying the Company's accounting policies. This note provides an overview of the areas that involved a higher degree of judgment or complexity, and of items which are more likely to be materially adjusted due to estimates and assumptions turning out to be different than those originally assessed. Detailed information about each of these estimates and judgments is included in relevant notes together with information about the basis of calculation for each affected line item in the standalone financial statements.

Critical estimates and judgments

i) Estimation of Provisions and Contingent Liabilities

The Company exercises judgment in measuring and recognising provisions and the exposures to contingent liabilities which is related to pending litigation or other outstanding claims. Judgement is necessary in assessing the likelihood that a pending claim will succeed, or a liability will arise, and to quantify the possible range of the financial settlement. Because of the inherent uncertainty in this evaluation process, actual liability may be different from the originally estimated as provision (Refer note 37 and 45).

ii) Estimation of useful life of Property, Plant and Equipment

Property, Plant and Equipment represent a significant proportion of the asset base of the Company. The charge in respect of periodic depreciation is derived after determining an estimate of an asset's expected useful life and the expected residual value at the end of its life. The useful lives and residual values of Company's assets are determined by management at the time the asset is acquired and reviewed periodically, including at each financial year end. The lives are based on historical experience with similar assets as well as anticipation of future events, which may

Notes annexed to and forming part of the standalone balance sheet as at March 31, 2022 and the standalone statement of profit and loss for the year ended March 31, 2022

(All amounts in Rupees (Rs.) million, unless otherwise stated)

impact their life, such as changes in technology (Refer note 1.9).

iii) Estimation of Provision for Inventory

The Company writes down inventories to net realisable value based on an estimate of the realisability of inventories. Write downs on inventories are recorded where events or changes in circumstances indicate that the balances may not realised. The identification of write-downs requires the use of estimates of net selling prices of the down-graded inventories. Where the expectation is different from the original estimate, such difference will impact the carrying value of inventories and write-downs of inventories in the periods in which such estimate has been changed.

iv) Estimation of Defined Benefit Obligation

The present value of the defined benefit obligations depends on a number of factors that are determined on an actuarial basis using a number of assumptions. The assumptions used in determining the net cost (income) for post employments plans include the discount rate. Any changes in these assumptions will impact the carrying amount of such obligations.

The Company determines the appropriate discount rate at the end of each year. This is the interest rate that should be used to determine the present value of estimated future cash outflows expected to be required to settle the

defined benefit obligations. In determining the appropriate discount rate, the Company considers the interest rates of government bonds of maturity approximating the terms of the related plan liability (Refer note 36).

v) Estimated fair value of Financial Instruments

The fair value of financial instruments that are not traded in an active market is determined using valuation techniques. The Management uses its judgment to select a variety of methods and make assumptions that are mainly based on market conditions existing at the end of each reporting period (Refer note 40).

vi) Impairment of carrying value of investments and recoverability of loans to a subsidiary:

Determining whether the impairment of carrying value of investments in a subsidiary and recoverability of loans to a subsidiary requires an estimate of the value in use of investments and loans.

In considering the value in use, the board of directors of Investee Company have selected the appropriate method for the determination of value-in-use example market approach model, discounted cash flow model etc. Accordingly, Company anticipates the market rates from independent website, assesses the work of the external valuation expert for valuation of the Investee Company in case of market approach model.



3(a). PROPERTY, PLANT AND EQUIPMENT

Notes annexed to and forming part of the standalone balance sheet as at March 31, 2022 and the standalone statement of profit and loss for the year ended March 31, 2022

(All amounts in Rupees (Rs.) million, unless otherwise stated)

Carrying amounts	Freehold	Buildings	Plant and machinery	Office and other equipments	Vehicles	Furniture and fixtures	Total
Year ended March 31, 2021							
Gross carrying amount							
Balance as at April 01, 2020	588.53	3,679.63	8,449.75	134.56	21.75	89.39	12,963.61
Addition pursuant to business combination (refer note 51)	331.94	1,012.56	2,630.97	11.30	6.39	7.52	4,000.68
Additions	51.64	489.51	674.84	28.33	1.90	32.05	1,278.27
Disposals	0.52	1	74.18	6.38	ı	0.41	81.49
Reclassification as investment property (refer note 4)	0.26	1	1	1	1	1	0.26
Gross carrying amount as at March 31, 2021	971.33	5,181.70	11,681.38	167.81	30.04	128.55	18,160.81
Year ended March 31, 2022							
Gross carrying amount							
Additions	77.02	7.32	297.63	10.03	1.88	2.68	396.56
Disposals	15.32	50.40	205.50	6.25	4.55	1	282.02
Reclassification as investment property (refer note 4)	ı	10.37	I	ı	I	1	10.37
Gross carrying amount as at March 31, 2022	1,033.03	5,128.25	11,773.51	171.59	27.37	131.23	18,264.98

3(a). PROPERTY, PLANT AND EQUIPMENT

Notes annexed to and forming part of the standalone balance sheet as at March 31, 2022 and the standalone statement of profit and loss for the year ended March 31, 2022

(All amounts in Rupees (Rs.) million, unless otherwise stated)

Accumulated denveciation	Freehold	Buildings	Diant and	Office	Vehicles	Firniting	Total
	land		machinery	and other equipments		and	
Year ended March 31, 2021							
Balance as at April 01, 2020	1	649.47	4,633.12	76.70	10.93	47.92	5,418.14
Addition pursuant to business combination (refer note 51)	1	370.46	1,102.25	8.73	3.05	99.9	1,491.15
Depreciation charge during the year	1	174.49	739.98	23.48	2.68	8.57	949.20
Disposals	1	1	57.99	4.68	1	0.17	62.84
Reclassification as investment property (refer note 4)	ı	2.31	I	1	ı		2.31
Accumulated depreciation as at March 31, 2021		1,192.11	6,417.36	104.23	16.66	62.98	7,793.34
Year ended March 31, 2022							
Depreciation charge during the year	1	182.57	792.73	20.55	2.42	9.40	1,007.67
Disposals	1	9.30	157.89	5.43	3.60	1	176.22
Reclassification as investment property (refer note 4)	1	3.50	I	1	ı	ı	3.50
Accumulated depreciation as at March 31, 2022	•	1,361.88	7,052.20	119.35	15.48	72.38	8,621.29
Net carrying amount of property, plant and equipment							
As at March 31, 2021	971.33	3,989.59	5,264.02	63.58	13.38	65.57	10,367.47
As at March 31, 2022	1,033.03	3,766.37	4,721.31	52.24	11.89	58.85	9,643.69
Capital work-in-progress							
Opening balance as at April 01, 2020	665.66						
Addition pursuant to business combination (refer note 51)	10.25						
Additions	642.52						
Capitalisation	1,214.99						
Closing balance as at March 31, 2021	103.44						
Opening balance as at April 01, 2021	103.44						
Additions	282.89						
Capitalisation	343.90						
Closing balance as at March 31, 2022	42.43						

Capital work-in-progress mainly comprises of plant and machinery.



Notes annexed to and forming part of the standalone balance sheet as at March 31, 2022 and the standalone statement of profit and loss for the year ended March 31, 2022

(All amounts in Rupees (Rs.) million, unless otherwise stated)

Capital work-in-progress ageing:

Ageing for capital work-in-progress as at March 31, 2022 is as follows:

Capital work-in-progress	Amount in	CWIP for a po	eriod of	Total
	Less than 1 year	2-3 years	More than 3 years	
Project in progress	103.44	-	-	103.44
Projects temporarily suspended	-	-	-	-
Total	103.44	-	-	103.44

Capital work-in-progress ageing

Ageing for capital work-in-progress as at March 31, 2021 is as follows:

Capital work-in-progress	Amount in	CWIP for a p	eriod of	Total
	Less than 1 year	2-3 years	More than 3 years	
Project in progress	42.43	-	-	42.43
Projects temporarily suspended	-	-	-	-
Total	42.43	-	-	42.43

Notes:

- (i) For property, plant and equipment mortgaged as security, refer note 17.
- (ii) Contractual obligations: Refer note 46 for disclosure of contractual commitments for the acquisition of property, plant and equipment.
- (iii) Project execution plans are monitored on a quarterly basis to determine whether the progress is as per the plans.
- (iv) The completion schedule for the above capital work-in-porgress is not overdue or has not exceeded its cost compared to its original plan.

3(B). RIGHT-OF-USE ASSETS

(i) Amount recognised in balance sheet

The Balance sheet shows the following amounts relating to leases:

	As at	As at
	March 31, 2022	March 31, 2021
Right-of-use assets		
Leasehold land	42.88	44.14
Buildings	148.70	205.41
Vehicle	29.95	59.90
Office and other equipments	8.18	26.90
Others	-	15.13
Total Right-of-use assets	229.71	351.48
Lease Liabilities		
Current	81.23	84.09
Non-Current	100.10	190.82
Total Lease Liabilities	181.33	274.91

Addition to the right-of-use assets during the current financial year were Nil (March 31, 2021 ₹ 4.25)

Notes annexed to and forming part of the standalone balance sheet as at March 31, 2022 and the standalone statement of profit and loss for the year ended March 31, 2022

(All amounts in Rupees (Rs.) million, unless otherwise stated)

The Company leases various leasehold lands, buildings, vehicles, and office and other equipments. Rental contracts are typically made for fixed periods of one to ninety-nine years, but may have extension options of as described in below:

Extension options for one to three years and termination options are included in a number of leasehold lands, buildings, vehicles, and office and other equipments across the Company. These terms are used to maximise operational flexibility in terms of managing contracts. The majority of extension and termination options held are exercisable by the Company and the respective lessor.

(ii) Amount recognised in the statement of profit and loss

The statement of profit or loss shows the following amounts relating to leases:

	Year ended March 31, 2022	Year ended March 31, 2021
Depreciation charge of Right-of-use assets		
Leasehold land	0.97	0.54
Buildings	56.71	57.72
Vehicle	29.95	29.95
Office & other equipments	8.61	9.79
Others	15.13	15.51
Total	111.37	113.51
Interest and Other expense		
Interest expense on Leases (included in finance cost)	20.24	27.23
Expense relating to short-term leases (included in other expenses)	11.81	40.61
Expense relating to lease of low value assets that are not shown above as short-term leases (included in other expenses)	-	13.30
Total	32.05	81.14

The total cash outflow for the leases for the year ended March 31, 2022 was ₹103.42 (March 31, 2021 ₹ 96.79

4. INVESTMENT PROPERTY

	As at	As at
	March 31, 2022	March 31, 2021
Investment property - land	103.67	104.89
Investment property - building	52.75	44.66
Total investment property	156.42	149.55

	Year ended March 31, 2022	Year ended March 31, 2021
Gross carrying amount		
Opening balance	163.87	87.39
Addition pursuant to business combination (refer note 51)	-	76.22
Transferred from property, plant and equipment (refer note 3(a))	10.37	0.26
Closing balance	174.24	163.87
Accumulated Depreciation		
Opening balance	14.32	12.01
Transferred from property, plant and equipment (refer note 3(a))	3.50	2.31
Closing balance	17.82	14.32



Notes annexed to and forming part of the standalone balance sheet as at March 31, 2022 and the standalone statement of profit and loss for the year ended March 31, 2022

(All amounts in Rupees (Rs.) million, unless otherwise stated)

(i) Amount recognised in statement of profit and loss under the head "Other income"

	Year ended March 31, 2022	Year ended March 31, 2021
Rental Income	16.83	26.02
	16.83	26.02

There are no direct operating expenses (including repairs and maintenance) on investment properties recognised in statement of profit and loss.

(ii) Fair Value

	Year ended March 31, 2022	Year ended March 31, 2021
Investment property - land	288.62	296.43
Investment property - building	176.95	167.67
	465.57	464.10

Estimation of fair value

The Company has obtained independent valuation of its freehold land located at Anjar, flat located at Mumbai and office located in Delhi based on current prices in an active market for properties of similar nature. The fair values of investment property have been determined by an independent valuer. The main inputs used are the rental growth rates and a study of the micro market in discussion with industry experts. Resulting fair value estimate for investment property are included in level 3.

5. INTANGIBLE ASSETS

Carrying amounts	Intangible assets (Software	
Year ended March 31, 2021		
Gross carrying amount		
Balance as at April 01, 2020	209.30	
Addition pursuant to business combination (refer note 51)	5.28	
Additions	15.46	
Gross carrying amount as at March 31, 2021	230.04	
Year ended March 31, 2022		
Gross carrying amount		
Additions	5.64	
Gross carrying amount as at March 31, 2022	235.68	
Accumulated amortisation	Intangible	
	assets (Software)	
Year ended March 31, 2021		
Balance as at April 01, 2020	120.41	
Addition pursuant to business combination (refer note 51)	4.99	
Amortisation charge during the year	34.08	
Accumulated amortisation as at March 31, 2021	159.48	
Year ended March 31, 2022		
Amortisation charge during the year	33.71	
Accumulated amortisation as at March 31, 2022	193.19	

Notes annexed to and forming part of the standalone balance sheet as at March 31, 2022 and the standalone statement of profit and loss for the year ended March 31, 2022

(All amounts in Rupees (Rs.) million, unless otherwise stated)

Accumulated amortisation	Intangible assets (Software)
Net carrying amount of Intangible assets	
As at March 31, 2021	70.56
As at March 31, 2022	42.48
Intangible assets under development (IAUD)	
Opening balance as at April 01, 2020	8.13
Additions	3.00
Capitalisation	11.13
Closing balance as at March 31, 2021	-
Opening balance as at April 01, 2021	-
Additions	9.02
Capitalisation	-
Closing balance as at March 31, 2022	9.02

Intangible assets under development ageing:

Ageing for intangible assets under development as at March 31, 2022 is as follows:

Intangible assets under development ageing	Amount in IAUD for a period of			ent ageing Amount i		Total
	Less than 1 year	2-3 years	More than 3 years			
Project in progress	9.02	-	-	9.02		
Projects temporarily suspended	-	-	-	-		
Total				9.02		

Notes

Contractual obligations: Refer note 46 for disclosure of contractual commitments.

6. INVESTMENTS IN SUBSIDIARIES, ASSOCIATE AND JOINT VENTURE (REFER NOTE 42) (FULLY PAID UP)

Valued at cost Unquoted

			As at March 31, 2022	As at March 31, 2021
I.	Inv	estments in equity instruments of subsidiaries		
	i)	Wholly owned subsidiaries		
		Welspun Pipes Inc.	0.44	0.44
		1,000 (March 31, 2021: 1,000) equity shares of USD 0.0001 each		
		Welspun Tradings Limited	50.22	50.22
		5,013,402 (March 31, 2021: 5,013,402) equity shares of ₹ 10 each		
		Welspun DI Pipes Limited	295.68	0.11
		29,511,000 (March 31, 2021: 11,000) equity shares of ₹ 10 each (refer note (iii) below)		
		Welspun Metallics Limited	861.94	0.11



Notes annexed to and forming part of the standalone balance sheet as at March 31, 2022 and the standalone statement of profit and loss for the year ended March 31, 2022

(All amounts in Rupees (Rs.) million, unless otherwise stated)

		As at March 31, 2022	As at March 31, 2021
	85,011,000 (March 31, 2021: 11,000) equity shares of ₹ 10 each (refer note (iii) below)		
	Welspun Mahatva Plastic Products and Building Materials Private Limited	0.01	-
	1,000 (March 31, 2021: Nil) equity shares of ₹ 10 each (refer note (i) below)		
	Anjar TMT Steel Private Limited	200.10	-
	20,010,000 (March 31, 2021: Nil) equity shares of ₹ 10 each (refer note (ii) below)		
	ii) Other subsidiary		
	Welspun Mauritius Holdings Limited	4.70	4.70
	102,089 (March 31, 2021: 102,089) equity shares of USD 1 each		
		1,413.09	55.58
	Quoted		
	Equity investments carried at cost		
	Welspun Specialty Solutions Limited	2,836.50	2,836.50
	265,190,034 (March 31, 2021: 265,190,034) equity shares of ₹ 6 each, fully paid up (refer note 51)		
		2,836.50	2,836.50
	Total Investments in equity instruments of subsidiaries	4,249.59	2,892.08
II.	Investment in equity component of preference shares		
	Other subsidiary		
	Welspun Mauritius Holdings Limited	293.75	293.75
	Total investment in equity component of preference shares	293.75	293.75
III.	Investments in preference shares of subsidiaries		
	Wholly owned subsidiaries		
	Welspun DI Pipes Limited (refer note no.(iii) below)	1,800.00	150.00
	180,000,000 (March 31, 2021: 15,000,000) 8% Convertible Non-Cumulative Optionally Redeemable Preference Share of ₹ 10 each		
	Welspun Metallics Limited (refer note no. (iii) below)	2,120.00	740.00
	212,000,000 (March 31, 2021: 74,000,000) 8% Convertible Non-Cumulative Optionally Redeemable Preference Share of ₹ 10 each		
	Anjar TMT Steel Private Limited (refer note no. (ii) below)	248.15	-
	24,815,000 (March 31, 2021: Nil) 7.75% Convertible Non-Cumulative Optionally Redeemable Preference Share of ₹ 10 each		
	Total investments in preference shares of subsidiaries	4,168.15	890.00
	Equity investments in subsidiaries associates and joint ventures (refer note 42) (fully paid up) (Contd)		
IV.	Investment in compulsory convertible debentures of subsidiaries		
	Wholly owned subsidiaries		
	Welspun DI Pipes Limited (refer note (iii) below)	-	95.57
	Nil (March 31, 2021: 9,500,000) compulsorily convertible debentures of ₹ 10 each		

Notes annexed to and forming part of the standalone balance sheet as at March 31, 2022 and the standalone statement of profit and loss for the year ended March 31, 2022

(All amounts in Rupees (Rs.) million, unless otherwise stated)

	As at March 31, 2022	As at March 31, 2021
Welspun Metallics Limited (refer note (iii) below)	-	861.83
Nil (March 31, 2021: 85,000,000) compulsorily convertible		
debentures of ₹10 each		
Total investment in compulsory convertible debentures of subsidiaries	-	957.40
V. Investment in optionally convertible debentures of subsidiarie	S	
Wholly owned subsidiaries		
Welspun Mahatva Plastic Products and Building Materials Private	e 4,010.00	-
Limited (refer note (i) below)		
40,100,000 (March 31, 2021: Nil) debenture of ₹ 100 each		
	4,010.00	-
VI. Investments in equity instruments of associate and joint venture	re	
Joint venture:		
Welspun Wasco Coatings Private Limited	254.65	254.65
25,465,014 (March 31, 2021: 25,465,014) equity shares of ₹ 10 ea	ach	
Less: Provision for Impairment in equity investment	(254.65)	(254.65)
Associate:		
Welspun Captive Power Generation Limited (refer note 51)		
6,705,693 (March 31, 2021: Nil) equity shares of ₹ 10 each	765.79	-
Total investments in equity instruments of associate	765.79	-
and joint venture		
Total equity investments in subsidiaries, associate and joint venture	e 13,487.28	5,033.23
Aggregate market value of quoted investments	4,030.89	3,328.13
Aggregate amount of quoted investments	2,836.50	2,836.50
Aggregate amount of unquoted investments	10,650.78	2,196.73
Aggregate amount of impairment in the value of investments	254.65	254.65

Note:

Pursuant to the meeting of board of directors held on October 28, 2021, the Company on November 26, 2021, has acquired 100% of equity shares of Welspun Mahatva Plastic Products and Building Materials Private Limited (Mahatva) for purchase consideration of ₹ 0.01. Accordingly Welspun Mahatva Plastic Products and Building Materials Private Limited is now a wholly owned subsidiary of the Company. Welspun Mahatva Plastic Products and Building Materials Private Limited is incorporated in the current financial year for the manufacturing of plastic products. Further as at March 30, 2022, the Company has also invested 0.01% optionally convertible debentures of Welspun Mahatva Plastic Products and Building Materials Private Limited of ₹ 4,010 million.

March 31, 2022:-

Terms and rights of 0.01% Optionally Convertible Debentures (OCDs):

0.01% Optionally Convertible Debentures (OCDs) having face value of ₹ 100 each shall be convertible at the option of WCL, the holder at any time during the tenure of the debentures into 10 equity shares of ₹ 10 each. If the OCD are not redeemed within 5 years from the date of issue, the OCD will be mandatorily converted into equity shares. The OCD shall be redeemable at the option of Mahatva, the issuer, any-time from the date of issue but not later than 5 years.

ii Anjar TMT Steel Private Limited (Anjar ATMT) became a subsidiary (100%) of the Company pursuant to Merger order dated March 16, 2022 (refer note 51). Company holds 20,010,000 equity shares of Anjar TMT of par value ₹10 amounting to ₹ 200.10.



Notes annexed to and forming part of the standalone balance sheet as at March 31, 2022 and the standalone statement of profit and loss for the year ended March 31, 2022

(All amounts in Rupees (Rs.) million, unless otherwise stated)

The Company invested in 24,815,000, 7.75% Convertible Non-cumulative Optionally Redeemable Preference Shares (7.75% CORPS) of par value ₹ 10. amounting to ₹ 248.15 in the current year.

March 31, 2022:-

Terms and rights of 7.75% Convertible Non-cumulative Optionally Redeemable Preference Shares (7.75% CORPS):

7.75% CORPS have par value ₹ 10 each.

The 7.75% CORPS shall be convertible into equity shares of Anjar ATMT, the issuer any time before March 31, 2036. Conversion ratio is 1:1. One 7.75% CORPS will be converted into one equity share of ₹ 10/each fully paid-up. If not converted, the 7.75% CORPS shall be redeemable at par at the option of Anjar ATMT, the issuer after March 31, 2030, but before 31st March, 2036.

iii Pursuant to the meeting of board of directors held on January 28, 2021, the Company on February 03, 2021, has acquired 100% of equity shares of Welspun DI Pipes Limited (WDI) and Welspun Metallics Limited (WML) for purchase consideration of ₹ 0.11 each. Accordingly WDI and WML became wholly owned subsidiaries of the Company. WDI and WML were incorporated in the previous financial year for the manufacturing of ductile iron pipes and pig iron, respectively.

As at February 03, 2021, the Company holds 0% Compulsorily Convertible debentures of WDI and WML for $\stackrel{?}{\stackrel{?}{?}}$ 95.57 and $\stackrel{?}{\stackrel{?}{?}}$ 861.83, respectively which are converted in the current year into 9,500,000 equity shares of WDI of par value $\stackrel{?}{\stackrel{?}{?}}$ 10 amounting to $\stackrel{?}{\stackrel{?}{?}}$ 95.57 and 85,000,000 equity shares of WML of $\stackrel{?}{\stackrel{?}{?}}$ 10 amounting to $\stackrel{?}{\stackrel{?}{?}}$ 861.83, respectively, in the current year.

Additionally, the Company has also invested 20,000,000 equity shares of WDI of $\ref{10}$ amounting to $\ref{200}$ during the current year.

March 31, 2022:-

 $Terms \ and \ rights \ of \ 8\% \ Convertible \ Non-Cumulative \ Optionally \ Redeemable \ Preference \ Share \ (8\% \ CORPS):$

The Company has also invested in the 8% CORPS of ₹ 10 each of WDI and WML for ₹1,800 and ₹ 2,120 (Previous year ₹150 and ₹ 740), respectively.

The 8% CORPS shall be convertible into equity shares of WML/ WDI, the issuer any time before March 31, 2036. Conversion ratio is 1:1 One 8% CORPS will be converted into one equity share at par. The 8% CORPS shall be Redeemable at the option of WML/ WDI, the issuer in one or more tranches at any time on or after 30th September, 2034 but before March 31, 2026 and 8% CORPS shall be redeemed at par.

Further, during the previous year the rate of 8% CORPS was 10% (reduction in the coupon rate to 8% during the current year.)

March 31, 2021:-

Terms and rights of 0% Compulsorily Convertible Debentures (CCDs):

0% Compulsorily Convertible Debentures (CCDs) have par value ₹10 each. The CCDs issued at 0% interest.

The CCDs can be converted at the option of WML/ WDI, the issuer into Equity Shares of ₹10/- each fully paid-up. Conversion Ratio 1:1

Tenor of CCDs: 18 months from the date of first allotment.

If the CCDs have not been converted at the expiry of the Tenure of CCDs, the said CCDs shall be mandatorily converted into equity shares at the end of the tenure of CCDs in accordance with the conversion ratio.

Notes annexed to and forming part of the standalone balance sheet as at March 31, 2022 and the standalone statement of profit and loss for the year ended March 31, 2022

(All amounts in Rupees (Rs.) million, unless otherwise stated)

7. INVESTMENTS

7(a) Non -current investments Investment carried at fair value through profit and loss (fully paid up) Unquoted (refer note 42)

		As at March 31, 2022	As at March 31, 2021
I.	Investments in equity instruments of other entities		
	Welspun Captive Power Generation Limited (refer note 42)	-	798.44
	Nil (March 31, 2021: 6,705,693) equity shares of ₹ 10 each (refer note 6 (VI) and 51)		
	Welassure Private Limited	1.16	1.16
	1,900 (March 31, 2021: 1,900) equity shares of ₹ 10 each		
	Welspun Global Services Limited	0.02	0.02
	1,900 (March 31, 2021: 1,900) equity shares of ₹ 10 each		
	Total investments in equity instruments of other entities	1.18	799.62
II.	In government securities at fair value through profit and loss:		
	National Saving Certificates	0.06	0.06
	Total Investment in other entities	0.06	0.06
	Total non-current investments	1.24	799.68
	Aggregate amount of unquoted investments	1.24	799.68
$\overline{}$			

Note: Investments made is in accordance with policy of Company and are approved by Board of Directors. Management also confirms that transactions are not prejudicial to shareholders of the Company.

7(b) Current investments

	As at March 31, 2022	As at March 31, 2021
Bonds	12,374.88	8,841.14
Government securities	504.25	1,009.72
Mutual funds	1,093.98	1,550.06
Total current investments	13,973.11	11,400.92

Unauoted

Investment carried at fair value through profit and loss

I. Investments in bonds

	Face Value	As at March 31, 2022		As at Marc	h 31, 2021
	in Rupees	Units	Amount	Units	Amount
10.25% ECL Finance Limited Perpetual	1,000,000	48	24.00	50	25.00
8.45% Jorabat Shillong Expressway Limited 31/01/2030	100,000	2,191	-	2,191	-
8.45% Jorabat Shillong Expressway Limited 28/02/2020	100,000	1,444	-	1,444	-
8.45% Jorabat Shillong Expressway Limited 01/03/2023	100,000	1,118	-	1,118	-
5.36% Hindustan Petroleum Corporation Limited (Series iii) 11/04/2025	1,000,000	50	49.33	50	50.00



Notes annexed to and forming part of the standalone balance sheet as at March 31, 2022 and the standalone statement of profit and loss for the year ended March 31, 2022

	Face Value	As at Marc	h 31, 2022	As at Marc	As at March 31, 2021	
	in Rupees	Units	Amount	Units	Amount	
5.40% Indian Oil Corporation Limited (Series xviii) 11/04/2025	1,000,000	-	-	50	50.00	
7.49% Power Grid Corporation of India Limited 25/10/2024	600,000	-	-	581	190.65	
6.28% Power Grid Corporation Of India Limited Bonds (Series Ixviii) 11/04/2031	1,000,000	50	47.94	50	50.00	
6.79% Bharat Sanchhar Nigam Limited 23/09/2030	4,000,000	-	-	341	341.85	
6.79% Bharat Sanchhar Nigam Limited 23/09/2030	1,000,000	50	48.79	-	-	
6.29% NTPC Limited Bonds (Series 71) 11/04/2031	1,000,000	250	239.06	200	200.10	
6.75% Housing And Urban Development Corporation Limited Bonds (Series D) 29/05/2030	1,000,000	50	49.40	50	50.31	
7.10% ICICI Bank Limited Bonds (Series Dfe20T2) 17/02/2030	1,000,000	-	-	250	258.50	
7.50% NHPC Limited Bonds (SERIES Y - STRPP 1) 07/10/2025	200,000	1,000	211.31	1,000	215.72	
6.11% Bharat Petroleum Corporation Limited 06/07/2025	2,000,000	-	-	250	248.75	
6.65% FCI Govt. Fully Serviced Bonds (Series ix) 23/10/2030	2,000,000	-	-	329	329.00	
6.65% FCI Govt. Fully Serviced Bonds (Series ix) 23/10/2030	1,000,000	700	684.25	-	-	
8.15% Bank Of Baroda P. 13/06/2026	1,000,000	-	-	100	99.50	
8.50% Canara Bank Perpetual Bonds (Series iii)	1,000,000	-	-	350	348.25	
6.41% IRFC Limited (Series 152) 11/04/2031	1,000,000	150	144.64	200	198.30	
8.44% Indian Bank Ltd Perpetual 08/12/2025	1,000,000	391	395.61	55	54.84	
4.50% Oil and Natural Gas Corporation Limited (Series iv) 09/02/2024	1,000,000	-	-	309	309.00	
6.49% National Bank For Agriculture And Rural Development Govt. Fully Serviced Bonds (Series Pmay-G Pd3) 30/12/2030	1,000,000	-	-	10	9.98	
6.45% Rec Limited Govt. Fully Serviced Bonds 07/01/2031	2,000,000	-	-	379	378.62	
6.80% State Bank Of India (Series I) 21/08/2035	2,000,000	-	-	353	352.82	
6.05% NLC India Limited (Series I) 12/02/2026	1,000,000	_	-	250	249.50	
7.00% Power Finance Corporation Limited (Series iv) 22/01/2031	1,000	247,000	251.25	146,000	146.93	
6.50% National Highways Authority of India (Series-iv- Etf-ii) 11/04/2031	1,000,000	250	242.18	250	251.13	
6.86% NHPC Limited (Series Ac - STRPP 5) 12/02/2031	100,000	-	-	100	10.00	
6.86% NHPC Limited (Series Ac - STRPP 6) 12/02/2032	100,000	-	-	100	10.00	

Notes annexed to and forming part of the standalone balance sheet as at March 31, 2022 and the standalone statement of profit and loss for the year ended March 31, 2022

	Face Value	As at Marc	h 31, 2022	As at Marc	h 31, 2021
	in Rupees	Units	Amount	Units	Amount
6.86% NHPC Limited	100,000	-	-	100	10.00
(Series Ac - STRPP 7) 11/02/2033					
6.86% NHPC Limited	100,000	-	-	100	10.00
(Series Ac - STRPP 8) 10/02/2034					
6.86% NHPC Limited	100,000	-	-	100	10.00
(Series Ac - STRPP 9) 12/02/2035					
6.86% NHPC Limited	100,000	_	-	100	10.00
(Series Ac - STRPP 10) 12/02/2036					
8.75% Axis Bank Limited Sr-28 Ncd	1,000,000	_	_	100	101.32
Perpetual Fvrs10Lac					
8.25% Bank Of Baroda Sr Xii Bd	1,000,000	20	20.19	8	7.94
Perpetual Fvrs10Lac					
8.70% Bank Of Baroda Series X NCD	1,000,000	_	_	250	251.15
Perpatual Fvrs10Lac					
5.62% Export Import Bank Of India Sr W 01	1,000,000	_	_	250	249.43
Bd 20Ju25 Fvrvs10Lac	, ,				
7.22% Export Import Bank Of India Sr-U-04	1,000,000	_	_	50	51.92
Bd 03Ag27 Fvrs10Lac	.,,				
7.03% Hindustan Petroleum	1,000,000	250	252.73	250	256.07
Corporation Limited 2030	.,000,000	200	202.70		200.07
8.37% Housing and Urban	1,000,000	_	_	250	275.40
Development Corporation Limited 2029	1,000,000			250	273.10
5.59% Housing and Urban	1,000,000	250	248.70	_	
Development Corporation Limited 2025	1,000,000	250	240.70		
7.55% Indian Railway Finance	1,000,000	150	155.41	150	158.52
Corporation Limited 2030	1,000,000	150	133.41	150	150.52
5.60% Indian Oil Corporation Limited 2026	1,000,000			50	49.37
5.50% Indian Oil Corporation Limited 2025	1,000,000	150	147.81	300	296.64
6.40% Oil and Natural Gas	1,000,000	150	147.01	100	100.00
Corporation Limited 2031	1,000,000	_	_	100	100.00
7.05% National Housing Bank 2024	1,000,000			350	367.99
6.43% National Thermal Power	1,000,000	100	00.50	200	
	1,000,000	100	96.59	200	198.90
Corporation Limited 2031	1000000			F0	49.33
5.45% National Thermal Power	1,000,000	-	-	50	49.55
Corporation Limited 2025	1000000			200	201 50
6.85% National Bank for Agriculture and Rural	1,000,000	-	_	200	201.50
Development 2031	1000000		40.50		
6.85% National Bank for Agriculture and Rural	1,000,000	50	49.52	-	-
Development 2032					
7.69% National Bank for Agriculture and Rural	1,000,000	-	_	50	53.23
Development 2024					
6.85% Power Grid Corporation of	1,000,000	-	-	200	208.84
India Limited 2025					
7.75% Power Finance	1,000,000	-	-	50	52.49
Corporation Limited 2030					
7.25% Punjab National Bank 2030	1,000,000	-	-	400	395.11
6.80% Nuclear Power Corporation of	1,000,000	-	-	150	150.68
India Limited 2031					



Notes annexed to and forming part of the standalone balance sheet as at March 31, 2022 and the standalone statement of profit and loss for the year ended March 31, 2022

	Face Value	As at Marc	h 31, 2022	As at Marc	h 31, 2021
	in Rupees	Units	Amount	Units	Amount
5.24% Small Industries Development Bank of India 2024	1,000,000	50	50.00	400	401.78
5.57% Small Industries Development Bank of India 2025	1,000,000	250	250.00	-	-
5.59% Small Industries Development Bank of India 2025	1,000,000	250	250.00	-	-
5.70% Small Industries Development Bank of India 2025	1,000,000	250	250.00	-	-
8.64% Union Bank of India 2026	10,000,000	8	80.41	25	250.00
8.85% HDFC 2022	1,000,000	_	_	239	244.78
5.63% National Bank for Agriculture and Rural Development 2025	1,000,000	750	749.63	-	-
6.44% National Bank for Agriculture and Rural Development 2030	1,000,000	150	145.85	-	-
5.85% Rural Electrification Corporation Limited 2025	1,000,000	50	49.73	-	-
6.92% Rural Electrification Corporation Limited 2032	1,000,000	186	184.87	-	-
6.09% Hindustan Petroleum Corporation Limited 2027	1,000,000	50	49.76	-	-
6.14% Indian Oil Corporation Limited 2027	1,000,000	250	249.00	-	-
6.45% ICICI 2028	1,000,000	205	201.89	-	_
6.69% National Thermal Power	1,000,000	500	490.75	-	-
Corporation Limited 2031					
6.92% Indian Railway Finance Corporation Limited 2031	1,000,000	100	99.66	-	-
6.92% Power Finance Corporation Limited 2032	1,000,000	250	248.46	-	-
7.10% Punjab National Bank 2031	10,000,000	25	250.25	-	-
7.14% Bank Of India 2031	10,000,000	28	280.00	-	-
7.09% Food Corporation of India Govt. 2031	1,000,000	40	39.81	-	-
7.17% Power Finance Corporation Limited 2025	1,000,000	24	24.81	-	-
7.17% India Infrastructure Finance Company Limited 2032	1,000,000	370	370.00	-	-
7.32% India Grid Trust 2031	1,000,000	99	99.00	-	_
7.40% Rural Electrification Corporation Limited 2024	1,000,000	10	10.38	-	-
7.48% Mangalore Refinery and Petrochemicals Limited 2032	1,000,000	471	481.61	-	_
7.49% National Highways Authority of India 2029	1,000,000	150	154.66	-	-
7.55% State Bank of India 2026	10,000,000	70	694.75	-	_
7.72% State Bank of India 2026	10,000,000	13	129.84	-	-
7.73% State Bank of India 2025	1,000,000	50	50.00	_	_
7.74% State Bank of India 2025	1,000,000	73	73.13	_	_
7.79% Power Finance Corporation Limited 2030	1,000,000	410	429.72	-	-

Notes annexed to and forming part of the standalone balance sheet as at March 31, 2022 and the standalone statement of profit and loss for the year ended March 31, 2022

(All amounts in Rupees (Rs.) million, unless otherwise stated)

	Face Value	As at March 31, 2022		As at Marc	h 31, 2021
	in Rupees	Units	Amount	Units	Amount
8.00% Bank of Baroda 2027	10,000,000	40	404.00	-	-
8.05% Canara Bank 2026	10,000,000	20	200.00	-	-
8.07% Canara Bank 2027	10,000,000	25	249.60	-	-
8.50% Canara Bank 2025	1,000,000	168	169.97	-	-
7.60% Food Corporation of India 2030	1,000,000	50	51.42	-	-
8.40% Punjab National Bank 2026	10,000,000	35	349.02	-	-
8.50% Punjab National Bank 2027	10,000,000	34	344.25	-	-
9.35% Punjab National Bank 2024	1,000,000	39	39.23	-	-
8.40% Union Bank of India 2026	10,000,000	44	444.40	-	-
7.62% Export Import Bank Of India 2026	1,000,000	25	26.31	-	-
5.20% Export Import Bank Of India 2025	1,000,000	150	150.00	-	-
5.40% Export Import Bank Of India 2025	1,000,000	150	150.00	-	-
Total investments in bonds		261,624	12,374.88	160,882	8,841.14

Unquoted

Investment carried at fair value through profit and loss

II. Investments in government securities

	Face Value	As at March 31, 2022		As at Marc	h 31, 2021
	in Rupees	Units	Amount	Units	Amount
6.90% Gujarat SDL 2030	100	-	-	2,490,000	250.39
7.29% Gujarat SDL 2032	100	5,000,000	504.25	-	-
5.85% Government of India 2030	100	-	-	2,500,000	244.45
7.17% Government of India 2028	100	-	-	2,500,000	261.50
07.02% Maharashtra 2029	100	_	-	2,500,000	253.38
Total investments in government securities		5,000,000	504.25	9,990,000	1,009.72

Unquoted

Investment carried at fair value through profit and loss

III. Investments in mutual funds

	As at Marci	As at March 31, 2022		ch 31, 2021
	Units	Amount	Units	Amount
ABSL Money Manager Fund Gr -Direct	-	-	870,518	249.99
ABSL Overnight Direct - Growth	-	-	179,712	200.01
HDFC Money Market Fund - Direct Plan - Growth	-	-	55,890	250.05
Kotak Money Market Fund - Direct Plan - Growth	-	-	71,757	249.98
Kotak Liquid Direct Plan Growth	-	-	36,068	150.01
SBI Savings Fund - Direct Plan - Growth	-	-	7,310,474	249.98
Union Liquid Fund Direct Growth - Direct Plan	-	-	100,923	200.04
Nippon india overnight fund - Direct Growth Plan	258,263	893.94	-	-
SBI Overnight Fund Direct Growth Plan	1,752,904	200.04	-	-
Total investments in mutual funds	2,011,167	1,093.98	8,625,342	1,550.06
Aggregate amount of unquoted investments		13,973.11		11,400.92
		13,973.11		11,400.92



Notes annexed to and forming part of the standalone balance sheet as at March 31, 2022 and the standalone statement of profit and loss for the year ended March 31, 2022

(All amounts in Rupees (Rs.) million, unless otherwise stated)

8. LOANS

	As at	As at
	March 31, 2022	March 31, 2021
G(a) Non-current		
Unsecured, considered good		
Loans to subsidiary (refer note (i) below and 42)	886.34	-
Loans to joint venture (refer note 42, 52 and 54)	247.01	247.01
Less: Allowance for doubtful loans	(247.01)	(247.01)
Total non-current loans	886.34	-
(b) Current		
Unsecured, considered good		
Loans to subsidiary (refer note (ii) below, 42 and 54)	2,490.78	60.00
Loans to employees	2.63	2.73
Total current loans	2,493.41	62.73
Total loans	3,379.75	62.73

Terms of repayment and interest

- (i) Carries an interest of 7.25% and repayable at maturity of 36/24 months.
- (ii) Carries an interest of 7% and repayable at maturity of 12 months.

9. OTHER FINANCIAL ASSETS

	As at	As at
	March 31, 2022	March 31, 2021
9(a)Non-current		
Secured, considered good		
Security deposits	38.65	49.72
Unsecured, considered good		
Security deposits		
Related parties (refer note 42)	83.91	93.92
Others (consists of utilities, premises etc)	708.91	51.97
Margin money deposits (refer note 14 (ii))	-	6.44
Total non-current other financial assets	831.47	202.05
9(b) Current		
Secured		
Security deposits*	11.07	10.28
Unsecured, considered good		
Security deposits		
Related parties (refer note 42)	9.92	10.44
Others	720.47	88.63
	741.46	109.35
Interest accrued on		
Loan to related parties (refer note 42)	77.76	3.69
Current investments	274.32	235.50
Others	14.33	-
	366.41	239.19

Notes annexed to and forming part of the standalone balance sheet as at March 31, 2022 and the standalone statement of profit and loss for the year ended March 31, 2022

(All amounts in Rupees (Rs.) million, unless otherwise stated)

	As at March 31, 2022	As at March 31, 2021
Other receivables from		
Related parties (refer note 42)	78.14	153.30
Receivable on sale of discontinued operations (refer note 50)	-	8,059.54
Others	2.34	44.60
	80.48	8,257.44
Derivatives designated as hedges		
Forward contracts	29.51	3.46
Derivatives not designated as hedges		
Forward contracts	7.37	12.06
	36.88	15.52
Unapplied advance with asset management company for purchase of mutual funds units	-	100.00
Total current other financial assets	1,225.23	8,721.50
Total other financial assets	2,056.70	8,923.55

^{*} Secured against particular assets of the party.

10. OTHER ASSETS

	As at March 31, 2022	As at March 31, 2021
O(a) Non-current		
Capital advances		
Related parties (refer note 42)	-	28.40
Others	161.34	60.75
Less: Allowance for doubtful capital advances	(0.90)	(0.90)
	160.44	88.25
Balance with statutory authorities	328.98	333.88
Less: Allowance for doubtful balance with statutory authorities	(294.56)	(294.56)
	34.42	39.32
Advance to suppliers	28.12	33.65
Less: Allowance for doubtful balance with vendors	(26.87)	(8.92)
	1.25	24.73
Prepaid expenses	31.03	7.80
Others*	106.24	106.24
Total other non-current assets	333.38	266.34

^{*}Represents amount recoverable from employees towards employees' contribution for provident fund (refer note 38)



Notes annexed to and forming part of the standalone balance sheet as at March 31, 2022 and the standalone statement of profit and loss for the year ended March 31, 2022

(All amounts in Rupees (Rs.) million, unless otherwise stated)

	As at March 31, 2022	As at March 31, 2021
10(b) Current		
Balance with statutory authorities	306.48	328.23
Advance to suppliers		
Secured		
Related parties (refer note 42)*	-	548.31
Unsecured, considered good		
Related parties (refer note 42)	0.01	-
Others (majorily pertains to purchase of coals)	715.81	131.56
Prepaid expenses	179.85	240.78
Advance to employees	2.22	2.13
Export benefit receivable	88.85	127.66
Total other current assets	1,293.22	1,378.67

^{*}Secured by residuary charge on current assets of related party

11. INVENTORIES (REFER NOTE 17 (B))

	As at	As at
	March 31, 2022	March 31, 2021
Raw materials	3,301.17	1,421.36
Goods-in-transit for raw materials	730.50	50.23
Work-in-progress	251.61	85.25
Finished goods	3,125.67	3,496.04
Stores and spares	491.78	471.35
Total inventories	7,900.73	5,524.23

12. TRADE RECEIVABLES (REFER NOTE 17 (B))

	As at March 31, 2022	As at March 31, 2021
Trade receivables from related parties (refer note 42)	612.36	136.30
Trade receivables from others	7,636.74	6,262.78
Allowance for doubtful debts (net)	(234.32)	(334.58)
Total receivables	8,014.78	6,064.50
Break up of security details		
Unsecured, considered good	8,014.78	6,064.50
Unsecured, considered doubtful	234.32	334.58
Total	8,249.10	6,399.08
Allowance for doubtful debts (net)	(234.32)	(334.58)
Total trade receivables	8,014.78	6,064.50

Notes annexed to and forming part of the standalone balance sheet as at March 31, 2022 and the standalone statement of profit and loss for the year ended March 31, 2022

(All amounts in Rupees (Rs.) million, unless otherwise stated)

Ageing for trade receivables as at March 31, 2022 is as follows:

Particulars	Unbilled	Not Due	Outstanding for following periods from due date				Total	
			Less than 6 months	6 months -1 year	1-2 years	2-3 years	More than 3 years	
Undisputed trade receivables	_							
(i) considered good	-	2,806.14	4,527.81	680.83	-	-	-	8,014.78
(ii) considered doubtful	-	-	63.65	3.17	167.50	-	-	234.32
Total	-	2,806.14	4,591.46	684.00	167.50	-	-	8,249.10

Ageing for trade receivables as at March 31, 2021 is as follows:

Particulars	Unbilled	Not Due	Outstanding for following periods from due date				Total	
		-	Less than 6 months	6 months -1 year	1-2 years	2-3 years	More than 3 years	
Undisputed trade receivables								
(i) considered good		2,939.55	2,845.93	274.51	4.51	-	-	6,064.50
(ii) considered doubtful	-	-	330.28	1.59	2.71	-	-	334.58
Total	-	2,939.55	3,176.21	276.10	7.22	-	-	6,399.08

Note:

- (i) The Company's trade receivable do not carry a significant financing element. Accordingly the Company has adopted a simplified approach for measurement of expected credit loss.
- (ii) There are no disputed trade receivables as at March 31, 2022 and March 31, 2021.

13. CASH AND CASH EQUIVALENTS

	As at March 31, 2022	As at March 31, 2021
Cash on hand	0.66	0.90
Balances with banks		
In current accounts	2,296.20	911.24
Deposits with Maturity of less than three months	1,268.10	-
Total cash and cash equivalents	3,564.96	912.14

14. BANK BALANCES OTHER THAN CASH AND CASH EQUIVALENTS

	As at March 31, 2022	As at March 31, 2021
Deposits with original maturity of more than three months but less than twelve months	-	15.07
Unclaimed dividend (refer note (i) below)	8.51	6.41
Margin money deposits (refer note (ii) below)	179.61	283.24
Total bank balances other than cash and cash equivalents	188.12	304.72

- (i) There are no amounts due for payment to the Investor Education and Protection Fund under Section 125 of the Companies Act, 2013 as at the year end. This amount represents restricted cash.
- (ii) Fixed deposits of ₹ 179.61 (March 31, 2021: ₹ 289.68) represent earmarked balances with banks (refer note 9(a)).



Notes annexed to and forming part of the standalone balance sheet as at March 31, 2022 and the standalone statement of profit and loss for the year ended March 31, 2022

(All amounts in Rupees (Rs.) million, unless otherwise stated)

15. ASSETS HELD FOR SALE

	As at March 31, 2022	As at March 31, 2021
Assets held for sale	15.32	-
Total assets held for sale	15.32	-

^{*} It represents land held for sale

16. EQUITY SHARE CAPITAL AND OTHER EQUITY

16(a) Share capital

	Equity shares			Preference shares		
	Number of Shares	Par value	Amount	Number of Shares	Par value	Amount
Authorised share capital						
As at April 01, 2020	304,100,000	5.00	1,520.50	98,000,000	10.00	980.00
Increase/ (decrease) during the year	-	-	-	-		-
As at March 31, 2021	304,100,000	5.00	1,520.50	98,000,000	10.00	980.00
Increase/ (decrease) during the year	-		-	302,000,000	10.00	3,020.00
As at March 31, 2022	304,100,000	5.00	1520.50	400,000,000	10.00	4000.00

		Number	Amount
		of shares	
i)	Movement in equity shares capital		
	Issued, subscribed and paid up capital		
	As at April 01, 2020	260,884,395	1,304.43
	Increase/ (decrease) during the year	-	-
	As at March 31, 2021	260,884,395	1,304.43
	Increase/ (decrease) during the year	-	-
	Shares issued on exercise of employee stock options	65,000	0.32
	(refer note 49)		
	As at March 31, 2022	260,949,395	1,304.75

ii) Terms and rights attached to shares Equity shares

The Company has only one class of equity shares having a par value of ₹ 5 per share. Each holder of equity shares is entitled to one vote per share. The dividend when proposed by the Board of Directors is subject to the approval of the shareholders in the ensuing Annual General Meeting except in case of interim dividend.

In the event of liquidation of the company the holders of the equity shares will be entitled to receive remaining assets of the Company after distribution of preferential amounts. The distribution will be in proportion to the number of equity shares held by the shareholders.

Preference shares

Preference shares does not carry any voting rights in the Company, except as provided in the Companies Act, 2013. Preference share will have priority over equity shares in the payment of dividend and repayment of capital.

Increase in authorized preference share capital pursuant to the Scheme (refer note 51)

Notes annexed to and forming part of the standalone balance sheet as at March 31, 2022 and the standalone statement of profit and loss for the year ended March 31, 2022

(All amounts in Rupees (Rs.) million, unless otherwise stated)

iii) Details of shareholders holding more than 5% shares in the Company

As at March 31, 2022	No. of shares	% holding	
Equity shares held by			
Balkrishan Goenka, Trustee of Welspun Group Master Trust	117,063,807	44.86%	
As at March 31, 2021	No. of shares	% holding	
Equity shares held by			
Balkrishan Goenka, Trustee of Welspun Group Master Trust	117,063,807	44.87%	

Details of shareholding of promoters

Name of the promoter	Year end	led March 3	1, 2022	Year ended March 31, 2021		
	Number of shares	% of total number of shares	Percentage of change during the year	Number of shares	% of total number of shares	Percentage of change during the year
Rajesh R. Mandawewala	200	0.00%	-	200	0.00%	-
Balkrishan Gopiram Goenka	140	0.00%	-	140	0.00%	
Dipali B. Goenka	2	0.00%	-	2	0.00%	-
Aryabhat Vyapar Private Limited	6,915,000	2.65%	-	6,915,000	2.65%	-
Welspun Investments and Commercials Limited	6,523,000	2.50%	-	6,523,000	2.50%	-
Balkrishan Goenka, trustee of Welspun Group Master Trust	117,063,807	44.86%	-0.01%	117,063,807	44.87%	2.53%
B. K. Goenka Family Trust (Balkrishan Goenka)	5	0.00%	-	5	0.00%	-
Total	130,502,154	50.01%		130,502,154	50.02%	

		As at	As at
		March 31, 2022	March 31, 2021
(b) Rese	rves and surplus		
(i)	Securities premium	7,192.96	7,183.71
(ii)	Debenture redemption reserve	90.00	135.00
(iii)	General reserve	1,047.24	994.44
(iv)	Equity settled share based payments	100.80	106.08
(v)	Capital redemption reserve	21.78	21.78
(vi)	Capital reserve	1,350.81	1,350.81
(vii)	Retained earnings	19,559.98	15,988.18
tal reser	ves and surplus	29,363.57	25,780.00



Notes annexed to and forming part of the standalone balance sheet as at March 31, 2022 and the standalone statement of profit and loss for the year ended March 31, 2022

		As at March 31, 2022	As at March 31, 2021
(i)	Securities premium		
	Opening balance	7,183.71	7,183.71
	Share issued on exercise on employee stock options (refer note 49)	9.25	-
	Closing balance	7,192.96	7,183.71
(ii)	Debenture redemption reserve		
	Opening balance	135.00	505.84
	Transfer to general reserve	(45.00)	(370.84)
	Closing balance	90.00	135.00
(iii)	General reserve		
	Opening balance	994.44	621.73
	Transfer from debenture redemption reserve	45.00	370.84
	Transfer from equity settled share based payments	7.80	1.87
	Closing balance	1,047.24	994.44
(iv)	Equity settled share based payments (refer note 49)		
	Opening balance	106.08	90.65
	Employee share-based expense	5.60	17.30
	Employee share-based options lapsed	(7.80)	(1.87)
	Transferred to securities premium/ share capital on exercise of stock options	(3.08)	-
	Closing balance	100.80	106.08
(v)	Capital redemption reserve		
	Opening balance	21.78	21.78
	Closing balance	21.78	21.78
	Opening balance	1,350.81	1.79
	Capital Reserve on merger of Welspun Steel Limited (refer note 51)	-	1,349.02
	Closing balance	1,350.81	1,350.81
(vii)	Retained earnings		
	Opening balance	15,988.18	5,920.85
	Profit for the year	4,857.23	10,180.42
	Item of other comprehensive income recognised directly in retained earnings		
	Remeasurements of post employment benefit obligations, net of tax	19.32	17.35
	Dividend on equity shares	(1,304.75)	(130.44)
	Closing balance	19,559.98	15,988.18

Notes annexed to and forming part of the standalone balance sheet as at March 31, 2022 and the standalone statement of profit and loss for the year ended March 31, 2022

(All amounts in Rupees (Rs.) million, unless otherwise stated)

	As at	As at
	March 31, 2022	March 31, 2021
16(c) Other reserves		
Cash flow hedging reserve	(124.26)	(25.10)
Total other reserves	(124.26)	(25.10)
Cash flow hedging reserve		
Opening balance	(25.10)	(77.88)
Amount recognised in cash flow hedging reserve	(305.48)	56.58
during the year (net)		
Gain/ (loss) transferred to statement of profit and loss	162.80	(18.37)
Hedging loss transferred to inventory	10.17	31.21
Income tax on amount recognised in cash flow hedging reserve	33.35	(16.64)
Closing balance	(124.26)	(25.10)

	As at March 31, 2022	As at March 31, 2021
16(d) Share application money pending allotment		
Share application money pending allotment (refer note 49)	6.50	6.50
Share alloted during the year	(6.50)	-
Total share application money pending allotment	-	6.50

Nature and purpose of other equity

(i) Securities premium

Securities premium is used to record the premium on issue of shares. The reserve is utilised in accordance with the provisions of the Companies Act, 2013.

(ii) Debenture redemption reserve

The amounts credited to the debenture redemption reserve may not be utilised except to redeem debentures.

(iii) General reserve

General Reserve represents appropriation of profit by the Company. General reserve is created by a transfer from one component of equity to another and is not an item of other comprehensive income.

(iv) Equity settled share based payments (refer note 49)

Share options outstanding account is used to recognise the grant date fair value of options issued to employees under "WELSOP" Employee stock option plan.

(v) Capital redemption reserve

Capital Redemption Reserve is created equal to the nominal value of the shares purchased pursuant to Buy Back of its own fully paid up equity shares.

(vi) Capital reserve

Capital reserve on merger of Welspun Pipes Limited and Welspun Steel Limited (refer note 51).

(vii) Cash flow hedging reserve

The cash flow hedging reserve represents the cumulative effective portion of gains or losses arising on changes in fair value of designated portion of hedging instruments entered into for cash flow hedges. The Cumulative gain or loss arising on changes in fair value of the designated portion of the hedging instruments that are recognised and accumulated under the heading of cash flows reserve will be reclassified to statement of profit and loss only when the hedged transaction affects the profit or loss or included as a basis adjustment to the non-financial hedged item.

(viii) Retained Earnings

Retained earnings comprises of prior years as well as current year's undistributed earnings after taxes.



Notes annexed to and forming part of the standalone balance sheet as at March 31, 2022 and the standalone statement of profit and loss for the year ended March 31, 2022

(All amounts in Rupees (Rs.) million, unless otherwise stated)

17. BORROWINGS

17(a) Non-current borrowings

	As at March 31, 2022	As at March 31, 2021
Secured		, , ,
Measured at Amortised cost		
Redeemable non-convertible debentures (refer note (i) below)	3,987.86	4,343.47
Unsecured		
Measured at Amortised cost		
Redeemable non-convertible debentures	400.00	-
6% Cumulative redeemable preference share (refer note 51)	3,515.12	-
Total non-current borrowings	7,902.98	4,343.47

No. of debentures	Face value (₹)	Redemption date(last instalment)	Rate of interest per annum	As at March 31, 2022	As at March 31, 2021
Secured					
360 (March 31, 2021: 630)@	1,000,000	November 2022	11.00%	360*	630*
1,000 (March 31, 2021: 1,000)	1,000,000	February 2024	6.50%	1000#	1000#
1,000 (March 31, 2021: 1,000)	1,000,000	February 2024	6.50%	1000#	1000#
2,000 (March 31, 2021: 2,000)	1,000,000	February 2026	7.25%	2000#	2000#
Total**				4,360	4,630
Unsecured					
200 (March 31, 2021: Nil)	1,000,000	July 2036	7.90%	200	-
200 (March 31, 2021: Nil)	1,000,000	July 2036	7.90%	200	-
Total**				400	-

^{*} it includes Amount of ₹ 360 (March 31, 2021: ₹ 270) which is transferred to current maturities of long term borrowings.

17(b) Current borrowings

	As at March 31, 2022	As at March 31, 2021
Secured		-
Measured at Amortised cost		
Loans repayable on demand		
Working capital loan from banks (refer notes (i) below)	1.49	198.14
Current maturities of long-term borrowings	360.00	270.00
Unsecured		
Measured at Amortised cost		
Commercial papers (refer note (ii(a)) below)	1,700.00	500.00
Working capital loan from banks (refer note (ii(b)) below)	3,150.00	-
Total current borrowings	5,211.49	968.14

^{**} the above is excluding effective interest rate resulting in decrease in borrowing by ₹ 12.14 (March 31, 2021: ₹ 16.53).

[#] Security charge for these debentures have been created during the year ended March 31, 2022.

[@] with respect to this debenture the charge over the assets of discontinuing business was released vide the debenture trustee's no objection dated March 26, 2021.

Notes annexed to and forming part of the standalone balance sheet as at March 31, 2022 and the standalone statement of profit and loss for the year ended March 31, 2022

(All amounts in Rupees (Rs.) million, unless otherwise stated)

(i) Nature of security for current borrowings

Secured by first charge ranking pari passu on hypothecation of raw materials, finished goods, work-in-progress, goods-in-transit, stores and spares and trade receivables of the Company and second charge on all movable and immovable property, plant and equipment of the Company both present and future.

(ii) Terms of repayment and interest

- (a) Commercial papers carry an interest of 4.45%-4.75% (March 31, 2021: 4.25%) and are repayable on April 18, 2022 ₹ 200, May 31, 2022 ₹ 1,000 and June 10, 2022 ₹ 500 (March 31, 2021: June 22, 2021 ₹ 500).
- (b) Working capital loan carry an interest of 4.50%-4.65% (March 31, 2021: Nil) from banks includes cash credit which are repayable on demand.

(iii) Net debt reconciliation

	As at March 31, 2022	As at March 31, 2021
Net debt reconciliation		
Cash and cash equivalents	3,564.96	912.14
Current investments	13,973.11	11,400.92
Non-current borrowings*	(8,329.89)	(4,659.72)
Lease liabilities (current and non-current)	(181.33)	(274.91)
Current borrowings	(4,851.49)	(698.14)
	4,175.36	6,680.29

	Financia	al assets	Fina	ncial liabilit	ies	Tota
	Cash and cash	Current investments	Non-current borrowings*	Lease liabilities	Current borrowings	[F] = [A]+[B]-
	equivalents [A]	[B]	[C]	[D]	[E]	[C]-[D]-[E]
Net debts as at March 31, 2020	1,081.15	4,097.73	(5,376.43)	(346.58)	(2,501.90)	(3,046.03)
Addition pursuant to business combination (refer note 51)	1.83	-	-	(1.51)	(74.84)	(74.52)
Interest accrued as at March 31, 2020	-	-	(81.03)	-	-	(81.03)
Cash flow (net)	(170.84)	7,386.68	770.00	96.79	1,888.06	9,970.69
Acquisition - leases	-	-	-	(4.25)	-	(4.25)
Interest expenses	-	-	(246.54)	(27.23)	(67.40)	(341.17)
Interest paid	-	-	253.08		62.67	315.75
Prepaid interest	-	-	-	-	(4.73)	(4.73)
Other non cash adjustments						
Fair value adjustment	-	(0.26)	-	-	-	(0.26)
Unapplied advance with asset management company for purchase of mutual funds units	-	(83.23)	-	-	-	(83.23)
Others	-	-	21.20	7.87	-	29.07
Net debts as at March 31, 2021	912.14	11,400.92	(4,613.47)	(274.91)	(698.14)	6,726.54
Interest accrued as at March 31, 2021	-	-	(46.25)	-	-	(46.25)



Notes annexed to and forming part of the standalone balance sheet as at March 31, 2022 and the standalone statement of profit and loss for the year ended March 31, 2022

(All amounts in Rupees (Rs.) million, unless otherwise stated)

	Financia	al assets	Fina	ancial liabiliti	es	Total
	Cash and cash equivalents	Current investments [B]	Non-current borrowings* [C]	Lease liabilities [D]	Current borrowings [E]	[F] = [A]+[B]- [C]-[D]-[E]
Cash flow (net)	2,652.82	2,457.69	(130.00)	103.42	(4,153.35)	930.58
Interest expenses	-	-	(359.48)	(20.24)	(189.30)	(569.02)
Interest paid	-	-	338.82		193.02	531.84
Prepaid interest	-	-	-	-	(3.72)	(3.72)
Other non cash adjustments						
Fair value adjustment	-	14.50	-	-	-	14.50
Preference share issued on account of merger (refer note 51)	-		(3,515.12)	-	-	(3,515.12)
Unapplied advance with asset management company for purchase of mutual funds units	-	100.00	-	-	-	100.00
Others	-	-	(4.39)	10.40	-	6.01
Net debts as at March 31, 2022	3,564.96	13,973.11	(8,262.98)	(181.33)	(4,851.49)	4,242.27
Interest accrued as at March 31, 2022	-	-	(66.91)	-	-	(66.91)

^{*} Includes interest accrued and current maturities of long-term borrowings

18 OTHER FINANCIAL LIABILITIES

	As at	As at
	March 31, 2022	March 31, 2021
18(a) Non-current		
Liability to be settled on account of merger (refer note 51)	112.17	3,627.29
Deposits received		
Related parties (refer note 42)	0.66	0.68
Others	1.47	1.71
Total other non-current financial liabilities	114.30	3,629.68

	As at	As at
	March 31, 2022	March 31, 2021
18(b) Current		
Interest accrued but not due on borrowings	66.91	46.25
Interest accrued but not due on acceptances and others	13.62	0.24
Unclaimed dividend (refer note 14)	8.51	6.41
Trade deposits	20.41	16.06
Deposits received	0.66	-
Capital creditors	39.27	84.58
Derivatives not designated as hedges		
Forward contracts	-	7.33
Derivatives designated as hedges		
Forward contracts	194.66	37.01
Other payables (majorly comprises of advance towards disposal of	1.37	250.00
group held for sale)		
Total other current financial liabilities	345.41	447.88
Total other financial liabilities	459.71	4,077.56

Notes annexed to and forming part of the standalone balance sheet as at March 31, 2022 and the standalone statement of profit and loss for the year ended March 31, 2022

(All amounts in Rupees (Rs.) million, unless otherwise stated)

19. PROVISIONS

	As at March 31, 2022	As at March 31, 2021
19(a) Non-current	March 31, 2022	March 31, 2021
Employee benefit obligations		
Gratuity (refer note 36)	32.39	219.46
Other provisions		
Provision for litigation / disputes (refer note 37 and 38)	497.37	498.87
Total non-current provisions	529.76	718.33
19(b) Current		
Employee benefit obligations		
Gratuity (refer note 36)	46.36	48.83
Leave obligations (refer note 36)	70.06	88.58
Other provisions		
Provision for claims (refer note 38)	182.58	172.08
Total current provisions	299.00	309.49
Total provisions	828.76	1,027.82

20. DEFERRED TAX LIABILITIES (NET) (REFER NOTE 39)

	As at March 31, 2022	As at March 31, 2021
The balance comprises temporary differences attributable to:		
Deferred tax liabilities		
Property, plant and equipment	717.33	782.78
Fair valuation of investments (net)	55.69	83.31
Others	-	2.16
	773.02	868.25
Set-off of deferred tax assets pursuant to set-off provisions		
Deferred tax assets		
Employee benefit obligations	37.45	89.82
Allowance for doubtful debts and advances (net)	358.42	340.28
Unabsorbed depreciation	-	14.04
Government grants	228.61	280.14
Cash flow hedging reserve	41.79	8.44
Lease liability (net of right-of-use-asset)	11.54	5.59
Others	4.68	9.32
	682.49	747.63
Total deferred tax liabilities (net)	90.53	120.62



Notes annexed to and forming part of the standalone balance sheet as at March 31, 2022 and the standalone statement of profit and loss for the year ended March 31, 2022

(All amounts in Rupees (Rs.) million, unless otherwise stated)

21. GOVERNMENT GRANTS

	As at	As at
	March 31, 2022	March 31, 2021
VAT Income (refer note below)		
Opening balance	1,113.08	1,317.84
Less: Recognised in the statement of profit and loss (refer note 26)	204.76	204.76
Closing balance	908.32	1,113.08
Total government grants	908.32	1,113.08
Non Current	703.56	908.32
Current	204.76	204.76
Total government grants	908.32	1,113.08

Note: The Company was entitled to VAT Incentive, on its investment in the eligible property plant and equipment, on fulfillment of the conditions stated in the scheme.

22. OTHER CURRENT LIABILITIES

	As at March 31, 2022	As at March 31, 2021
Trade advances		
Related parties (refer note 42)	1,718.55	255.96
Others	1,863.03	2,330.54
Statutory dues payable	93.79	364.08
Employee dues payable	139.11	119.19
Total other current liabilities	3,814.48	3,069.77

23. TRADE PAYABLES

	As at	As at
	March 31, 2022	March 31, 2021
Current		
Trade payables dues of micro and small enterprises (refer note 43)	15.17	75.95
Trade payables for acceptances	6,091.55	638.57
Trade payable to related parties (refer note 42)	465.75	379.50
Trade payables others	3,094.96	3,765.57
	9,652.26	4,783.64
Total trade payables	9,667.43	4,859.59

Ageing for trade payable as at March 31, 2022 is as follows:

Particulars		Unbilled	Not Due	Outstanding	for following date of pa		from due	Total
		_	Less than 6 months	1-2 years	2-3 years	More than 3 years		
	disputed Trade vables							
(i)	Micro enterprise and small enterprises	-	15.05	0.12	-	-	-	15.17
(ii)	Others	932.19	2,989.77	5,429.53	300.78	-	-	9,652.26
Tot	al	932.19	3,004.82	5,429.65	300.78	-	-	9,667.43

Notes annexed to and forming part of the standalone balance sheet as at March 31, 2022 and the standalone statement of profit and loss for the year ended March 31, 2022

(All amounts in Rupees (Rs.) million, unless otherwise stated)

Ageing for trade receivables as at March 31, 2021 is as follows:

Par	articulars	Unbilled	ed Not Due	Outstanding	Outstanding for following periods from due date of payment			Total
		-	Less than 6 months	1-2 years	2-3 years	More than 3 years		
	disputed Trade rables							
(i)	Micro enterprise and small enterprises	-	67.82	7.89	0.24	-	-	75.95
(ii)	Others	1,004.31	1,955.43	1,819.70	4.20	-	-	4,783.64
Tot	al	1,004.31	2,023.25	1,827.59	4.44	-	-	4,859.59

24. CURRENT TAX LIABILITIES (NET)

	As at March 31, 2022	As at March 31, 2021
Opening balance	4,792.42	2,383.84
Add: Current tax (refer note 35)	1,094.60	3,889.59
Add : Interest on Income tax	10.00	5.00
Less: Taxes paid net of refunds (including tax deducted at source)	1,173.77	1,486.01
Closing balance	4,723.25	4,792.42

25. REVENUE FROM OPERATIONS

		Year ended March 31, 2022	Year ended March 31, 2021
(a)	Sale of products and services		
	Finished goods	50,398.36	50,735.73
	Traded goods	1,513.29	259.67
	Total sale of products and services	51,911.65	50,995.40
		Vear ended	Vear ended

		Year ended March 31, 2022	Year ended March 31, 2021
(b) Other	r operating income		
Gove	rnment grants		
VAT i	ncome	204.76	204.76
Expo	rt benefits	186.81	585.69
Scrap	sale	540.12	954.38
Liabil	lities/ Provision no longer required written back	-	109.57
Other	rs	35.39	4.34
Total	other operating income	967.08	1,858.74
Produ	uct		
Total	revenue from operations	52,878.73	52,854.14

The Company is primarily engaged in the business of manufacture and distribution of steel products and revenue from such products is derived from transfer at a point in time which is shown under sale of products as above.



Notes annexed to and forming part of the standalone balance sheet as at March 31, 2022 and the standalone statement of profit and loss for the year ended March 31, 2022

(All amounts in Rupees (Rs.) million, unless otherwise stated)

	Year ended March 31, 2022	Year ended March 31, 2021
Reconciliation of revenue recognised with contract price:		
Contract price	52,715.23	52,803.97
Adjustments for:		
Liquidated damages	(163.50)	(50.17)
	52.878.73	52.854.14

26. OTHER INCOME

	Year ended March 31, 2022	Year ended March 31, 2021
Interest income (refer note 40)		
Loans to related party (refer note 42)	117.01	30.25
Current investments	1,035.10	282.29
Fixed deposits	13.11	15.67
Income tax refund	10.70	128.47
Others (mainly comprises of interest earned on sale/discarding of tangible assets and from customer)	319.11	102.78
Dividend income on		
Non-current investments (refer note 42)	3,077.57	6,184.78
Net gain on sale/redemption of		
Non-current investments	-	1.60
Current investments	56.34	488.19
Other non-operating income		
Rental income (refer note 47)	38.53	42.31
Net exchange differences	5.80	274.81
Commission income (refer note 42)	94.68	192.01
Profit on sale / discarding of tangible assets (Net)	-	575.35
Fair valuation gain on investment (net)	-	328.37
Miscellaneous income (majorly comprises insurance claims received, etc)	58.24	2.15
Total other income	4,826.19	8,649.03

27. COST OF MATERIALS CONSUMED

	Year ended March 31, 2022	
Raw materials at the beginning of the year	1,471.59	4,011.59
Add: Purchases (net)	41,880.71	26,194.38
	43,352.30	30,205.97
Less : Raw materials at the end of the year	4,031.67	1,471.59
Total cost of materials consumed	39,320.63	28,734.38

Notes annexed to and forming part of the standalone balance sheet as at March 31, 2022 and the standalone statement of profit and loss for the year ended March 31, 2022

(All amounts in Rupees (Rs.) million, unless otherwise stated)

28. PURCHASES OF STOCK-IN-TRADE

	Year ended March 31, 2022	Year ended March 31, 2021
Purchases of stock-in-trade	1,466.68	249.36
Total purchases of stock-in-trade	1,466.68	249.36

29. CHANGES IN INVENTORIES OF WORK-IN PROGRESS AND FINISHED GOODS

	Year ended March 31, 2022	Year ended March 31, 2021
Opening balance		
Work-in-progress	85.25	232.83
Finished goods	3,496.04	9,778.12
Total opening balance	3,581.29	10,010.95
Closing balance		
Work-in-progress	251.61	85.25
Finished goods	3,125.67	3,496.04
Total closing balance	3,377.28	3,581.29
Total changes in inventories of work-in progress and finished goods	204.01	6,429.66

30. EMPLOYEE BENEFIT EXPENSE

	Year ended March 31, 2022	Year ended March 31, 2021
Salaries, wages and bonus	1,872.85	1,725.39
Contribution to provident and other funds (refer note below)	95.32	112.35
Gratuity expense (refer note 36)	41.07	47.19
Staff welfare expenses	75.40	65.46
Employee share-based expense (refer note 16 and 49)	5.60	17.30
Total employee benefit expense	2,090.24	1,967.69

Note:

Defined contribution plans

- i. Employers' Contribution to Provident Fund and Employee's Pension Scheme, 1995
- ii. Employees' State Insurance Act, 1948
- iii. Superannuation fund

	Year ended March 31, 2022	Year ended March 31, 2021
During the year, the Company has recognised the following amounts in the statement of profit and loss:		
Employer's Contribution to Provident Fund	78.97	95.73
Employer's Contribution to Employees State Insurance	0.85	0.72
Employer's Contribution to Employees Pension Scheme	11.10	11.03
Employer's Contribution to Superannuation fund	4.40	4.87
Total expenses recognised in the statement of profit and loss	95.32	112.35



Notes annexed to and forming part of the standalone balance sheet as at March 31, 2022 and the standalone statement of profit and loss for the year ended March 31, 2022

(All amounts in Rupees (Rs.) million, unless otherwise stated)

31. DEPRECIATION AND AMORTISATION EXPENSE

	Year ended March 31, 2022	Year ended March 31, 2021
Depreciation of property, plant and equipment and investment property (refer note 3(a) and 4)	1,007.67	949.20
Depreciation of right-of-use assets (refer note 3(b))	111.37	113.51
Amortisation of intangible assets (refer note 5)	33.71	34.08
Total depreciation and amortisation expense	1,152.75	1,096.79

32. OTHER EXPENSES

	Year ended March 31, 2022	Year ended March 31, 2021
Consumption of stores and spares	967.44	955.76
Labour charges	161.19	193.39
Coating and other job charges	158.94	169.60
Power, fuel and water charges	1,225.05	1,660.23
Freight, material handling and transportation	2,752.12	4,728.16
Rental charges (refer note 3(b))	11.81	53.91
Rates and taxes	54.10	20.64
Repairs and maintenance		
Plant and machinery	68.70	51.51
Buildings	55.28	64.30
Others	193.23	221.68
Travel and conveyance expenses	90.73	64.65
Communication expenses	6.49	4.99
Legal and professional fees	436.07	191.67
Insurance	117.27	102.68
Directors' sitting fees (refer note 42)	9.43	7.78
Printing and stationery	2.73	3.04
Security charges	32.20	32.22
Membership and fees	14.74	19.08
Vehicle expenses	4.73	5.51
Net exchange differences	-	5.68
Payment to auditors (refer note (i) below)	23.11	19.10
Sales promotion expenses	41.28	29.31
Commission on sales to agents	42.08	94.35
Allowance for doubtful debts (net)	(100.26)	309.26
Bad debts expense	-	91.88
Less: Allowance for doubtful debts	-	(91.88)
Loss on disposal groups classified as held for sale (refer note 50)	-	32.44
Loss on disposal of property, plant and equipment (net)	68.12	-
Expenditure towards corporate social responsibility (refer notes (ii) below and 42)	63.09	40.99
Fair valuation loss on investments (net)	70.13	-
Fair value losses on derivatives not designated as hedges (net)	0.05	27.46
Donation (refer note (iii) below)	-	75.51
Miscellaneous expenses (majorly comprises of bank guarantee charges, office expenses, etc.)	183.39	156.95
Total other expenses	6,753.24	9,341.85

Notes annexed to and forming part of the standalone balance sheet as at March 31, 2022 and the standalone statement of profit and loss for the year ended March 31, 2022

(All amounts in Rupees (Rs.) million, unless otherwise stated)

		Year ended March 31, 2022	Year ended March 31, 2021
Not	te:		
i)	Details of payments to auditors		
	Payment to auditors		
	As auditor:		
	Audit fee	19.55	15.24
	Tax audit fee	1.00	1.00
	In other capacities		
	Certification fees	2.44	2.76
	Re-imbursement of expenses	0.12	0.10
	Total payment to auditors	23.11	19.10

		Year ended March 31, 2022	Year ended March 31, 2021
ii)	Corporate social responsibility expenditure		
	Contribution to Welspun Foundation for Health & Knowledge	63.09	40.44
	Contribution to others	-	0.55
	Total corporate social responsibility expenditure	63.09	40.99
	Amou1nt required to be spent as per Section 135 of the Companies Act, 2013	63.09	40.99
	Amount spent during the year on:		
	On purposes other than construction/ acquisition of an asset	63.09	40.99
iii)	It includes donation in electoral bonds to the political party ₹ Nil (March 31, 2021: ₹ 70).		
	Amount required to be spent by the Company during the year	63.05	40.43
	Amount of expenditure incurred	63.09	40.39
	Amount of shortfall for the year	-	0.04
	Amount of cumulative shortfall at the end of the year	-	-

Company has incurred $\ref{thmodel}$ 63.09 during the year towards donation to Welspun Foundation for Health and Knowledge.

The excess amount of INR 0.04 pertains to previous year which is charged to statement of Profit and loss.

The shortfall of previous year amount of ₹ 0.04 is paid on November 26, 2021.

Details of ongoing CSR projects under Section 135(6) of the Act

Balance as a	t 1 April 2021	Amount spent during the year		Balance as at 31 March 2022	
With the Co.	In separate CSR unspent account	From the company's bank account	From separate CSR unspent account	With the Company	In separate CSR unspent account
0.04	-	0.04	-	-	-



Notes annexed to and forming part of the standalone balance sheet as at March 31, 2022 and the standalone statement of profit and loss for the year ended March 31, 2022

(All amounts in Rupees (Rs.) million, unless otherwise stated)

33. FINANCE COSTS

	Year ended March 31, 2022	Year ended March 31, 2021
Interest on financial liabilities not at fair value through profit		
and loss		
Redeemable non-convertible debentures	359.48	246.54
Current borrowings	189.30	67.40
Interest on acceptances and charges on letter of credit	144.70	143.51
Interest on income tax	10.00	5.00
Interest and finance charges on lease liability (refer note 3 (b))	20.24	27.23
Other finance cost (majorily consists of interest to vendors etc)	45.06	89.72
Total finance cost	768.78	579.40

34. INCOME TAX EXPENSE

	Year ended	Year ended
	March 31, 2022	March 31, 2021
Current tax		
Current tax for the year	1,094.60	3,867.70
Adjustments for current tax of prior years	-	21.89
Total Current tax	1,094.60	3,889.59
Continuing operations	1,094.60	3,889.59

35. DEFERRED TAX (REFER NOTE 39)

	Year ended	Year ended
	March 31, 2022	March 31, 2021
Decrease in deferred tax assets (including tax credit)	91.99	80.22
Decrease in deferred tax liabilities	(95.23)	(1,150.45)
Total deferred tax expense/ (benefit)	(3.24)	(1,070.23)
Continuing operations	(3.24)	(1,036.97)
Discontinued operations	-	(33.26)
Total income tax expense	1,091.36	2,819.36
(i) Reconciliation of tax expense and the accounting profit multiplied by India's tax rate		
Profit before tax from continuing operations	5,948.59	13,104.04
Loss before tax from discontinued operations	-	(104.26)
Profit for the year	5,948.59	12,999.78
Tax rate	25.168%	34.944%
Tax at normal rate	1,497.14	4,542.64
Tax effect of amounts which are not deductible/ (taxable) in calculating taxable income Dividend income		_
(Income) / expense on which no deferred tax was required to be recognised	18.39	(39.54)
Items on which deferred tax was not recognised in the earlier years	-	(441.61)
Items subject to differential tax rate	(424.17)	(1,264.02)
Adjustments for current tax of prior years	-	21.89
Total Income tax expense	1,091.36	2,819.36

⁽ii) There are certain income-tax related legal proceedings which are pending against the Company. Potential liabilities, if any have been adequately provided for, and the Company does not currently estimate any probable material incremental tax liabilities in respect of these matters.

Notes annexed to and forming part of the standalone balance sheet as at March 31, 2022 and the standalone statement of profit and loss for the year ended March 31, 2022

(All amounts in Rupees (Rs.) million, unless otherwise stated)

36. EMPLOYEE BENEFIT OBLIGATIONS

(i) Leave obligations

The leave obligations cover the Company's liability for earned leave.

(ii) Post-employment obligations - gratuity

The Company has a defined benefit gratuity plan in India, governed by the Payment of Gratuity Act, 1972. The plan entitles an employee, who has rendered at least five years of continuous service, to gratuity at the rate of fifteen day wages for every completed year of service or part thereof in excess of six months, based on the rate of wages last drawn by the employee concerned. The gratuity plan is a funded plan and the Company makes contributions to recognised funds in India.

This defined benefit plans expose the Company to actuarial risks, such as interest rate risk and market (investment) risk.

(iii) Balance sheet amounts - gratuity

The amounts recognised in the balance sheet and the movements in the net defined benefit obligations over the year are as follows:

	Present value of obligations	Fair value of plan assets	Net amount
April 01, 2020	323.40	(76.75)	246.65
Addition pursuant to business combination (refer note 51)	16.49	(16.70)	(0.21)
Current service cost	29.34	-	29.34
Interest expense/ (income)	23.36	(5.27)	18.09
Total amount recognised in profit or loss*	52.70	(5.27)	47.43
Remeasurements	-		
Return on plan assets excluding amount included in interest expense	-	(1.38)	(1.38)
Experience gains	(22.90)		(22.90)
Loss from change in financial assumptions	2.25	(1.15)	1.10
Total amount recognised in other comprehensive income	(20.65)	(2.53)	(23.18)
Employer's contribution	-	-	-
Benefit payment	(50.26)	47.86	(2.40)
Adjustment due to transfer out	(13.30)	13.30	-
March 31, 2021	308.38	(40.09)	268.29

	Present value of obligations	Fair value of plan assets	Net amount
April 01, 2021	308.38	(40.09)	268.29
Current service cost	23.73	-	23.73
Interest expense/ (income)	20.81	(3.47)	17.34
Total amount recognised in profit or loss	44.54	(3.47)	41.07
Remeasurements			
Return on plan assets excluding amount included in interest income	-	1.93	1.93



Notes annexed to and forming part of the standalone balance sheet as at March 31, 2022 and the standalone statement of profit and loss for the year ended March 31, 2022

(All amounts in Rupees (Rs.) million, unless otherwise stated)

	Present value of obligations	Fair value of plan assets	Net amount
Experience gains	(18.73)	-	(18.73)
Loss from change in financial assumptions	(9.02)	-	(9.02)
Total amount recognised in other comprehensive income	(27.75)	1.93	(25.82)
Contribution Employers	-	(188.60)	(188.60)
Benefit payment	(60.35)	60.35	-
Adjustment due to transfer out	(16.19)	-	(16.19)
March 31, 2022	248.63	(169.88)	78.75

The net liabilities disclosed above relating to funded plans are as follows:

	As at	As at
	March 31, 2022	March 31, 2021
Present value of funded obligations	248.63	308.38
Fair value of plan assets	(169.88)	(40.09)
Deficit of funded plan	78.75	268.29
Non-current (refer note 19(a))	32.39	219.46
Current (refer note 19(b))	46.36	48.83

(iv) Significant actuarial assumptions are as follows:

	As at	As at
	March 31, 2022	March 31, 2021
Discount rate	6.80%	6.80%
Salary growth rate	6.00%	6.00%

(v) Sensitivity analysis

The sensitivity of the defined benefit obligation to changes in the weighted principal assumptions is:

Assumptions			Impad	t on defined	benefit oblig	gation		
	Change in a	ssumption		Increase in	assumption		Decrease in a	assumption
	(%	5)		(₹)		(₹)
	As at	As at		As at	As at		As at	As at
	March 31,	March 31,		March 31,	March 31,		March 31,	March 31,
	2022	2021		2022	2021		2022	2021
Discount rate	1.00%	1.00%	Decrease by	21.64	24.32	Increase by	18.92	27.82
Salary growth rate	1.00%	1.00%	Increase by	21.69	27.78	Decrease by	19.30	24.69

(vi) Risk exposure

Through its defined benefit plans, the Company is exposed to a number of risks, the most significant of which is asset volatility. The plan liabilities are calculated using a discount rate set with reference to bond yields; if plan assets underperform this yield, this will create a deficit. The plan assets are invested by the Company in Kotak Group Gratuity Fund and India First Employee Benefits Plan. The plan assets have been providing consistent and competitive returns over the years. The Company intends to maintain these investments in the continuing years.

(vii) Defined benefit liability and employer contributions

Expected contribution to post-employment benefit plans for next year ended March 31, 2023 is ₹ 46.36 (March 31, 2022: ₹ 48.83).

Notes annexed to and forming part of the standalone balance sheet as at March 31, 2022 and the standalone statement of profit and loss for the year ended March 31, 2022

(All amounts in Rupees (Rs.) million, unless otherwise stated)

The weighted average duration of the defined benefit obligation is 10 years (March 31, 2021 - 10 years). The expected maturity analysis of undiscounted gratuity benefits is as follows:

	Less than a year	Between 1-2 years	Between 2-5 years	Over 5 years	Total
March 31, 2022					
Defined benefit obligations- Gratuity	11.96	12.17	63.09	132.46	219.68
March 31, 2021					
Defined benefit obligations- Gratuity	18.07	19.91	171.81	154.10	363.89

^{*}Gratuity expenses includes ₹ Nil (March 31, 2021: ₹ 0.24) for discontinued operation, refer note 50.

37. MOVEMENTS IN PROVISION FOR LITIGATION/ DISPUTES/CLAIMS (NON-CURRENT AND CURRENT) (REFER NOTE 19)

Movements in each class of provisions during the financial year ended March 31, 2022 are set out below:

			As a	it March 31	, 2022		
	GST	Excise Duty	Service Tax	Value Added Tax	Provident Fund (Refer note 38)	Other Litigation and Claims	Total
Opening balance as at April 01, 2021	-	120.00	97.94	61.07	216.76	175.18	670.95
Provided during the year	-	-	-	-	_	10.50	10.50
Provision reversed during the year	-	-	-	-	-	1.50	1.50
Closing balance as at March 31, 2022	-	120.00	97.94	61.07	216.76	184.18	679.95

Movements in each class of provisions during the financial year ended March 31, 2021 are set out below:

			As	at March 3	1, 2021		
	GST	Excise Duty	Service Tax	Value Added Tax	Provident Fund (Refer note 38)	Other Litigation and Claims	Total
Opening balance as at April 01, 2020	0.47	120.00	97.94	61.07	228.90	167.60	675.98
Addition pursuant to business combination (refer note 51)	-	-	-	-	1.84	-	1.84
Provided during the year	-	-	-	-	-	8.54	8.54
Provision reversed during the year	(0.47)	-	-	-	(13.98)	(0.96)	(15.41)
Closing balance as at March 31, 2021	-	120.00	97.94	61.07	216.76	175.18	670.95

Note: There are uncertainties regarding the timing and amount of the provisions. Changes in underlying facts and circumstances for each provision could result in differences in the amounts provided for and the actual cash outflow. Therefore, long term provisions are presented on non-discounted basis.

38. Pursuant to the Supreme Court Judgment in the case of "Vivekananda Vidyamandir And Others Vs The Regional Provident Fund Commissioner (II) West Bengal" in relation to non-exclusion of certain allowances from the definition of "basic wages" of the relevant employees for the purposes of determining contribution to provident fund under the Employees' Provident Funds & Miscellaneous Provisions Act, 1952, and subsequent dismissal of the review petition filed against the Judgement, the Company has assesses the impact and on conservative basis made provision (presented under Non-current) of ₹ 216.76 (March 31, 2021: ₹ 216.76). The Company has also determined and discharged the provident fund liability from September 1, 2019 considering the impact of the judgement. The Company has changed its salary structure in the month of June 2020 w.e.f. April 01, 2020 to comply with above judgement.



Notes annexed to and forming part of the standalone balance sheet as at March 31, 2022 and the standalone statement of profit and loss for the year ended March 31, 2022

Z	DE	FERR	39. MOVEMENT IN DEFERRED TAX LIA	LIAE	ILITIE	SAND	DEFERE	RED TAX	BILITIES AND DEFERRED TAX ASSETS (REFER NOTE 20):	(REFER	NOTE 20	ä				1 2
Deferred t	'	Deferred ta	ro v	x liabili	ities					Defe	Deferred tax assets					Net
Property, Fair Effective Oth plant and valuation of rate of equipment investments interest on borrowings	Effective rate of interest on borrowings		흄	Others	Total deferred tax o liabilities	Employee / benefit obligations	Allowance for doubtful debts and advances (net)	Allowance Unabsorbed for business doubtful losses debts and advances (net)	Unabsorbed depreciation	Government grants	Fair valuation of investments	Lease liability (net of right-of- use-asset)	Cash flow hedging reserve	Others	Total deferred tax assets	tax tax liabilities
1,648.18 - 6.52 3			K)	3.50	1,658.20	79.53	284.24	•	•	351.71	19.92	2.73	25.08	1.53	764.74	893.46
349.85 10.59 - 0.06			0.0	9	360.50	1.68	1	52.84	30.41	ı	1	0.65	1	1	85.58	274.92
(1,215.25) 72.72 (6.52) (1.40)	(6.52)	(6.52) (1.40)	(1.40)		(1,150.45)	14.44	56.04	(52.84)	(16.37)	(71.57)	(19.92)	2.21	1	7.79	(80.22)	(1,070.23)
			I		1	(5.83)	1	1		1	ı	1	(16.64)		(22.47)	22.47
782.78 83.31 - 2.16			2.16		868.25	89.82	340.28	•	14.04	280.14	•	5.59	8.44	9.32	747.63	120.62
(65.45) (27.62) - (2.16)			(2.16)		(95.23)	(45.87)	18.14		(14.04)	(51.53)	1	5.95		(4.64)	(91.99)	(3.24)
			1			(6.50)	•	•		1	1	1	33.35	1	26.85	(26.85)
717.33 55.69					773.02	37.45	358.42			228.61	•	11.54	41.79	4.68	682.49	90.53

Notes annexed to and forming part of the standalone balance sheet as at March 31, 2022 and the standalone statement of profit and loss for the year ended March 31, 2022

(All amounts in Rupees (Rs.) million, unless otherwise stated)

40. FAIR VALUE MEASUREMENTS

Financial instruments by category

	As at March	31, 2022	As at March	31, 2021
	FVPL	Amortised cost	FVPL	Amortised cost
Financial assets				
Investments				
Investments	1.18	-	799.62	-
Bonds	12,374.88	-	8,841.14	
Government securities	504.25	-	1,009.72	
Mutual fund	1,093.98	-	1,550.06	-
Others	0.06	-	0.06	
Loans				
Loans to subsidiary	-	3,377.12	-	60.00
Loans to employees	-	2.63	-	2.73
Trade receivables	-	8,014.78	-	6,064.50
Cash and cash equivalents	-	3,564.96	-	912.14
Bank balances other than cash and cash equivalents	-	188.12	-	304.72
Other financial assets				
Security deposits	-	1,572.93	-	304.96
Margin money deposits	-	-	-	6.44
Derivatives not designated as hedges				
Forward contracts	7.37	-	12.06	
Others	-	446.89	-	8,596.63
Total financial assets	13,981.72	17,167.43	12,212.66	16,252.12
Financial liabilities				
"Borrowings (includes interest accrued and current maturities of long-term borrowing)"	-	13,181.38	-	5,357.86
Trade payables	-	9,667.43	-	4,859.59
Other financial liabilities				
Derivatives not designated as hedges				
Forward contracts	-	-	7.33	
Others	-	198.14	-	3,986.97
Total financial liabilities	-	23,046.95	7.33	14,204.42

Note: Derivatives designated as hedges are fair valued through other comprehensive income and hence not included as a part of the above table.

(i) Fair value hierarchy

This section explains the judgements and estimates made in determining the fair values of the financial instruments that are (a) recognised and measured at fair value and (b) measured at amortised cost and for which fair values are disclosed in the financial statements. To provide an indication about the reliability of the inputs used in determining fair value, the Company has classified its financial instruments into the three levels prescribed under the accounting standard. An explanation of each level follows underneath the table.



Notes annexed to and forming part of the standalone balance sheet as at March 31, 2022 and the standalone statement of profit and loss for the year ended March 31, 2022

(All amounts in Rupees (Rs.) million, unless otherwise stated)

Financial assets measured at fair value - recurring fair value measurements as at March 31, 2022

	Level 1	Level 2	Level 3	Total
Financial assets				
Financial Investments at FVPL				
Investments	-	-	1.18	1.18
Bonds	-	12,374.88	-	12,374.88
Government securities	-	504.25	-	504.25
Mutual fund	-	1,093.98	-	1,093.98
Others	-	-	0.06	0.06
Derivatives not designated as hedges				
Forward contracts	-	7.37	-	7.37
Total financial liabilities	-	13,980.48	1.24	13,981.72

Assets and liabilities which are measured at amortised cost for which fair value are disclosed as at March 31, 2022

	Level 1	Level 2	Level 3	Total
Financial assets				
Loans				
Loans to subsidiary	-	-	3,377.12	3,377.12
Loans to employees	-	-	2.63	2.63
Other financial assets				
Security deposits	-	-	1,572.93	1,572.93
Others	-	-	446.89	446.89
Total financial assets	-	-	5,399.57	5,399.57
Financial liabilities				
Borrowings (includes interest accrued and current maturities of long-term borrowing)	-	-	13,181.38	13,181.38
Other financial liabilities				
Others	-	-	198.14	198.14
Total financial liabilities	-	-	13,379.52	13,379.52

Financial assets and liabilities measured at fair value - recurring fair value measurements as at March 31, 2021

	Level 1	Level 2	Level 3	Total
Financial assets				
Financial investments at FVPL				
Investments	-	-	799.62	799.62
Bonds	-	8,841.14	-	8,841.14
Government securities	-	1,009.72	-	1,009.72
Mutual fund	-	1,550.06	-	1,550.06
Others	-	-	0.06	0.06
Derivatives not designated as hedges				
Forward contracts	-	12.06	-	12.06
Total financial assets	-	11,412.98	799.68	12,212.66
Financial liabilities				
Derivatives not designated as hedges				
Forward contracts	-	7.33	-	7.33
Total financial liabilities	-	7.33	-	7.33

Notes annexed to and forming part of the standalone balance sheet as at March 31, 2022 and the standalone statement of profit and loss for the year ended March 31, 2022

(All amounts in Rupees (Rs.) million, unless otherwise stated)

Assets and liabilities which are measured at amortised cost for which fair value are disclosed as at March 31, 2021

	Level 1	Level 2	Level 3	Total
Financial assets				
Loans				
Loans to subsidiary	-	-	60.00	60.00
Loans to employees	-	-	2.73	2.73
Other financial assets				
Security deposits	-	-	304.96	304.96
Term deposits with maturity more than 12	-	-	6.44	6.44
months				
Others	-	-	8,596.63	8,596.63
Total financial assets	-	-	8,970.76	8,970.76
Financial liabilities				
Borrowings (includes interest accrued and	-	-	5,357.86	5,357.86
current maturities of long-term debt)				
Other financial liabilities				
Others	-	-	3,986.97	3,986.97
Total financial liabilities	-	-	9,344.83	9,344.83

The following table provides an analysis of financial instruments that are measured subsequent to initial recognition at fair value, grouped into Level 1 to Level 3, as described below.

Level 1: This hierarchy includes financial instruments measured using quoted prices. There is no item under this category as at March 31, 2022 and as at March 31, 2021.

Level 2: The fair value of financial instruments that are not traded in an active market is determined using valuation techniques which maximise the use of observable market data and rely as little as possible on entity-specific estimates. The Company has derivatives which are not designated as hedges, bonds, government securities and mutual funds for which all significant inputs required to fair value an instrument falls under level 2.

Level 3: If one or more of the significant inputs is not based on observable market data, the instrument is included in level 3. This is the case for unlisted securities.

(ii) Valuation technique used to determine fair value

Specific valuation techniques used to value financial instruments include:

- the fair value of forward contracts is determined using forward exchange rates prevailing with Authorised Dealers dealing in foreign exchange.
- the use of Net Assets Value ('NAV') for valuation of mutual fund investment. NAV represents the price at which the issuer will issue further units and will redeem such units of mutual fund to and from the investors.
- the fair value of bonds and government securities are derived based on the indicative quotes of price and yields prevailing in the market or latest available prices.



Notes annexed to and forming part of the standalone balance sheet as at March 31, 2022 and the standalone statement of profit and loss for the year ended March 31, 2022

(All amounts in Rupees (Rs.) million, unless otherwise stated)

(iii) Fair value measurements using significant unobservable inputs (level 3)

The following table presents the changes in level 3 items for the year ended March 31, 2022 and March 31, 2021:

	Unlisted equity shares	Unlisted preference shares	Total
As at April 01, 2020	414.88	190.06	604.94
Addition pursuant to business combination (refer note 51)	66.20	9.00	75.20
	481.08	199.06	680.14
Acquisition/ conversions (refer note 42)	1.18	-	1.18
Disposal/ conversions (refer note 42)	(6.62)	(204.28)	(210.90)
Gain/ (loss) recognised in profit or loss	323.98	5.22	329.20
As at March 31, 2021	799.62	-	799.62
Reclassified to investment valued at amortised cost	(798.44)	-	(798.44)
Gain recognised in profit or loss	-	-	-
As at March 31, 2022	1.18	-	1.18
Unrealised gain/ (loss) recognised in profit or loss related to assets held at the end of the reporting period			
Year ended March 31, 2022	-	-	-
Year ended March 31, 2021	323.98	-	323.98

(iv) Valuation inputs and relationships to fair value

	Fair v	/alue	Significant	Probability weighted average		Sensitivity
	As at	As at	unobservable	As at	As at	
	March 31, 2022	March 31, 2021	inputs*	March 31, 2022	March 31, 2021	
Unlisted equity shares	1.18	799.62	Risk adjusted	-	14.50%	The estimated fair
			discount rate			value would increase/
						(decrease) if
						-Discount rate were
						lower/ (higher)
Others	0.06	0.06	Risk adjusted	-	-	The estimated fair
			discount rate			value would increase/
						(decrease) if
						-Discount rate were
						lower/ (higher)

(v) Valuation processes:

The fair value of unlisted equity shares, preference shares, debentures and others are through independent valuer.

Notes annexed to and forming part of the standalone balance sheet as at March 31, 2022 and the standalone statement of profit and loss for the year ended March 31, 2022

(All amounts in Rupees (Rs.) million, unless otherwise stated)

(vi) Fair value of Financial assets and liabilities measured at amortised cost

	As at March 31, 2022		As at March	31, 2021
	Carrying Amount	Fair Value	Carrying Amount	Fair Value
Financial Assets				
Loans				
Loans to subsidiary	3,377.12	3,377.12	60.00	60.00
Loans to employees	2.63	2.63	2.73	2.73
Other financial assets				
Term deposits with maturity more than 12 months	-	-	6.44	6.44
Security deposits	1,572.93	1,572.93	304.96	304.96
Others	446.89	446.89	8,596.63	8,596.63
Total	5,399.57	5,399.57	8,970.76	8,970.76
Financial liabilities				
Borrowings (includes interest accrued and current maturities of long-term borrowings)	13,181.38	13,181.38	5,357.86	5,357.86
Other financial liabilities				
Others	198.14	198.14	3,986.97	3,986.97
Total	13,379.52	13,379.52	9,344.83	9,344.83

- a) The carrying amount of trade receivables, cash and cash equivalents, bank balances other than cash and cash equivalents, loans, term deposits with maturity more than 12 months, security deposits, other financial assets, borrowings, trade payables and other financial liabilities are considered to be the same as their value, due to their short-term nature.
- b) The fair values and carrying value of loans, term deposits with maturity more than 12 months, security deposits, other financial assets, borrowings and other financial liabilities (other than those covered in above note (a)) are materially the same.

(vii) Classification of interest income by instrument category

	Year ended March 31, 2022	Year ended March 31, 2021
Interest income at amotised cost:		
Loans to related party	117.01	30.25
Fixed deposits	13.11	15.67
Interest on customers	34.18	54.19
Others	284.93	48.59
Interest income at FVTPL:		
Current investments	1,035.10	282.29
Other interest income		
Income tax refund	10.70	128.47



Notes annexed to and forming part of the standalone balance sheet as at March 31, 2022 and the standalone statement of profit and loss for the year ended March 31, 2022

(All amounts in Rupees (Rs.) million, unless otherwise stated)

41. FINANCIAL RISK MANAGEMENT

The Company's activities expose it to market risk, liquidity risk and credit risk. In order to minimise any adverse effects on the financial performance of the Company, derivative financial instruments, such as foreign exchange forward contracts are entered to hedge certain foreign currency risk exposures. Derivatives are used exclusively for hedging purposes and not as trading or speculative instruments.

This note explains the sources of risk which the Company is exposed to and how the Company manages the risk and the impact of hedge accounting in the financial statements.

Risk	Exposure arising from	Measurement	Management
Credit risk	Trade receivables and other financial assets	Ageing analysis"	Diversification of bank deposits, credit limits and letters of credit
Liquidity risk	Borrowings and other financial liabilities	Borrowings maturity and cash flow forecasts	Availability of committed credit lines and borrowing facilities
Market risk - foreign currency risk	Recognised financial assets and liabilities not denominated in Rupees	Sensitivity analysis	Forward foreign exchange contracts and derivative contracts
Market risk – security prices risk	Investments in bonds and mutual funds	Sensitivity analysis	Portfolio diversification

The Company's risk management is carried out by treasury department under policies approved by the board of directors. Treasury department identifies, evaluates and hedges financial risks. The board provides written principles for overall risk management, as well as policies covering specific areas, such as foreign exchange risk, interest rate risk, credit risk, use of derivative financial instruments and non-derivative financial instruments and investment of excess liquidity. There is no change in objectives, policies and process for managing the risk and methods used to measure the risk as compared to previous year.

(I) Credit risk

Credit risk is the risk that counterparty will not meet its obligation under a financial instrument or customer contract, leading to a financial loss. The Company is exposed to credit risk from its operating activities (primarily trade receivables) and from its financing activities, including deposits with bank, foreign exchange transactions and other financial instruments.

The Company considers the probability of default upon initial recognition of asset and whether there has been a significant increase in credit risk on an ongoing basis throughout each reporting period. To assess whether there is a significant increase in credit risk the Company compares the risk of a default occurring on the asset as at the reporting date with the risk of default as at the date of initial recognition.

a) Trade receivables

Trade receivables are typically unsecured and are derived from revenue earned from customers. Credit risk has been managed by the Company through credit approvals, establishing credit limits and continuously monitoring the creditworthiness of customers to which the Company grants credit terms in the normal course of business. On account of adoption of Ind AS 109, the Company uses expected credit loss model to assess the impairment loss or gain.

Notes annexed to and forming part of the standalone balance sheet as at March 31, 2022 and the standalone statement of profit and loss for the year ended March 31, 2022

(All amounts in Rupees (Rs.) million, unless otherwise stated)

Past exposure suggest a low/minimum credit risk or allowances of debtors. Exposures of trade receivable (net of allowance) broken into ageing bucket is given below:

	0-120 Days	More than 120 Days	Total
March 31, 2022	7,325.99	688.79	8,014.78
March 31, 2021	5,370.65	693.85	6,064.50

Reconciliation of allowance for doubtful debts on trade receivables:

	Year ended	Year ended
	March 31, 2022	March 31, 2021
Opening balance	334.58	117.20
Changes in allowance for doubtful debts	(100.26)	217.38
Closing balance	234.32	334.58

b) Other financial assets

The Company maintains exposure in cash and cash equivalents, term deposits with banks, derivative financial instruments, investments in government securities, bonds and investments in mutual funds. The Company has diversified portfolio of investment with various number of counterparties which have good credit ratings, good reputation and hence the risk is reduced. Individual risk limits are set for each counterparty based on financial position, credit rating and past experience. Credit limits and concentration of exposures are actively monitored by the Company.

(II) Liquidity risk

Liquidity risk is the risk that the Company will not be able to meet its financial obligations as they become due. The Company manages liquidity risk by maintaining adequate reserves, banking facilities and reserve borrowing facilities (comprising the undrawn borrowing facilities below), by continuously monitoring forecast and actual cash flows and matching the maturity profiles of financial assets and liabilities.

a) Financing arrangements

The Company had access to the following undrawn borrowing facilities for working capital at the end of the reporting period:

	Year ended March 31, 2022	Year ended March 31, 2021
Floating rate		
Expiring within one year	4,886.80	4,278.26
Total	4,886.80	4,278.26

b Maturities of financial liabilities

The tables below analyse the Company's financial liabilities into relevant maturity groupings based on their contractual maturities for:

All non-derivative financial liabilities, and

Derivative financial instruments for which the contractual maturities are essential for an understanding of the timing of the cash flows.

The amounts disclosed in the table are the contractual undiscounted cash flows. Balances due within 12 months equal their carrying balances as the impact of discounting is not material.



Notes annexed to and forming part of the standalone balance sheet as at March 31, 2022 and the standalone statement of profit and loss for the year ended March 31, 2022

(All amounts in Rupees (Rs.) million, unless otherwise stated)

As at March 31, 2022

Contractual maturities of financial liabilities	< 1 Year	1 - 3 years	3 - 5 years	> 5 years	Total	Carrying value
Non-derivatives						
Borrowings (includes interest accrued and current maturities of long-term debt)	5,550.95	6,288.27	2,191.12	661.46	14,691.80	13,181.38
Trade payables	9,667.43	-	-	-	9,667.43	9,667.43
Lease liability	93.06	94.11	1.30	57.89	246.36	181.33
Other financial liabilities	198.14	-	-	-	198.14	198.14
Total non-derivative liabilities	15,509.58	6,382.38	2,192.42	719.35	24,803.73	23,228.28
Derivatives						
Forward contracts	194.66	_	-	-	194.66	194.66
Total derivative liabilities	194.66	_	_	-	194.66	194.66
As at March 31, 2021 Contractual maturities of financial liabilities	< 1 Year		3 - 5	> 5	Total	Carrying
		years	years	years		value
Non-derivatives						
Borrowings (includes interest accrued and current maturities of long-term debt)	1,345.86	2,916.39	2,270.14	-	6,532.38	5,357.86
Trade payables	4,859.59	-	-	-	4,859.59	4,859.59
Lease liability	104.74	147.01	56.45	92.29	400.49	274.91
Other financial liabilities	3,986.97	-	-	-	3,986.97	3,986.97
Total non-derivative liabilities	10,297.16	3,063.40	2,326.59	92.29	15,779.43	14,479.33
Derivatives						
Forward contracts	44.34	-	-	-	44.34	44.34
Total derivative liabilities	44.34	-	-	-	44.34	44.34

III) Market risk - foreign currency risk

The Company undertakes transactions denominated in foreign currencies; consequently, exposures to exchange rate fluctuations arise. Exchange rate exposures are managed within approved policy parameters utilising forward foreign exchange contracts.

The Company uses foreign currency forward contracts to hedge its risks associated with foreign currency fluctuations relating to certain firm commitments, highly probable forecast transactions and foreign currency required at the settlement date of certain receivables/payables. The use of foreign currency forward contracts is governed by the Company's strategy approved by the board of directors, which provide principles on the use of such forward contracts consistent with the Company's risk management policy and procedures.

Notes annexed to and forming part of the standalone balance sheet as at March 31, 2022 and the standalone statement of profit and loss for the year ended March 31, 2022

(All amounts in Rupees (Rs.) million, unless otherwise stated)

a) Foreign currency risk exposure

The Company's exposure to foreign currency risk at the end of the reporting period expressed in equivalent in INR Rupees is as follows:

	As at March 31, 2022		As at March 31, 2		021	
	USD	EUR	Other	USD	EUR	Other
Financial assets	_					
Trade receivables	1,333.83	26.24	-	1,633.81	11.30	-
Other financial assets	6.95	-	-	139.34	-	-
Derivatives not designated as hedges						
Forward contracts (Sell foreign currency)	(988.86)	(38.05)	-	(3,209.67)	-	-
Derivatives designated as hedges				-	-	-
Forward contracts (Sell foreign currency)	(3,692.50)	(419.04)	-	(1,196.53)	(55.62)	-
Net exposure to foreign currency risk (assets)	(3,340.58)	(430.85)	-	(2,633.06)	(44.32)	-
Financial liabilities						
Trade payables	5,475.42	22.92	158.88	951.07	7.96	110.89
Other financial liabilities	5.09	2.28	-	92.51	-	-
Derivatives not designated as hedges						
Forward contracts (Buy foreign currency)	(1,088.60)	(21.89)	(101.22)	(818.61)	-	(112.18)
Derivatives designated as hedges						
Forward contracts (Buy foreign currency)	(1,118.56)	(3,709.47)	(85.53)	(461.45)	(587.46)	-
Net exposure to foreign currency risk (liabilities)	3,273.34	(3,706.16)	(27.86)	(236.48)	(579.50)	(1.29)
Total Net exposure to foreign currency risk	(4,039.99)	(15.12)	(57.66)	(1,661.50)	3.34	1.29
Net Derivatives designated as hedges	(2,573.94)	3,290.43	85.53	(735.08)	531.84	-

b) As at the balance sheet date, following foreign currency exposure (including non financial assets and liabilities) is not hedged by a derivative instrument or otherwise:

	Amount i	n Rupees	es Equivalent amount in US (in millions)		
	As at March 31, 2022	As at March 31, 2021	As at March 31, 2022	As at March 31, 2021	
Assets					
Investment in equity share	5.14	5.14	0.11	0.11	
Investment in equity component of preference shares	293.75	293.75	5.56	5.56	
Trade receivables	1,360.07	1,645.11	17.94	22.50	
Other financial assets	6.95	139.34	0.09	1.91	
Advance to suppliers	7.72	-	0.11	_	
	1,673.63	2,083.34	23.81	30.08	
Liabilities					
Trade payables	5,657.22	1,069.92	74.64	14.63	
Other financial liabilities	7.37	92.51	0.10	1.27	
Trade advances	1,676.12	387.31	22.11	5.30	
	7,340.71	1,549.74	96.85	21.20	
Less: Forward contracts (USD-INR)	(99.74)	2,391.06	(1.32)	32.71	
Less: Forward contracts (EURO-INR)	16.16	-	-	-	
Less: Forward contracts (CAD-INR)	(101.22)	(112.18)	(1.34)	(1.53)	
Net unhedge foreign currency exposure*	5,482.28	1,745.28	70.38	22.30	



Notes annexed to and forming part of the standalone balance sheet as at March 31, 2022 and the standalone statement of profit and loss for the year ended March 31, 2022

(All amounts in Rupees (Rs.) million, unless otherwise stated)

c) Foreign currency sensitivity

The sensitivity of profit or loss to changes in the exchange rates arises mainly from foreign currency denominated financial instruments and impact on other components of equity arises from foreign forward exchange contracts, designated as cash flow hedges.

	Net impact on p	rofit before tax	Net impact on other reserve		
	As at March 31, 2022	As at March 31, 2021	As at March 31, 2022	As at March 31, 2021	
USD sensitivity					
INR/USD - Increase by 1% (March 31, 2021 - 1%)*	(40.40)	(16.61)	(25.74)	(7.35)	
INR/USD - Decrease by 1% (March 31, 2021 - 1%)*	40.40	16.61	25.74	7.35	
EURO sensitivity					
INR/EURO - Increase by 1% (March 31, 2021 - 1%)*	(0.15)	0.03	32.90	5.32	
INR/EURO - Decrease by 1% (March 31, 2021 - 1%)*	0.15	(0.03)	(32.90)	(5.32)	
Other sensitivity					
INR/Others - Increase by 1% (March 31, 2021 - 1%)*	(0.58)	0.01	0.86	-	
INR/Others - Decrease by 1% (March 31, 2021 - 1%)*	0.58	(0.01)	(0.86)	-	

^{*} Holding all other variables constant

Note:- All figures in note 40 (III) (a), (b) and (c) covers both continuing and discontinued operations.

(IV) Market risk - interest rate risk

The Company had borrowed funds at fixed interest rates.

The Company's fixed rate borrowings are carried at amortised cost. They are therefore not subject to interest rate risk as defined in Ind AS 107, since neither the carrying amount nor the future cash flows will fluctuate because of a change in market interest rates.

a) Interest rate risk exposure

The exposure of the Company's borrowing to interest rate changes at the end of the reporting period are as follows:

Particulars	As at	As at
	March 31, 2022	March 31, 2021
Fixed rate borrowings	13,114.47	5,311.61
Floating rate borrowings	-	-
Total borrowings	13,114.47	5,311.61

(V) Market risk - security prices

a) Exposure

The Company is mainly exposed to the price risk due to its investment in mutual funds and bonds. The price risk arises due to uncertainties about the future market values of these investments.

In order to manage its price risk arising from investments in mutual funds, the Company diversifies its portfolio in accordance with the limits set by the risk management policies.

Notes annexed to and forming part of the standalone balance sheet as at March 31, 2022 and the standalone statement of profit and loss for the year ended March 31, 2022

(All amounts in Rupees (Rs.) million, unless otherwise stated)

b) Sensitivity

The table below summarises the impact of increases/decreases of 1% increase in price of bonds, government securities and mutual funds.

Particulars	Impact on pro	Impact on profit before tax			
	As at March 31, 2022	As at March 31, 2021			
Increase in rate 1% (March 31, 2021 - 1%)	139.73	114.01			
Decrease in rate 1% (March 31, 2021 - 1%)	(139.73)	(114.01)			

(VI) Impact of hedging activities

The Company undertakes transactions denominated in foreign currencies; consequently, exposures to exchange rate fluctuations arise. Exchange rate exposures are managed within approved policy parameters utilising forward contracts and derivative contracts

a) Disclosure of effects of hedge accounting on financial position: As at March 31, 2022

Type of hedge and risks	Nomina Assets	al value Liabilities	Carrying amo hedging instru Assets Lia	ument	Maturit	y date	Hedge ratio
Cash flow hedge							
Foreign exchange risk							
Forward contract	4,111.54	4,913.56	29.51	194.66	Apr 22 - I	Nov 22	1:1
As at March 31, 2021							
Type of hedge and risks	Nomina	l value	Carrying amount hedging instru		Maturity	/ date	Hedge ratio
	Assets	Liabilities	Assets Liab	oilities			
Cash flow hedge							
Foreign exchange risk							
Forward contract	1,800.66	1,992.76	3.46	37.01	Apr 21 - 9	Sep 21	1:1
As at March 31, 2022							
Type of hedge	Value of in: red	ge in the hedging strument cognised in other ehensive income	Hedge ineffectiveness recognised in profit or loss		Amount eclassified from cash flow ag reserve to profit or loss	af stat profit becau	Line item fected in ement of and loss are of the sification
Cash Flow Hedge							
Foreign Exchange Risk		(305.48)	-		162.80		Revenue
As at March 31, 2021							
Type of hedge	Value of in: re	ge in the hedging strument cognised in other ehensive income	Hedge ineffectiveness recognised in profit or loss		Amount eclassified from cash flow ag reserve to profit or loss	af stat profit becau	Line item fected in ement of and loss see of the sification
Cash Flow Hedge							
Foreign Exchange Risk		56.58	-		(18.37)		Revenue



Notes annexed to and forming part of the standalone balance sheet as at March 31, 2022 and the standalone statement of profit and loss for the year ended March 31, 2022

(All amounts in Rupees (Rs.) million, unless otherwise stated)

The Company uses forward contracts to hedge its risks associated with foreign currency fluctuations relating to certain firm commitments, highly probable forecast transactions and foreign currency required at the settlement date of certain receivables/payables. The use of forward contracts is governed by the Company's strategy approved by the board of directors, which provide principles on the use of such forward contracts consistent with the Company's risk management policy.

The Company's hedging policy only allows for effective hedge relationships to be established. Hedge effectiveness is determined at the inception of the hedge relationship, and through periodic prospective effectiveness assessments to ensure that an economic relationship exists between the hedged item and hedging instrument. The Company enters into hedge relationships where the critical terms of the hedging instrument match exactly with the terms of the hedged item, and so a qualitative assessment of effectiveness is performed. If changes in circumstances affect the terms of the hedged item such that the critical terms no longer match exactly with the critical terms of the hedging instrument, the Company uses the hypothetical derivative method to assess effectiveness. Ineffectiveness is recognised on a cash flow hedge and net investment hedge where the cumulative change in the designated component value of the hedging instrument exceeds on an absolute basis the change in value of the hedged item attributable to the hedged risk. In hedges of foreign currency forecast sale and purchase transactions, hedges of interest rate risk and hedges of net investment, as applicable, this may arise if:

- (i) The critical terms of the hedging instrument and the hedged item differ (i.e. nominal amounts, timing of the forecast transaction, interest resets changes from what was originally estimated), or
- (ii) Differences arise between the credit risk inherent within the hedged item and the hedging instrument. There were no ineffectiveness recognised in the statement of profit and loss during March 31, 2022 and March 31, 2021.

b) Movements in cash flow hedging reserve

Risk category	Foreign currency risk
Derivative instruments	Forward contracts
Cash flow hedging reserve	
As at April 01, 2020	(77.88)
Changes in fair value of forward contracts	56.58
Loss transferred to statement of profit and loss	(18.37)
Hedging loss transferred to inventory	31.21
Income tax on amount recognised in hedging reserve	(16.64)
As at March 31, 2021	(25.10)
Changes in fair value of forward contracts	(305.48)
Gain transferred to statement of profit and loss	162.80
Hedging loss transferred to inventory	10.17
Income tax on amount recognised in hedging reserve	33.35
As at March 31, 2022	(124.26)

Notes annexed to and forming part of the standalone balance sheet as at March 31, 2022 and the standalone statement of profit and loss for the year ended March 31, 2022

(All amounts in Rupees (Rs.) million, unless otherwise stated)

42. RELATED PARTY TRANSACTIONS

a) Entities having significant influence

Name Type		Effective proportion of ownership interest (%)		
		As at	As at	
		March 31, 2022	March 31, 2021	
Balkrishan Goenka, trustee of Welspun Group Master Trust	Shareholder (refer note 16(a) (iii))	44.86%	44.87%	

b) List of related parties:

Name	Principal place of business	Effective pr ownership i	•	
		As at March 31, 2022	As at March 31, 2021	
Subsidiaries				
Welspun Pipes Inc.	USA	100.00%	100.00%	
Welspun Tradings Limited	India	100.00%	100.00%	
Welspun DI Pipes Limited (from	India	100.00%	100.00%	
February 03, 2021)				
Welspun Metallics Limited (from	India	100.00%	100.00%	
February 03, 2021)				
Welspun Mauritius Holdings Limited	Mauritius	89.98%	89.98%	
Welspun Tubular LLC	USA	100.00%	100.00%	
Welspun Global Trade LLC	USA	100.00%	100.00%	
Welspun Mahatva Plastic Products and	India	100.00%	-	
Building Materials Private Limited (from				
November 26, 2021)				
Anjar TMT Steel Private Limited (refer note 51)	India	100.00%	-	
Welspun Specialty Solutions Limited	India	50.03%	-	
(refer note 51)				
Joint venture				
Welspun Wasco Coatings Private Limited	India	51.00%	51.00%	
Joint ventures of Welspun Mauritius				
Holdings Limited				
East Pipes Integrated Company for Industry	Kingdom	-	50.01%	
(EPIC) (Formerly known as Welspun Middle	of Saudi Arabia			
East Pipes LLC)				
(Joint venture till February 13, 2022)				
Associate company				
East Pipes Integrated Company for Industry	Kingdom	35.01%	-	
(EPIC) (Formerly known as Welspun Middle East	of Saudi Arabia			
Pipes LLC) (Associate company w.e.f. February 14,				
2022) (refer note (i) below)				
Welspun Captive Power Generation Limited	India	22.70%	-	
(Associate company w.e.f. March 16, 2022) (refer				
note (ii) below)				

(i) During the year the Company announced the successful listing of its Joint Venture company in Kingdom of Saudi Arabia ("KSA"), East Pipes Integrated Company for Industry (EPIC) on the Saudi Exchanges Main Market ("Tadawul") at the final offer price of SAR 80 per share. Post the IPO the Company owns 35.01% (from earlier 50.01%) through its step-down subsidiary in Mauritius and will continue to be the largest shareholder in EPIC. Consequently, EPIC is now classified as an associate for the Company.



Notes annexed to and forming part of the standalone balance sheet as at March 31, 2022 and the standalone statement of profit and loss for the year ended March 31, 2022

(All amounts in Rupees (Rs.) million, unless otherwise stated)

c) Key management personnel

Name	Nature of relationship
Mr. Balkrishan Goenka	Chairman, Non-Executive Director
Mr. Rajesh Mandawewala	Non Executive, Non Independent Director
Mr. Vipul Mathur	Managing Director & Chief Executive Officer
Mrs. Dipali Goenka	Non Independent , Non Executive Director (w.e.f. October 29, 2020)
Mr. K.H.Viswanathan	Independent, Non-Executive Director
Mr. Rajkumar Jain	Independent, Non Executive Director (till October 31, 2020)
Ms. Revathy Ashok	Independent, Non-Executive Director
Mr. Desh Raj Dogra	Independent, Non-Executive Director
Ms. Amita Misra	Independent, Non-Executive Director
Mr. Percy Birdy	Chief Financial Officer
Mr. Pradeep Joshi	Company Secretary

d) List of Others over which key management personnel or relatives of such personnel exercise significant influence or control and entities which are members of same group with whom transaction have taken place during the current year and previous year:

Welspun India Limited
Welspun Foundation for Health and Knowledge
Welspun Realty Private Limited
Welspun Global Brands Limited
Welspun Captive Power Generation Limited
Welspun Enterprises Limited
Welspun Anjar SEZ Limited
Welspun Multiventures LLP
Welspun Floorings Limited
Welassure Private Limited
Welspun Global Services Limited
Welspun Steel Resources Private Limited
MGN Agro Properties Private Limited
Nauyaan Shipyard Private Limited
DBG Estates Private Limited

e) Disclosure in respect of significant transactions with related parties during the year:

		Transactions	
		Year ended March 31, 2022	Year ended March 31, 2021
1)	Sale of goods and services		
	Welspun Tradings Limited	1,808.30	1,034.59
	Welspun Tubular LLC	7.46	252.85
	Welspun India Limited	330.29	430.23
	Welspun Specialty Solutions Limited	739.56	4.59
	Others	436.42	243.42
	Total sale of goods and services	3,322.03	1,965.68
2)	Other income		
	Welspun Pipes Inc.	23.69	6,298.12
	East Pipes Integrated Company for Industry (formerly known	70.99	78.46
	as Welspun Middle East Pipes Company)		
	Welspun Wasco Coatings Private Limited	37.05	37.29

Notes annexed to and forming part of the standalone balance sheet as at March 31, 2022 and the standalone statement of profit and loss for the year ended March 31, 2022

		Transactions	
		Year ended March 31, 2022	Year ended March 31, 2021
	Welspun Mauritius Holdings Limited	3,076.62	-
	Others	119.19	29.88
	Total other income	3,327.54	6,443.75
3)	Purchase of goods and expenses incurred		
	Welspun Captive Power Generation Limited	808.82	1,038.81
	Welspun Realty Private Limited	53.37	45.16
	Welspun India Limited	84.15	61.86
	Welspun Wasco Coatings Private Limited	243.35	227.61
	Welspun Speciality Solutions Limited	876.42	191.54
	Others	210.89	49.88
	Total purchase of goods and expenses incurred	2,277.00	1,614.86
4)	Purchase of property, plant and equipment and investment property		
	Welspun India Limited		0.41
	Welspun Tubular LLC		4.89
	Welspun Captive Power Generation Limited		1.00
	Welspun Anjar SEZ Private Limited		40.64
	Welspun Enterprises Limited	0.32	70.07
	Total of purchase of property, plant and equipment and	0.32	46.94
	investment property	0.32	40.54
5)	Corporate social responsibility expenses		
	Welspun Foundation for Health and Knowledge	63.09	40.99
	Total of corporate social responsibility expenses	63.09	40.99
5)	Redemption of non current investments	00.03	10.55
,	Welspun Captive Power Generation Limited		204.28
	Total redemption of non current investments	_	204.28
7)	Sale of non-current Investment		
,	Welspun Metallics Limited		6.62
	Total sale of non-current Investment		6.62
3)	Sale of property, plant and equipment		0.02
-,	Welspun Captive Power Generation Limited		95.82
	Welspun India Limited		113.24
	Welspun Metallics Limited	0.63	20.77
	Welspun Specialty Solutions Limited	0.48	20.77
	Others	-	0.01
	Total sale of property, plant and equipment	1.11	229.84
9)	Investment in compulsory convertible debentures/optionally convertible debentures of subsidiaries		22310-1
	Rank Marketing LLP (85,000,000 debentures of Welspun	-	861.83
	DI Pipes Limited)		
	Rank Marketing LLP (9,500,000 debentures of Welspun Metallics Limited)	-	95.57
	Welspun Mahatva Plastic Products And Building Materials Private Limited (OCD's)	4,010.00	-
	Anjar TMT Steel Private Limited (OCD's)	200.00	-
	Anjar TMT Steel Private Limited (CCD's)	248.15	_
	Total Investment in compulsory convertible debentures/ optionally convertible debentures of subsidiaries	4,458.15	957.40



Notes annexed to and forming part of the standalone balance sheet as at March 31, 2022 and the standalone statement of profit and loss for the year ended March 31, 2022

		Transactions	
		Year ended March 31, 2022	Year ended March 31, 2021
10)	Non-current investments-Investments in preference shares of subsidiary		
	Welspun DI Pipes Limited	1,650.00	150.00
	Welspun Metallics Limited	1,380.00	740.00
	Total Investments in preference shares of subsidiary	3,030.00	890.00
11)	Non-current investments-Investments in equity instruments of other related party		
	Welassure Private Limited	-	1.16
	Welspun Global Services Limited	-	0.02
	Welspun DI Pipes Limited	200.00	-
	Others	0.11	-
	Total Investments in equity instruments of other related party	200.11	1.18
12)	Joint Bond given to Customs		
	Welspun Metallics Limited	2,832.60	-
	Welspun DI Pipes Limited	4,676.40	-
	Total Joint Bond given to Customs	7,509.00	-
13)	Conversion of compulsory convertible debentures to Equity investments		
	Welspun Metallics Limited	861.83	-
	Others	95.57	-
	Total Conversion of compulsory convertible debentures to Equity investments	957.40	-
13)	Conversion of optionally convertible debentures to Equity investments		
	Anjar TMT Steel Private Limited	200.00	-
	Total Conversion of optionally convertible debentures to	200.00	-
	Equity investments		
14)	Conversion of compulsory convertible debentures to Preference share		
	Anjar TMT Steel Private Limited	248.15	-
	Total Conversion of compulsory convertible debentures to Preference share	248.15	-
15)	Investments in preference shares converted to Equity share warrant		
	Welspun Specialty Solutions Limited	_	243.00
	Total Investments in preference shares converted to Equity share warrant	-	243.00
16)	Equity share warrant converted to equity share		
	Welspun Specialty Solutions Limited	-	324.00
	Total Equity share warrant converted to equity share	-	324.00
17)	Debenture issued		
	MGN Agro Properties Private Limited	480.00	95.00
	Total Debenture issued	480.00	95.00
18)	Debentures redeemed		
	MGN Agro Properties Private Limited	480.00	185.00
	Total Debenture issued	480.00	185.00

Notes annexed to and forming part of the standalone balance sheet as at March 31, 2022 and the standalone statement of profit and loss for the year ended March 31, 2022

		Transa	ctions
		Year ended March 31, 2022	Year ended March 31, 2021
19)	Reimbursement of expenses (paid)/ recovered	_	
	Welspun Tubular LLC	9.93	8.24
	Welspun Tradings Limited	0.85	1.20
	East Pipes Integrated Company for Industry (formerly known as Welspun Middle East Pipes Company)	-	10.57
	Welspun Wasco Coatings Private Limited	11.64	13.83
	Welspun Captive Power Generation Limited	0.99	0.58
	Welspun India Limited	(5.41)	(4.32)
	Welpsun Metallics Limited	61.12	37.22
	Welspun Floorings Limited	0.05	12.04
	Welspun Steel Resources Private Limited	676.48	-
	Others	6.22	3.21
	Total reimbursement of expenses (paid)/ recovered	761.87	82.57
20)	Loans and deposit given	701107	02.07
	Welspun Metallics Limited	3,465.58	640.00
	Welspun DI Pipes Limited	1,430.00	120.00
	Welspun Specialty Solutions Limited	976.34	120.00
	Others	0.03	
			760.00
21\	Total loans and deposit given	5,871.95	760.00
21)	Loans and deposit received back	22.62	10.10
	Welspun Realty Private Limited	22.62	19.18
	Welspun Metallics Limited	974.80	640.00
	Welspun DI Pipes Limited	1,490.00	60.00
	Welspun Specialty Solutions Limited	90.00	-
	Total loans and deposit received back	2,577.42	719.18
22)	Loans and deposit taken		
	MGN Agro Properties Private Limited	900.00	-
	Total loans and deposit taken	900.00	-
23)	Loans and deposit repaid		
	MGN Agro Properties Private Limited	900.00	
	Total loans and deposit repaid	900.00	-
24)	Addition of corporate guarantee		
	East Pipes Integrated Company for Industry (formerly known	-	5,119.99
	as Welspun Middle East Pipes Company)		
	Welspun DI Pipes Limited	9,500.00	3,240.00
	Welspun Metallics Limited	7,750.00	3,240.00
	Welspun Wasco Coatings Private Limited	-	86.70
	Welspun Specialty Solutions Limited	1,450.00	-
	Anjar TMT Steel Private Limited	1,500.00	-
	Total addition of corporate guarantee	20,200.00	11,686.69
25)	Release of corporate guarantee		
	Welspun Tradings Limited	_	5,993.14
	East Pipes Integrated Company for Industry (formerly known	19,017.61	192.73
	as Welspun Middle East Pipes Company)		
	Welspun Wasco Coatings Private Limited	_	54.25
	Welspun Pipes Inc.	7,434.00	-
	Welspun Metallics Limited	5,240.00	_
	Welspun DI Pipes Limited	5,240.00	_
	Welspun Specialty Solutions Limited	248.05	
			604012
	Total release of corporate guarantee	37,179.66	6,240.12



Notes annexed to and forming part of the standalone balance sheet as at March 31, 2022 and the standalone statement of profit and loss for the year ended March 31, 2022

(All amounts in Rupees (Rs.) million, unless otherwise stated)

	Transa	ctions
	Year ended	Year ended
	March 31, 2022	March 31, 2021
26) Key management personnel compensation #		
Mr. Vipul Mathur		
Short-term employee benefit	58.75	55.00
Mr. Percy Birdy		
Short-term employee benefit	17.86	16.05
Mr. Pradeep Joshi		
Short-term employee benefit	5.55	4.99
Total key management personnel compensation	82.16	76.04
27) Commission expense		
Mr. Balkrishan Goenka	30.67	52.92
Total commission expense	30.67	52.92
28) Directors' sitting fees		
Mr. K.H.Viswanathan	3.84	1.99
Mr. Rajkumar Jain	-	1.50
Mr. Atul Desai	0.06	-
Ms. Revathy Ashok	1.63	1.11
Mr. Desh Raj Dogra	2.14	1.92
Ms. Amita Misra	1.76	1.26
Total directors' sitting fees	9.43	7.78

Note : Amount is inclusive of applicable taxes

f) Disclosure of significant closing balances:

	As at	As at
	March 31, 2022	March 31, 2021
Trade and other receivables		
East Pipes Integrated Company for Industry (formerly known	7.34	50.44
as Welspun Middle East Pipes Company)		
Welspun Pipes Inc.	-	84.08
Welspun DI Pipes Limited	43.90	72.04
Welspun India Limited	75.55	35.51
Welspun Metallics Limited	152.28	9.64
Welspun Specialty Solutions Limited	455.05	0.24
Others	34.14	41.34
Total trade and other receivables	768.26	293.29
Trade payables		
Welspun Captive Power Generation Limited	351.64	374.57
Welspun India Limited	-	1.72
Welspun Specialty Solutions Limited	77.00	-
Others	37.11	3.21
Total trade payables	465.75	379.50
Trade Advance (other current liabilities)		
Welspun Tubular LLC	-	1.21
Welspun Tradings Limited	1,716.91	254.75
Others	1.64	-
Total trade advance	1,718.55	255.96
	East Pipes Integrated Company for Industry (formerly known as Welspun Middle East Pipes Company) Welspun Pipes Inc. Welspun DI Pipes Limited Welspun India Limited Welspun Metallics Limited Welspun Specialty Solutions Limited Others Total trade and other receivables Trade payables Welspun Captive Power Generation Limited Welspun India Limited Welspun Specialty Solutions Limited Others Total trade payables Trade Advance (other current liabilities) Welspun Tubular LLC Welspun Tradings Limited Others	March 31, 2022Trade and other receivablesEast Pipes Integrated Company for Industry (formerly known as Welspun Middle East Pipes Company)7.34Welspun Pipes IncWelspun DI Pipes Limited43.90Welspun India Limited75.55Welspun Metallics Limited152.28Welspun Specialty Solutions Limited455.05Others34.14Total trade and other receivables768.26Trade payables455.05Welspun Captive Power Generation Limited351.64Welspun India Limited-Welspun Specialty Solutions Limited77.00Others37.11Total trade payables465.75Trade Advance (other current liabilities)-Welspun Tubular LLC-Welspun Tradings Limited1,716.91Others1.64

[#] With respect to post-employment benefits, as these liabilities for defined benefit plans are provided on actuarial basis for the Company as a whole, the amounts pertaining to Key Management Personnel are not included.

Notes annexed to and forming part of the standalone balance sheet as at March 31, 2022 and the standalone statement of profit and loss for the year ended March 31, 2022

		As at March 31, 2022	As at March 31, 2021
4)	Advance to suppliers (other current assets)		
	Welspun Specialty Solutions Limited	-	548.31
	Others	0.01	-
	Total trade advance	0.01	548.31
5)	Loans, deposits and capital advance given (Loans, other assets and other financial assets)		
	Welspun Wasco Coatings Private Limited	247.01	247.01
	Welspun Realty Private Limited	90.91	101.43
	Welspun Anjar SEZ Limited	-	28.40
	Welspun DI Pipes Limited	-	60.00
	Welspun Metallics Limited	2,490.78	-
	Welspun Specialty Solutions Limited	886.34	-
	Others	2.92	2.93
	Total loans, deposits and capital advance given (Loans,	3,717.96	439.77
	other assets and other financial assets)		
6)	Provision for doubtful loans		
	Welspun Wasco Coatings Private Limited	247.01	247.01
	Total provision for doubtful loans	247.01	247.01
7)	Provision for impairment in equity investment		
	Welspun Wasco Coatings Private Limited	254.65	254.65
	Total provision for impairment in equity investment	254.65	254.65
8)	Corporate guarantees given (to the extent of outstanding loan amount/ acceptances/ export obligation to custom authority) refer note 46 (ii) East Pipes Integrated Company for Industry (formerly known		2,518.90
	as Welspun Middle East Pipes Company)		
	Welspun Pipes Inc.	-	1,827.75
	Welspun Metallics Limited	4,344.25	81.46
	Welspun DI Pipes Limited	1,965.14	23.39
	Anjar TMT Steel Private Limited	720.00	-
	Welspun Specialty Solutions Limited	381.60	840.70
	Total corporate guarantees given	7,410.99	5,292.20
9)	Joint Bond given to Customs		
	Welspun Metallics Limited	2,832.60	-
	Welspun DI Pipes Limited	4,676.40	-
	Total Joint Bond given to Customer	7,509.00	-
10)	Shares liened		
	Welspun Specialty Solutions Limited	3,073.29	-
	Total Shares liened	3,073.29	-
11)	Employee dues payable (other current liabilities)		
	Mr. Vipul Mathur	11.75	14.75
	Mr. Percy Birdy	3.57	5.09
	Mr. Pradeep Joshi	0.83	1.35
	Total Employee dues payable	16.15	21.19
12)	Commission payable		
	Mr. Balkrishan Goenka	27.47	52.92
	Total Commission payable	27.47	52.92



Notes annexed to and forming part of the standalone balance sheet as at March 31, 2022 and the standalone statement of profit and loss for the year ended March 31, 2022

(All amounts in Rupees (Rs.) million, unless otherwise stated)

		As at March 31, 2022	As at March 31, 2021
13)	Equity investments in subsidiaries and joint venture		
	Welspun Mauritius Holdings Limited (Investments in equity instruments of subsidiaries)	4.70	4.70
	Welspun Mauritius Holdings Limited (Investment in equity component of preference shares)	293.75	293.75
	Welspun Tradings Limited (Investments in equity instruments of subsidiaries)	50.22	50.22
	Welspun Wasco Coatings Private Limited (Investments in equity instruments of joint ventures) (Before provision for impairment in equity investment)	254.65	254.65
	Welspun Pipes Inc.(Investments in equity instruments of subsidiaries)	0.44	0.44
	Welspun DI Pipes Limited (Investments in equity instruments of subsidiaries)	295.68	0.11
	Welspun Metallics Limited (Investments in equity instruments of subsidiaries)	861.94	0.11
	Welspun Specialty Solutions Limited (Investments in equity instruments of subsidiaries)	2,836.50	2,836.50
	Anjar TMT Steel Private Limited	200.10	-
	Others	0.01	-
	Total equity investments	4,798.01	3,440.49
14)	Investment in compulsory convertible debentures/optionally convertible debentures of subsidiaries		
	Welspun DI Pipes Limited	-	95.57
	Welspun Metallics Limited	-	861.83
	Welspun Mahatva Plastic Products And Building Materials Private Limited (OCD's)	4,010.00	-
	Total Investment in compulsory convertible debentures	4,010.00	957.40
	of subsidiaries		
15)	Non-current investments		
	Welspun Captive Power Generation Limited (Investments in equity shares)	765.79	798.44
	Welassure Private Limited	1.16	1.16
	Welspun Global Services Limited	0.02	0.02
	Total non-current investments	766.97	799.62
16)	Non-current investments-Investments in preference shares of subsidiary		
	Welspun DI Pipes Limited	1,800.00	150.00
	Welspun Metallics Limited	2,120.00	740.00
	Anjar TMT Steel Private Limited	248.15	-
	Total Investments in preference shares of subsidiaries	4,168.15	890.00
17)	Deposits received (other financial liabilities)	2.22	
	Welspun Enterprises Limited	0.66	0.66
	Others Tatal other Financial Liabilities	-	0.02
	Total other Financial Liabilities	0.66	0.68

(g) Terms and conditions

All transactions were made on normal commercial terms and conditions and at market rates.

All outstanding balances are unsecured and are payable in cash.

The above notes covers figures for both continuing and discontinued operations.

Notes annexed to and forming part of the standalone balance sheet as at March 31, 2022 and the standalone statement of profit and loss for the year ended March 31, 2022

(All amounts in Rupees (Rs.) million, unless otherwise stated)

43. MICRO, SMALL AND MEDIUM ENTERPRISES DEVELOPMENT ACT, 2016

Disclosure of amount due to suppliers under "The Micro, Small and Medium Enterprises Development Act, 2006 (MSMED Act)" is as under:

	As at March 31, 2022	As at March 31, 2021
Principal amount due to suppliers registered under the MSMED Act and remaining unpaid as at year end	14.56	74.30
Interest due to suppliers registered under the MSMED Act and remaining unpaid as at year end	0.08	-
	14.64	74.30
Principal amounts paid to suppliers registered under the MSMED Act, beyond the appointed day during the year	73.83	1,220.37
Interest paid, under Section 16 of MSMED Act, to suppliers registered under the MSMED Act, beyond the appointed day during the year	-	-
Interest paid, other than under Section 16 of MSMED Act, to suppliers registered under the MSMED Act, beyond the appointed day during the year	-	-
Amount of interest due and payable for the period of delay in making payment (which have been paid but beyond the appointed day during the year) but without adding the interest specified under the MSMED Act	0.53	0.75
Interest accrued and remaining unpaid at the end of each accounting year	0.61	1.65
Amount of further interest remaining due and payable even in the succeeding years, until such date when the interest dues above are actually paid to the small enterprise, for the purpose of disallowance of a deductible expenditure under section 23 of the MSMED Act	0.61	1.65
Total outstanding dues of micro and small enterprises	15.17	75.95

44. CAPITAL MANAGEMENT

(I) Risk management

The company's objectives when managing capital are to safeguard the company's ability to continue as a going concern in order to provide returns for shareholders and benefits for other stakeholders and to maintain an optimal capital structure to reduce the cost of capital. In order to maintain or adjust the capital structure, the company may adjust the amount of dividends paid to shareholders, return capital to shareholders, issue new shares or sell assets to reduce debt.

The Company monitors capital on the basis of the following gearing ratio:

	As at March 31, 2022	As at March 31, 2021
Net debt (total borrowings (including current maturities) and lease liabilities net of cash and cash equivalents, other bank balances and current investments)*		-
Total equity	30,544.06	27,065.83
Net debt equity ratio	-	-

^{*}The Company has a surplus position of ₹ 4,430.39 (March 31, 2021: 7,031.26) and hence the net debt as at March 31, 2022 and March 31, 2021 is shown as ₹ Nil.

Loan covenants

The Company has complied with all the loan covenants applicable, mainly fixed assets coverage ratio, net debt to earnings before interest tax depreciation and amortisation ratio and total liability to tangible net worth ratio attached to the borrowings.



Notes annexed to and forming part of the standalone balance sheet as at March 31, 2022 and the standalone statement of profit and loss for the year ended March 31, 2022

(All amounts in Rupees (Rs.) million, unless otherwise stated)

(II) Dividend

	As at	As at
	March 31, 2022	March 31, 2021
Equity Share		
Final dividend for the year ended March 31, 2021 of ₹ 5.00	1,304.75	130.44
(March 31, 2020 - ₹ 0.50) per fully paid shares		
Dividend not recognised at the end of the reporting period		
Directors have recommended the payment of a final dividend	1,304.75	1,304.75
of ₹5 per fully paid equity share (March 31, 2021 - ₹5.00).		
This proposed dividend is subject to the approval of shareholders		
in the ensuring annual general meeting.		

45. CONTINGENT LIABILITIES

The Company has contingent liabilities as at the year end in respect of:

	As at	As at
	March 31, 2022	March 31, 2021
Claims against the Company not acknowledged as debts	236.27	247.32
Disputed direct taxes	205.11	201.30
Disputed indirect taxes:		
Central Sales Tax	5.31	5.31
Service Tax	186.07	156.54
Sales tax/ Value Added Tax	1,436.70	1,436.70
Duty of Excise	489.74	518.50
Duty of Customs	6.86	6.86
Goods and Service tax	2.57	1.19

It is not practicable for the Company to estimate the timings of cash outflows, if any, in respect of above pending resolution of the respective proceedings.

The Company does not expect any re-imbursements in respect of the above contingent liabilities.

46. CAPITAL AND OTHER COMMITMENTS

i) Capital commitments

Capital expenditure contracted for at the end of the reporting period but not recognised as liabilities is as follows:

	As at March 31, 2022	As at March 31, 2021
Estimated amount of contracts remaining to be executed on capital account (net of advances):		
Property, plant and equipment (net of capital advances ₹ 135.70 (March 31, 2021: ₹11.09))	4.81	80.55

ii) Other commitments

	As at March 31, 2022	As at March 31, 2021
Corporate guarantees given by the company for loans of subsidiaries and joint ventures. Loan/ liabilities outstanding against these guarantees aggregate to ₹ 7,410.99 (March 31, 2021: ₹ 5,292.20) (refer note 42)	16,960.30	33,582.02
Outstanding letters of credit	5,344.01	3,655.78

iii) The Company has committed to provide continued need based financial support to its subsidiaries, associates and joint venturers.

Notes annexed to and forming part of the standalone balance sheet as at March 31, 2022 and the standalone statement of profit and loss for the year ended March 31, 2022

(All amounts in Rupees (Rs.) million, unless otherwise stated)

47. OPERATING LEASE

As a lessor

The Company has entered into operating leases for land and premises. These lease arrangements are both cancellable and non-cancellable in nature and range for a period between three years to ten years. The leases have varying terms, escalation clauses and renewal rights. On renewal, the terms of the leases are renegotiated.

Rental income with respect to all operating leases

	Year ended March 31, 2022	Year ended March 31, 2021
Rental income recognised in the statement of profit and loss	38.53	42.31
during the year		

48. SEGMENT INFORMATION

The Company is primarily engaged in the business of manufacture and distribution of steel products. In accordance with Ind AS 108 "Operating Segments", the Company has presented segment information on the basis of its consolidated financial statements, hence not shown under standalone financial statements.

49. EQUITY SETTLED SHARE BASED PAYMENTS (ESOP) (REFER NOTE 31 AND 16(B)(IV))

Senior level management employees of the Company receive remuneration in the form of share-based payments, whereby employees render services as consideration for equity instruments (equity-settled transactions). In respect of options granted during the current year under the Welspun Employee Stock Options Scheme (WELSOP), the cost of equity-settled transactions is determined by the fair value at the date when the grant is made using Black Scholes Merton formula which is in accordance with Indian Accounting Standard 102 (Ind AS 102).

The cost of equity settled transaction is recognised, together with a corresponding increase in Equity settled share based payments reserves in other equity, over the period in which the service conditions are fulfilled. This expense is included under the head "Employee benefits expense" as employee share-based expense. The cumulative expense recognised for equity-settled transactions at each reporting date until the vesting date reflects the extent to which the vesting period has expired and the Company's best estimate of the number of equity instruments that will ultimately vest.

Expense for the period from grant date to reporting date recognised is ₹ 5.60 (March 31, 2021: ₹ 17.30).

Natue and characteristics of ESOP plans existed during year as tabulated below

	Year ended March 31, 2022	Year ended March 31, 2021
Grant Date	August 16, 2018	August 16, 2018
Vesting requirement	3 years vesting (30%, 35%, 35%)	3 years vesting (30%, 35%, 35%)
Maximum term of options	3 years from vesting date	3 years from vesting date
Method of settlement	Equity settled	Equity settled
Exercise Price	₹ 100.00	₹ 100.00
Share Price on Grant Date	₹ 126.10	₹ 126.10
Accounting method	Fair value method	Fair value method



Notes annexed to and forming part of the standalone balance sheet as at March 31, 2022 and the standalone statement of profit and loss for the year ended March 31, 2022

(All amounts in Rupees (Rs.) million, unless otherwise stated)

Options movement during year as tabulated below (in numbers):

	Year ended March 31, 2022	Year ended March 31, 2021
Opening balance	2,085,000	2,335,000
Granted during the year	-	-
Exercised during the year	-	65,000*
Forfeited during the year	150,000	185,000
Closing balance	1,935,000	2,085,000
Exercisable at the end of the year	1,935,000	1,350,000

No options expired during the periods covered in the above table

Weighted-average exercise prices of options as tabulated below (in rupees)

	Year ended March 31, 2022	Year ended March 31, 2021
Opening balance	₹ 100.00	₹ 100.00
Granted during the year	-	-
Exercised during the year	₹ 100.00	₹ 100.00
Forfeited during the year	₹ 100.00	₹ 100.00
Expired during the year	-	-
Closing balance	₹ 100.00	₹ 100.00
Exercisable at the end of the year	₹ 100.00	₹ 100.00

Stock options outstanding at the end of period as tabulated below

	Year ended March 31, 2022	Year ended March 31, 2021
Exercise Price		
WELSOP Plan	₹ 100.00	₹ 100.00
Weighted average remaining contractual life (Years)		
WELSOP Plan	2.43	2.43

Black Scholes method is used for fair valuation of ESOP.

The measure of volatility used in ESOP pricing model is the annualized standard deviation of the continuously compounded rates of return. Expected volatility for fair valuation is considered based on average of previous 6 years annualized volatility.

Fair value and underlying assumptions for stock options granted as tabulated below

	Year ended March 31, 2022	Year ended
	Marcii 31, 2022	March 31, 2021
Grant date	August 16, 2018	August 16, 2018
Option price model	Black	Black
	Scholes Method	Scholes Method
Exercise price	₹ 100	₹ 100
Share price on grant date	₹ 126.10	₹ 126.10
Expected volatility	50%	50%
Expected number of years to exercise shares	Immediately	Immediately
	after vesting	after vesting

^{*} Company has received the share application money for these shares against which shares allotment is pending. Accordingly, the receipt is shown as "share application money pending allotment" under 'other equity' in March 2021. The same has been alloted in the current year.

Notes annexed to and forming part of the standalone balance sheet as at March 31, 2022 and the standalone statement of profit and loss for the year ended March 31, 2022

(All amounts in Rupees (Rs.) million, unless otherwise stated)

	Year ended March 31, 2022	Year ended March 31, 2021
Risk-free rate of return	7.49% to 7.85%	7.49% to 7.85%
Dividend Yield	0.55%	0.55%
Fair value of ESOP at grant date (vesting year 1), shares 705,000	₹ 41.53	₹ 41.53
Fair value of ESOP at grant date (vesting year 2), shares 822,500	₹ 52.34	₹ 52.34
Fair value of ESOP at grant date (vesting year 3), shares 822,500	₹ 60.66	₹ 60.66
Weighted average fair value of ESOP at grant date	₹ 52.01	₹ 52.01
Attrition rate per annum	NIL	NIL
Expected shares to vest ultimately	1935000	2165000

50. DISCONTINUED OPERATIONS

i) Description

On March 31, 2021, the Company had concluded sale of its Plates & Coils Mills Division (PCMD) division for ₹ 8,485 plus closing adjustments towards net working capital pursuant to the Business Transfer Agreement dated March 31, 2019 and amended on March 31, 2021 (collectively known as "BTA").

The disposal group (i.e. PCMD) was reported as discontinued operations in the financial statements for the year ended March 31, 2020 and the assets and liabilities directly associated with disposal group were presented as held for sale as at March 31, 2020.

As of September 30, 2021, the Company has received the total consideration of ₹ 8,091.98 and there is no further consideration receivable.

ii) Financial performance and cash flow information

The financial performances and cashflow information presented for the year ended March 31, 2022 and March 31, 2021 respectively

	Year ended March 31, 2022	Year ended March 31, 2021
Total Income (refer note iii below)	-	3,114.88
Total expenses	-	3,219.14
Loss before tax	-	(104.26)
Income tax expense	-	(33.26)
Loss after tax	-	(71.00)
Loss from discontinued operations	-	(71.00)
Net cash flow used in operating activities	-	(1,130.14)
Net cash used in investing activities	-	(79.59)
Net cash flow from financing activities	-	1,209.46

iii) It includes net income of ₹ Nil (March 31, 2021: 51.90) which represents the loss on sale of disposal groups of ₹ 3,321.18 recognised in year March 31, 2021 and is netted off with the reversal of loss on sale of disposal groups recognised in year March 31, 2019 of ₹ 3,373.08.



Notes annexed to and forming part of the standalone balance sheet as at March 31, 2022 and the standalone statement of profit and loss for the year ended March 31, 2022

(All amounts in Rupees (Rs.) million, unless otherwise stated)

iv) The carrying amount of assets and Liabilities of PCMD as at the date of sale i.e. March 31, 2021 were as follows:

	As at March 31, 2022	As at March 31, 2021
Carrying amount of property, plant and equipment	-	8,485.00
Inventories	-	745.05
Trade receivables	-	44.87
Other current assets	-	49.38
Total assets	-	9,324.30
Liabilities directly associated with disposal groups		
Trade payables (including buyer's credit of ₹ 1,209.46)	-	1,229.37
Other current liabilities	-	2.95
Total Liabilities	-	1,232.32
Net assets	-	8,091.98
Net Sales consideration	-	8,091.98

51. The Hon'ble National Company Law Tribunal, Ahmedabad Bench by an order dated March 16, 2022, has sanctioned the Scheme of Arrangement (the "Scheme") filed by WCL and Welspun Steel Limited for transfer and vesting of Demerged Undertaking of the Demerged Company i.e. Welspun Steel Limited (WSL) into the Resulting Company i.e. Welspun Corp Limited with effect from April 1, 2021, being the appointed date as per the Scheme. The certified true copy of the said Order has been received and filed with the Ministry of Company Affairs on March 16, 2022. The effect of amalgamation as per "pooling of interest method", at carrying value adjusted for alignment for accounting policies of the Company. has been considered in the books retrospectively and the figures for the comparative year ended March 31, 2021, have been restated as if the merger had occurred from the beginning of the comparative period in the financial statements, i.e. April 1, 2020, as per the requirements of Indian Accounting Standard (IND AS) 103 and in accordance with the accounting treatment specified in the Scheme. Accordingly, the figures for the year ended March 31, 2021 and March 31, 2022 include the results of the Company and its Demerged undertaking. The amalgamation has resulted in recognition of Capital Reserve of ₹ 1,349.02 million as at April 1, 2020. The previous year's figures in the standalone financial statement have been accordingly restated from April 1, 2020.

In terms of the Scheme, the Company has issued 81 Cumulative Redeemable Preference shares (CRPS) of face value of INR 10/- each of the Company for every 100 Equity Shares of face value of INR 10/- each held in Welspun Steel Limited by shareholders as on the record date stated therein, which were pending for allotment as at March 31, 2022 which will be redeemed at the expiry of 18 months from date of issue i.e. March 16, 2022. Further, consequent to the above arrangement, Welspun Speciality Solution Limited and Anjar TMT Steel Private Limited have become subsidiaries of the Company.

i The assets and liabilities recognised as a result of this amalgamation, are as follows:

Particulars	As at	Note No.
	April 01, 2020	
ASSETS		
Non Current Assets		
Property, plant and equipment	2,509.53	3(a)
Capital work in progress	10.25	3(a)
Investment Property	76.22	4
Intangible assets	0.29	5
Financial assets:		
Investments	75.26	7(a)

Notes annexed to and forming part of the standalone balance sheet as at March 31, 2022 and the standalone statement of profit and loss for the year ended March 31, 2022

(All amounts in Rupees (Rs.) million, unless otherwise stated)

Particulars	As at April 01, 2020	Note No.
Equity investments in subsidiaries, associates and joint venture	2,593.50	6
Other financial assets	1.50	8(a)
Other non-current assets	24.73	10(a)
Total non- current assets	5,291.28	10(a)
Current assets	3,231.20	
Inventories	749.69	
Financial assets:	7.10.00	
Trade receivables	223.32	12
Cash and cash equivalents	1.56	13
Bank balance other than above	166.07	14
Other financial assets	17.59	9(b)
Other current assets	286.43	10(b)
Total Current Assets	1,444.66	
LIABILITIES	·	
Non-current Liabilities		
Financial liabilities:		
Other financial liabilities	23.64	18(a)
Provisions	1.84	19(a)
Deferred tax liabilities	274.92	20
Total non-current liabilities	300.40	
Current liabilities		
Financial liabilities:		
Borrowings	74.84	17(b)
Trade payables:		
a) total outstanding dues of micro enterprises and small enterpr	rises 0.77	23
b) total outstanding dues of creditors other than micro enterprises small enterprises	ses and 1,235.28	23
Other financial liabilities	3.78	18(b)
Other current liabilities	137.92	22
Provisions	6.64	19(b)
Total current liabilities	1,459.23	
Net assets taken over	4,976.31	
Consideration:		
6% Cumulative Redeemable Preference share (refer note 2 below)	3,515.12	
Payment in cash and cash equivalent (refer note 3 below)	112.17	
Capital Reserve (recognised under reserves and surplus)	1,349.02	

Note 1- As defined in the Scheme, "Demerged Undertaking" means undertaking, business, activities and operations pertaining to steel, specialty steel and thermo mechanical treatment bars manufacturing business carried on by WSL directly or indirectly through its subsidiaries (which includes Welspun Specialty Solutions Limited, Anjar TMT Steel Private Limited).

The above figures are as per Management signed unaudited accounts.



Notes annexed to and forming part of the standalone balance sheet as at March 31, 2022 and the standalone statement of profit and loss for the year ended March 31, 2022

(All amounts in Rupees (Rs.) million, unless otherwise stated)

Note 2- The amount of consideration payable on account of merger has been classified as a financial liability under the head "Other financial liabilities" as at March 31, 2021. Further, as at March 31, 2022, the amount to the extent CRPS issued (pending allotment) i.e. \raiset 3,515.12 is disclosed under "Borrowings". Subsequent to the year end, CRPS of \raiset 3,515.12 have been allotted.

Note 3 - It has been disclosed under the head "other financial liabilities" in March 31, 2022 and March 31, 2021. Subsequent to the year end, the liability of ₹112.17 has been paid in cash.

ii Before merger, the Company and demerged undertaking held 19.7% (5,833,500 shares) and 3% (872,193 shares) in Welspun Captive Power Generation Limited (WCPGL), respectively. Pursuant to merger, the shareholding of the Company in WCPGL became 22.7% (6,705,693 shares).

Due to this change, Company obtained significant influence over WCPGL in March 2022 and is treated as associate of WCL as at March 31, 2022.

Accordingly, investments in WCPGL has been disclosed under "Investments in equity instruments of subsidiaries, associate and joint venture" (refer note 6) as at March 31, 2022.

- iii The Board of Directors at their meeting dated May 27, 2022 have recommended to pay dividend of ₹ 8.67 at the stipulated rate of 6% on the CRPS for the financial year ended March 31, 2022, the payment of which is subject to approval of the shareholders in the upcoming Annual General Meeting.
- iv With respect to the accounting treatment of such CRPS, presentation and measurement has been made in accordance with Ind AS 32 'Financial Instruments: Presentation' and Ind AS 109 'Financial Instruments' which requires the presentation of these CRPS as a financial liability in its entirety, given that as per the terms of the instrument, they are redeemable, at face value, at the option of the holder. The relevant disclosures required under Ind AS 107 'Financial Instruments: Disclosures' and under Ind AS 1 'Presentation of financial statements' for these CRPS have been made in the standalone financial statements. Accordingly, in view of the reasons set out in the aforesaid note, CRPS have not been presented as preference share capital in the standalone financial statements, in accordance with the Companies Act, 2013.
- v "Assessment of impairment of carrying value of investments and recoverability of loans given to subsidiary. Welspun Specialty Solutions Limited ("WSSL" or "subsidiary") is engaged in manufacturing of pipes in India. The Company has investment in equity shares of ₹ 2,836.50 of subsidiary carried at cost, as at March 31, 2022. The Company has also granted loans to the subsidiary with a carrying value of ₹ 886.34 carried at cost as at March 31, 2022. Considering the financial position and losses of the subsidiary, the Company has assessed the impairment of the carrying value of the investment in the subsidiary based on the market approach model (the "model"). The Company has also assessed the impairment of the carrying value of the loans based on the expected credit loss model ("ECL") resulting in no impairment for the year.
- 52. Management has made an assessment of the impact of COVID 19 in preparation for these standalone financial statements. Management has considered all relevant external and internal factors in the measurement of assets and liabilities including recoverability of carrying values of its assets, its liquidity position and ability to repay debts. No adjustment to key estimates and judgements that impact the financial statements have been identified. However, the impact assessment of COVID 19 will be a continuing process given the uncertainties associated with its nature and duration and no significant impact is envisaged on the operations.

Notes annexed to and forming part of the standalone balance sheet as at March 31, 2022 and the standalone statement of profit and loss for the year ended March 31, 2022

(All amounts in Rupees (Rs.) million, unless otherwise stated)

53. DISCLOSURES PURSUANT TO THE REGULATION 34(3) READ WITH PARA A OF SCHEDULE V TO SEBI LISTING REGULATIONS, 2015 (REFER NOTE 42)

			Maximum amou during t	_
	As at March 31, 2022	As at March 31, 2021	As at March 31, 2022	As at March 31, 2021
Loans to joint venture and subsidiaries:				
Welspun Wasco Coatings Private Limited (joint venture) (before provision for impairment)	247.01	247.01	247.01	247.01
Welspun DI Pipes Limited (subsidiary)	-	60.00	1,210.00	120.00
Welspun Metallics Limited (subsidiary)	2,490.78	-	2,490.78	640.00
Welspun Specialty Solutions Limited (subsidiary)	886.34	-	976.34	-

54. DISCLOSURE PURSUANT TO SECTION 186 OF THE COMPANIES ACT, 2013 FOR LOANS AND GUARANTEES (TO THE EXTENT OF LOAN) GIVEN (REFER NOTE 42):

	ture of the transaction ans and guarantees given)	Purpose for which the loans and guarantees is given	Year ended March 31, 2022	Year ended March 31, 2021
i)	Loans given and outstanding as at year end (refer note 8(a)):			
	Welspun Wasco Coatings Private Limited (before impairment) (refer note below)"	Working capital and project funding of joint venture	247.01	247.01
	Welspun Specialty Solutions Limited	Working capital and project funding of subsidiary	886.34	-
	Welspun Metallics Limited	Project funding of subsidiary	2,490.78	-
	Welspun DI Pipes Limited	Project funding of subsidiary	-	60.00
			3,624.13	307.01
ii)	Guarantees (to the extent of outstanding loan/ acceptances/ export obligation to custom authority) refer note 46 (ii):			
	East Pipes Integrated Company for Industry (formerly known as Welspun Middle East Pipes Company)	Corporate guarantee given for joint venture's debt	-	2,518.90
	Welspun Pipes Inc.	Corporate guarantee given for subsidiary's debt	-	1,827.75
	Welspun Metallics Limited	Corporate guarantee given for subsidiary's acceptances/Letter of Credit	4,344.25	81.46
	Welspun DI Pipes Limited	Corporate guarantee given for subsidiary's acceptances/Letter of Credit	1,965.14	23.39
	Anjar TMT Steel Private Limited	Corporate guarantee given for subsidiary's debt	720.00	-
	Welspun Specialty Solutions Limited	Corporate guarantee given for subsidiary's debt	381.60	840.70
			7,410.99	5,292.20

Note: During the year, the company has approved the extention of due date of loan outstanding with WWCPL of ₹ 35.40 from August 31, 2021 to February 28, 2023.



KEY FINANCIAL RATIO WITH EXPLANATIONS

Notes annexed to and forming part of the standalone balance sheet as at March 31, 2022 and the standalone statement of profit and loss for the year ended March 31, 2022

(All amounts in Rupees (Rs.) million, unless otherwise stated)

Sr. no	Ratio	Numerator	Denominator	Year ended March 31, 2022	Year ended March 31, 2021	Variance in %	Reason for variance
—	Current ratio (times)	Current assets	Current liabilities	1.59	2.33	-32%	Decrease in the ratio is mainly on account of increase in borrowings in the current year.
7	Debt-equity ratio (times)	Total debt	Equity	0.43	0.20	119%	Increase in the ratio is mainly on account of increase in borrowings in the current year.
M	Debt service coverage ratio (times)	Earnings available for debt service	Debt service	6.32	2.20	187%	Increase in the ratio is mainly on account of: a) lower dividend income from subsidiary resulting in decrease in profit in the current year and b) Higher loan repayments in the previous year.
4	Return on equity (%)	Profit for the year	Average shareholders equity	16.86%	46.58%	-64%	Decrease in the ratio is mainly on account of lower dividend income from subsidiary resulting in decrease in profit in the current year.
2	Inventory turnover ratio (times)	Cost of goods sold	Average inventory	6.11	3.34	83%	Increase in the ratio is mainly on account of decrease in average inventory in the current year.
9	Trade receivables turnover ratio (times)	Revenue from operations	Trade receivables	09.9	8.72	-24%	Variation is not material (below 25%)
_	Trade payable turnover ratio (times)	Purchases of stock-in-trade	Trade payables	4.59	5.65	-19%	Variation is not material (below 25%)
∞	Net capital turnover ratio (times)	Revenue from operations	Working capital	3.69	2.69	37%	Increase in ratio is mainly on account of increase in borrowings in the current year.
0	Net Profit ratio (%)	Profit for the year	Revenue from operations	9.19%	19.26%	-52%	Decrease in ratio is mainly on account of decrease in the profit in the current year.
0	Return on capital employed (%)	Earnings before interest and tax	Capital : employed	16.46%	41.70%	-61%	Decrease in ratio is mainly on account of lower dividend income from subsidiary resulting in decrease in profit in the current year.
E	Return on investment (%)	Earnings before interest and tax	Total assets	10.37%	26.15%	%09-	Decrease in ratio is mainly on account of lower dividend income from subsidiary resulting in decrease in profit in the current year.
1014							

Notes:

 \sim

- Total debt = Non-current borrowings and Current borrowings
- Earning for debt service = Profit for the year + Non-cash operating expenses like depreciation and other amortisations + Interest expenses
- Debt service = Interest and principal repayments including lease payments 3
- Cost of Goods Sold = Cost of material consumed + Purchases of stock-in-trade + Changes in inventories of finished goods, stock-in-trade and work-in progress 4
- Working capital = Current assets (-) Current liabilities 9
- Capital employed = Tangible net worth + Total debt + Deferred tax liability

Notes annexed to and forming part of the standalone balance sheet as at March 31, 2022 and the standalone statement of profit and loss for the year ended March 31, 2022

(All amounts in Rupees (Rs.) million, unless otherwise stated)

56. ADDITIONAL REGULATORY REQUIREMENTS UNDER SCHEDULE III

(i) Details of Benami Property held

No proceedings have been initiated on or are pending against the company for holding benami property under the Benami Transactions (Prohibition) Act, 1988 (45 of 1988) and Rules made thereunder.

(ii) Borrowing secured against current assets

The Company has borrowings from banks on the basis of security of current assets. The quarterly returns or statements of current assets filed by the Company with banks and financial institutions are in agreement with the books of accounts.

(iii) Wilful defaulter

The Company has not been declared wilful defaulter by any bank or financial institution or government or any government authority.

(iv) Relationship with struck off companies

The Company has no transactions with the companies struck off under Companies Act, 2013 or Companies Act, 1956.

(v) Compliance with number of layers of companies

The Company has complied with the number of layers prescribed under the Companies Act, 2013.

(vi) Compliance with approved scheme(s) of arrangements

The Company has compliance with an accounting impact on approved scheme of arrangements on current or previous financial year (refer note 51).

(vii) Utilisation of borrowed funds and share premium

The Company has not advanced or loaned or invested funds to any other person(s) or entity(ies), including foreign entities (Intermediaries) other than note 1 and 2 below, with the understanding that the Intermediary shall:

- a. directly or indirectly lend or invest in other persons or entities identified in any manner whatsoever by or on behalf of the group (Ultimate Beneficiaries) or
- b. provide any guarantee, security or the like to or on behalf of the ultimate beneficiaries

The Company has not received any fund from any person(s) or entity(ies), including foreign entities (Funding Party) with the understanding (whether recorded in writing or otherwise) that the company shall:

- a. directly or indirectly lend or invest in other persons or entities identified in any manner whatsoever by or on behalf of the Funding Party (Ultimate Beneficiaries) or
- b. provide any guarantee, security or the like on behalf of the ultimate beneficiaries

Note 1:

The Company has given trade advance out of its internal accruals of an amount aggregating to ₹ 499.51 to Mohan Fabtex Limited having CIN U17126DL2006PLC152697(MFL - an unrelated party) during the month of October 2021, for supplies of Hot Rolled coils to be made in accordance to the PO terms in the ordinary course of business. Welspun Specialty Solutions Limited, which has become a subsidiary of the Company from the appointed date of April 1, 2021 vide the NCLT Order, had borrowed ICDs on multiple dates to meet it's working capital requirements from MFL. There are no non-compliances with the applicable laws and regulations.

Note 2:

The Company has invested in Optionally convertible debenture amounting to ₹ 4,010.00 million in Mahatva Plastic Products and Building Materials Private Limited (Mahatva), a subsidiary company and Mahatva has further invested the amount of ₹ 3,869.37 million in Sintex BAPL Limited as at March 31, 2022.



Notes annexed to and forming part of the standalone balance sheet as at March 31, 2022 and the standalone statement of profit and loss for the year ended March 31, 2022

(All amounts in Rupees (Rs.) million, unless otherwise stated)

Note 3

The Company has given loan, out of its own funds, an amount aggregating to ₹ 1,490 to Welspun DI Pipes Limited during the year. Further, Welspun DI Pipes Limited (WDI) has given this loan to Welspun Metallic Limited (WML) to meet it's capex requirements, since both WDI and WML are wholly owned subsidiaries, there are no non-compliances with the applicable laws and regulations.

(viii) Undisclosed income

There is no income surrendered or disclosed as income during the current or previous year in the tax assessments under the Income Tax Act, 1961, that has not been recorded in the books of account.

(ix) Details of crypto currency or virtual currency

The company has not traded or invested in crypto currency or virtual currency during the current or previous year.

(x) Valuation of PP&E, intangible asset and investment property

The company has not revalued its property, plant and equipment (including Right-of-Use assets) or intangible assets or both during the current or previous year.

(xi) Title deeds of immovable properties not held in name of the company

The title deeds of all the immovable properties (other than properties where the Company is the lessee and the lease agreements are duly executed in favour of the lessee), as disclosed in Note 3(a) on property, plant and equipment, 3(b) on right of use assets and Note 4 on investment property to the financial statements, are held in the name of the Company, except for the following

Description of property	Gross carrying value (in ₹ million)	Period held
Freehold Land	341.81	12 - 17 years
Right of use assets	4.13	1 - 2 years
Investment properties	76.22	17 years

Note - Title deeds are held in the name of the demerged undertaking i.e. Welspun Steel Limited which has been merged with the Company in the current year (Refer notes 51). The Company is under process to change the name of these title deeds.

(xii) Registration of Charges or satisfaction with Registrar of Companies (ROC)

The company does not have any charge or satisfaction not registered with the ROC beyond the statutory period.

(xiii) Utilisation of borrowings availed from banks and financial institutions

The borrowings obtained by the company from banks and financial institutions have been applied for the purposes for which such loans were was taken.

57. The Indian Parliament has approved the Code on Social Security, 2020 which would impact the contributions by the Company towards Provident Fund and Gratuity. The draft rules for the Code on Social Security, 2020 have been released by the Ministry of Labour and Employment on November 13, 2020. The Company is in the process of assessing the additional impact on Provident Fund contributions and on Gratuity liability contributions and will complete their evaluation and give appropriate impact in the standalone financial statements in the period in which the rules that are notified become effective.

58. EARNINGS/ (LOSS) PER SHARE

	Year ended	Year ended
	March 31, 2022	March 31, 2021
Nominal value of an equity share	5.00	5.00
Profit after tax attributable to the equity holders of the Company from continuing operations	4,857.23	10,251.42
Loss after tax attributable to the equity holders of the Company from discontinuing operations	-	(71.00)

Notes annexed to and forming part of the standalone balance sheet as at March 31, 2022 and the standalone statement of profit and loss for the year ended March 31, 2022

(All amounts in Rupees (Rs.) million, unless otherwise stated)

	Year ended March 31, 2022	Year ended March 31, 2021
Profit after tax attributable to the equity holders of the Company	4,857.23	10,180.42
Basic earnings/ (loss) per share:		
Weighted average number of equity shares used as denominator for calculating basic EPS	260,949,395	260,884,395
Basic earnings per share (₹) from continuing operations	18.61	39.29
Basic loss per share (₹) from discontinuing operations	-	(0.27)
Basic earnings per share (₹) from total continuing and discontinuing operations	18.61	39.02
Diluted earnings/ (loss) per share:		
Weighted average number of equity shares used as denominator for calculating diluted EPS	261,608,832	261,585,729
Diluted earnings per share (₹) from continuing operations	18.57	39.19
Diluted loss per share (₹) from discontinuing operations	-	(0.27)
Diluted earnings per share (₹) from total continuing and discontinuing operations	18.57	38.92
Reconciliation of weighted average number of shares outstanding		
Weighted Average number of equity shares used as denominator for calculating basic EPS	260,949,395	260,884,395
Total weighted average potential equity shares	659,437	701,334
Weighted average number of equity shares used as denominator for calculating diluted EPS	261,608,832	261,585,729

59. DIVIDEND INCOME FROM WMHL:

During the current year ended March 31, 2022, Welspun Mauritius holdings Limited (WMHL) has given a dividend to WCL amounting to \$ 40.49 Million (₹ 3,076.62)

60. CORE INVESTMENT COMPANIES (CIC)

Management has assessed that there are three CIC in the Group ('Companies in the Group' is as defined in Master Direction - Core Investment Companies (Reserve Bank) Directions, 2016, as amended)

61. SUBSEQUENT EVENTS

In the month of April 2022, the Company acquired 100% of the issued share capital of Big Shot Infra Facilities Private Limited from an unrelated party at a consideration of ₹ 0.03 with an intention to make it a special purpose vehicle for organic/inorganic growth of the business under the object of the company.

62. The figures for the previous year have been regrouped wherever necessary.

For Price Waterhouse Chartered Accountants LLP

Firm Registration No: 012754N / N500016

Neeraj Sharma

Partner Membership No.108391

Place: Mumbai Date: May 27, 2022

For and on behalf of Board

B.K.Goenka Chairman DIN No.00270175

Percy Birdy Chief Financial Officer

Place: Mumbai Date: May 27, 2022

Vipul Mathur Managing Director and Chief Executive Officer DIN - 07990476

Pradeep Joshi Company Secretary FCS-4959



Independent Auditors' Report

To the Members of Welspun Corp Limited

REPORT ON THE AUDIT OF THE CONSOLIDATED FINANCIAL STATEMENTS

OPINION

- We have audited the accompanying consolidated financial statements of Welspun Corp Limited (hereinafter referred to as the "Holding Company" or "Company") and its subsidiaries (Holding Company and its subsidiaries together referred to as the "Group"), its associate companies and its joint ventures (refer note 51 to the attached consolidated financial statements), comprise the consolidated balance sheet as at March 31, 2022, the consolidated statement of profit and loss (including other comprehensive income), the consolidated statement of changes in equity and the consolidated statement of cash flows for the year ended, and notes to the consolidated financial statements, including a summary of significant accounting policies and other explanatory information prepared based on the relevant records (hereinafter referred to as the "consolidated financial statements").
- 2. In our opinion and to the best of our information and according to the explanations given to us, the aforesaid consolidated financial statements give the information required by the Companies Act, 2013 (the "Act") (refer Emphasis of Matter paragraph 5 below) in the manner so required and give a true and fair view in conformity with the accounting principles generally accepted in India, of the consolidated state of affairs of the Group, its associate companies and its joint venture as at March 31, 2022 and of consolidated total comprehensive income (comprising of profit and other comprehensive income), consolidated changes in equity and its consolidated cash flows for the year then ended.

BASIS FOR OPINION

We conducted our audit in accordance with the Standards on Auditing (SAs) specified under section 143(10) of the Act. Our responsibilities under those Standards are further described in the Auditors' responsibilities for the audit of the consolidated financial statements section of our report. We are independent of the Group, its associate companies and joint venture in accordance with the ethical requirements that are relevant to our audit of the consolidated financial statements in India in terms of the Code of Ethics issued by the Institute of Chartered Accountants of India and the relevant provisions of the Act, and we have fulfilled our other ethical responsibilities in accordance with these requirements. We believe that the audit evidence we have obtained and the audit evidence obtained by the other auditors in terms of their reports referred to in sub-paragraph 17, 18 and 19 of the other matters paragraph below, is sufficient and appropriate to provide a basis for our opinion.

EMPHASIS OF MATTERS

We draw your attention to Note 56 to the consolidated financial statements, regarding the approval of the Scheme of Arrangement between Welspun Steel Limited (the "Demerged Company" or "WSL") and the Company and their respective shareholders for transfer of the Demerged Undertaking (the 'Scheme') received from the National Company Law Tribunal vide its Order dated March 16, 2022, from appointed date of April 1, 2021. However, the accounting treatment pursuant to the Scheme has been given effect to from the date required under Ind AS 103 - Business Combinations, which is the beginning of the preceding period from April 1, 2020. Accordingly, the figures for the year ended March 31, 2021 have been restated to give effect to the aforesaid merger.

We draw your attention to note 56 to the consolidated financial statements, regarding the accounting treatment and presentation of Cumulative Redeemable Preference shares ("CRPS"), issued on March 16, 2022 pursuant to the Scheme (Refer paragraph 4 above) as a financial liability in its entirety in accordance with the requirements of Ind AS 32 'Financial Instruments: Presentation' and Ind AS 109 'Financial Instruments'. Such accounting treatment and presentation, however, is not in accordance with the provisions of section 2(64) and section 43 of the Act.

Our opinion is not modified in respect of these matters.

KEY AUDIT MATTERS

Key audit matters are those matters that, in our professional judgment, were of most significance in our audit of the consolidated financial statements of the current period. This matter was addressed in the context of our audit of the consolidated financial statements as a whole, and in forming our opinion thereon, and we do not provide a separate opinion on this matter.

Key audit matter

How our audit addressed the key audit matter

Appropriateness of revenue recognition

(Refer note 1.4 and 27 to the consolidated We performed the following procedures: financial statements)

The Group recognises revenue in accordance with Ind AS 115 "Revenue from Contracts with Customers".

Revenue from the sale of goods is recognised at a point in time when the control has been transferred, which generally coincides with terms as agreed with the customers.

The above was considered to be a key audit matter since revenue is significant to the consolidated financial statements, and is required to be recognised in accordance • with the terms of the customer contracts, which involve management judgements as described above.

- Understanding, testing and evaluating the design and the operating effectiveness of controls relating to revenue recognition under Ind AS 115;
- Tested the reconciliation of the amounts as per the sales register to the general ledger;
- Reading of contracts to identify significant terms of the contracts;
- Evaluating the contract terms to assess the timing of transfer of control to the customer and to determine whether revenue is recognised appropriately;
- Testing whether the revenue recognition (including procedures related to cut off) is in line with the terms of customer contracts, the transfer of control:
- Testing of journal entries for unusual/irregular revenue transactions: and
- Evaluating adequacy of the presentation and disclosures.

Based on the above stated procedures, no significant exceptions were noted by us in revenue recognition including those relating to presentation and disclosures as required by applicable accounting standard.

Assessment of Impairment of carrying value of Goodwill resulting from investment in subsidiary

(Refer 58 consolidated Our procedures included, amongst others, the following: note to the financial statements)

The Group has Goodwill resulting from investment in equity shares of Welspun Specialty Solutions Limited ('WSSL' or 'subsidiary') of ₹ 3,431.24 million as at March 31, 2022. These amounts are significant to the financial statements.

Consequent to the deteriorating net worth and continued losses of the subsidiary, the Group has assessed the impairment of Goodwill based on the market approach model (the "model").

We considered this as a key audit matter due to significant management judgement involved in the above impairment models.

- Understanding and evaluating the design and testing the operating effectiveness of the Group's controls over impairment assessment of carrying value of Goodwill;
 - In respect of assessment of carrying value of Goodwill,
 - (a) Reviewing the market prices available on independent website;
 - (b) Reviewing the information considered in the model by examining supporting documentation;
 - (c) Assessing the work of the Management's external valuation expert including their independence and objectivity; and



Key audit matter	How our audit addressed the key audit matter
	(d) Testing the mathematical accuracy of the model; and
	(e) Reading the latest financial information available including quarterly results and audit report issued by the auditors of the subsidiary.
	Based on the above procedures performed, we found the Management's conclusion with respect to recoverability of this amounts to be reasonable and appropriate.

The following Key Audit Matters were included in the audit report dated May 23, 2022, containing an unmodified audit opinion on the financial statements of Welspun Specialty Solutions Limited, a subsidiary of the Holding Company issued by an independent firm of chartered accountants reproduced by us as under:

Key Audit Matter

How our audit addressed the key audit matter

Appropriateness Revenue Recognition

The Company recognises revenue in accordance with Ind AS 115 "Revenue from Contracts with Customers".

Revenue from the sale of goods is recognized at a point in time when the control has been transferred, which generally coincides with terms as agreed with the customers.

The above was considered to be a key audit matter since revenue is significant to the standalone financial is required to be recognised in accordance with the terms of the customer contracts, which involve management judgements as described above.

We performed the following procedures:

- Understanding, testing and evaluating the design and the operating effectiveness of controls relating to revenue recognition under Ind AS
- Tested the reconciliation of the amounts as per the sales register to the general ledger.
- Reading of contracts to identify significant terms of the contracts
- Evaluating the contract terms to assess the timing of transfer of control to the customer and to determine whether revenue is recognized appropriately
- Testing whether the revenue recognition(including procedures related to cut oft) is in line with the terms of customer contracts, the transfer of
- Testing of journal entries for revenue transactions; and
- Evaluating adequacy of the presentation and disclosures.

Based on the above stated procedures, no significant exceptions were noted by us in revenue recognition including those relating to presentation and disclosures as required by applicable accounting standard.

The following Key Audit Matter were included in the Memorandum of Work Performed issued by other auditor whose audit report dated May 26, 2022, containing an unmodified audit opinion on the financial statements of East Pipes Integrated Company, an associate of the Company issued by the other auditors reproduced by us as under:

Key Audit Matter

How our audit addressed the key audit matter

Change in estimated useful lives of plant and machinery

At 31 March 2022, the Company had property, plant and equipment with a carrying value of Saudi Riyals 262.3 million including 'Plant and machinery' with a carrying value of Saudi Riyals 227.8 million.

The Company's management reviews the useful lives of its property, plant and equipment, on an annual basis, as required by the International Accounting Standard 16 'Property, plant and equipment' as endorsed in the Kingdom of Saudi Arabia.

- Obtained and understood the methodology adopted by management to assess the useful lives of the 'Plant and machinery';
- Assessed whether the extended useful lives represent the best estimate in that respect and whether, based on such analysis and technical condition of the 'Plant and machinery', extension of their useful life is justified;
- Involved our in-house technical experts to assess the methodology adopted by management for consistency with best practices followed internationally;

Key Audit Matter

Based on the review carried out for the year ended 31 March 2022, management revised the range of estimated useful lives of the 'Plant and machinery' category from 2 - 20 years to 2 - 36 years. This change resulted in the depreciation expense for the year ended 31 March 2022 to be lower by Saudi Riyals 15.6 million as compared to what it would have been using the previous useful lives. The change in useful lives was applied prospectively from 1 April 2021.

We considered this as a key audit matter as the assessment of the review of the useful lives requires significant judgements around multiple factors including technical conditions of the 'Plant and machinery' and changes in its future anticipated usage from its historical usage.

Refer to Note 51 to the consolidated financial statements for the disclosure of significant accounting estimates and the disclosure of matters related to change in useful lives.

How our audit addressed the key audit matter

- Considering our knowledge of the business and practice in wider manufacturing industry evaluated whether the revised useful lives are consistent with those commonly used in the industry and that the anticipated usage of plant and machinery justify the revised useful lives;
- Tested changes of the revised useful lives of such assets in the fixed asset register and recomputed the related depreciation; and
- Assessed the adequacy and appropriateness of the related disclosures in the financial statements.

OTHER INFORMATION

7. The Holding Company's Board of Directors is responsible for the other information. The other information for Holding Company comprises the information included in Management Discussion and Analysis, Directors' Report, Corporate Governance Report, Business Responsibility Report and Other Information including Annexures thereto, included in Annual Report, but does not include the consolidated financial statements and our auditors' report thereon.

Our opinion on the consolidated financial statements does not cover the other information and we do not express any form of assurance conclusion thereon.

In connection with our audit of the consolidated financial statements, our responsibility is to read the other information and, in doing so, consider whether the other information is materially inconsistent with the consolidated financial statements or our knowledge obtained in the audit or otherwise appears to be materially misstated. If, based on the work we have performed and the reports of the other auditors as furnished to us (refer paragraph 17, 18 and 19 below), we conclude that there is a material misstatement of this other information, we are required to report that fact.

We have nothing to report in this regard.

RESPONSIBILITIES OF MANAGEMENT AND THOSE CHARGED WITH GOVERNANCE FOR THE CONSOLIDATED FINANCIAL STATEMENTS

The Holding Company's Board of Directors is responsible for the preparation and presentation of these consolidated financial statements in term of the requirements of the Act that give a true and fair view of the consolidated financial position, consolidated financial performance and consolidated cash flows, and changes in equity of the Group including its associate companies and joint venture in accordance with the accounting principles generally accepted in India, including the Accounting Standards specified under section 133 of the Act. The respective Board of Directors of the companies included in the Group and of its associate companies and joint venture are responsible for maintenance of adequate accounting records in accordance with the provisions of the Act for safeguarding the assets of the Group and for preventing and detecting frauds and other irregularities; selection and application of appropriate accounting policies; making judgments and estimates that are reasonable and prudent; and the design, implementation and maintenance of adequate internal financial controls, that were operating effectively for ensuring accuracy and completeness of the accounting records, relevant to the preparation and presentation of the consolidated financial statements that give a true and fair view and



are free from material misstatement, whether due to fraud or error, which have been used for the purpose of preparation of the consolidated financial statements by the Directors of the Holding Company, as aforesaid.

- 9. In preparing the consolidated financial statements, the respective Board of Directors of the companies included in the Group and of its associate companies and joint venture are responsible for assessing the ability of the Group and of its associate companies and joint venture to continue as a going concern, disclosing, as applicable, matters related to going concern and using the going concern basis of accounting unless management either intends to liquidate the Group, its associate companies and joint venture or to cease operations, or has no realistic alternative but to do so.
- 10. The respective Board of Directors of the companies included in the Group and of its associate companies and joint venture are responsible for overseeing the financial reporting process of the Group and of its associate companies and joint venture.

AUDITORS' RESPONSIBILITIES FOR THE AUDIT OF THE CONSOLIDATED FINANCIAL STATEMENTS

- 11. Our objectives are to obtain reasonable assurance about whether the consolidated financial statements as a whole are free from material misstatement, whether due to fraud or error, and to issue an auditors' report that includes our opinion. Reasonable assurance is a high level of assurance, but is not a guarantee that an audit conducted in accordance with SAs will always detect a material misstatement when it exists. Misstatements can arise from fraud or error and are considered material if, individually or in the aggregate, they could reasonably be expected to influence the economic decisions of users taken on the basis of these consolidated financial statements.
- 12. As part of an audit in accordance with SAs, we exercise professional judgment and maintain professional scepticism throughout the audit. We also:
- · Identify and assess the risks of material misstatement of the consolidated financial statements, whether due to fraud or error, design and perform audit procedures responsive to those risks, and obtain audit evidence that is sufficient and appropriate to provide a basis for our opinion. The risk of not detecting a material misstatement resulting from fraud is higher than for one resulting from error, as fraud may involve collusion, forgery,

intentional omissions, misrepresentations, or the override of internal control.

- Obtain an understanding of internal control relevant to the audit in order to design audit procedures that are appropriate in the circumstances. Under section 143(3)(i) of the Act, we are also responsible for expressing our opinion on whether the Holding Company has adequate internal financial controls with reference to financial statements in place and the operating effectiveness of such controls.
- Evaluate the appropriateness of accounting policies used and the reasonableness of accounting estimates and related disclosures made by management.
- Conclude on the appropriateness management's use of the going concern basis of accounting and, based on the audit evidence obtained, whether a material uncertainty exists related to events or conditions that may cast significant doubt on the ability of the Group and its associate companies and joint venture to continue as a going concern. If we conclude that a material uncertainty exists, we are required to draw attention in our auditors' report to the related disclosures in the consolidated financial statements or, if such disclosures are inadequate, to modify our opinion. Our conclusions are based on the audit evidence obtained up to the date of our auditors' report. However, future events or conditions may cause the Group and its associate companies and joint venture to cease to continue as a going concern.
- Evaluate the overall presentation, structure and content of the consolidated financial statements, including the disclosures, and whether the consolidated financial statements represent the underlying transactions and events in a manner that achieves fair presentation.
- Obtain sufficient appropriate audit evidence regarding the financial information of the entities or business activities within the Group, its associate companies and joint venture to express an opinion on the consolidated financial statements. We are responsible for the direction, supervision and performance of the audit of the financial statements of such entities included in the consolidated financial statements of which we are the independent auditors. For the other entities included in the consolidated financial statements, which have been audited by other auditors, such other auditors remain responsible for the direction, supervision and performance of the

audits carried out by them. We remain solely responsible for our audit opinion.

- 13. We communicate with those charged with governance of the Holding Company and such other entities included in the consolidated financial statements of which we are the independent auditors regarding, among other matters, the planned scope and timing of the audit and significant audit findings, including any significant deficiencies in internal control that we identify during our audit.
- 14. We also provide those charged with governance withastatementthat we have complied with relevant ethical requirements regarding independence, and to communicate with them all relationships and other matters that may reasonably be thought to bear on our independence, and where applicable, related safeguards.
- 15. From the matters communicated with those charged with governance, we determine those matters that were of most significance in the audit of the consolidated financial statements of the current period and are therefore the key audit matters. We describe these matters in our auditors' report unless law or regulation precludes public disclosure about the matter or when, in extremely rare circumstances, we determine that a matter should not be communicated in our report because the adverse consequences of doing so would reasonably be expected to outweigh the public interest benefits of such communication.

OTHER MATTER

16. We did not audit the comparative figures for year ended March 31, 2021, which have been restated to include the consolidated financial information of the Demerged undertaking (referred to in Note 56 of the consolidated financial statements) which reflects total assets of ₹ 11,811.80 millions as at March 31, 2021, net assets of ₹ 7,089.50 millions March 31, 2021, total revenue of ₹ 7,352.60 million, total net profit after tax of ₹ 1,166.30 millions and total comprehensive income of ₹ 1,164.30 million for the year ended March 31, 2021 and cash flows (net) of ₹ (0.1) million for the year ended March 31, 2021. The said consolidated financial information of the Demerged undertaking have been provided to us by the Management, and our opinion on the consolidated financial statements of the Holding Company to the extent they relate to these Demerged Undertaking is based solely on such unaudited consolidated financial information furnished to us. We have audited the adjustments made by the Management, including adjustments required for consistency of accounting policies, arising on account of scheme of arrangement to

- arrive at the restated comparative figures for year ended March 31, 2021.
- The consolidated financial statements include 17. the Group's share of total comprehensive income (comprising of loss and other comprehensive income) of ₹ (62.02) million for the year ended March 31, 2022 as considered in the consolidated financial statements, in respect of 1 associate (joint venture till February 14, 2022) located outside India whose financial information have not been audited by us. These financial information has been audited by other auditor whose report has been furnished to us by the Management, and our opinion on the consolidated financial statements insofar as it relates to the amounts and disclosures included in respect of this associate and our report in terms of sub-section (3) of Section 143 of the Act including report on other information insofar as it relates to the aforesaid associate, is based solely on the reports of the other auditors.
- We did not audit the financial statements of 1 subsidiary located in India, whose financial statements reflect total assets of ₹ 3.724.50 millions and net assets of ₹ 75.20 millions as at March 31, 2022, total revenue of ₹ 1,632,90 millions, total comprehensive income (comprising of loss and other comprehensive income) of ₹ (313.00) millions and net cash flows amounting to ₹ 47.10 millions for the year ended on that date, as considered in the consolidated financial statements. These financial statements have been audited by other auditor whose reports have been furnished to us by the Management, and our opinion on the consolidated financial statements. insofar as it relates to the amounts and disclosures included in respect of this subsidiary and our report in terms of sub-section (3) of Section 143 of the Act including report on Other Information insofar as it relates to the aforesaid subsidiary, is based solely on the reports of the other auditor.
- 19. The financial statements of 1 subsidiary located outside India, included in the consolidated financial statements, which constitute total assets of ₹ 3,037.35 millions and net assets of ₹ 105.33 millions as at March 31, 2022, total revenue of ₹ Nil, total comprehensive income (comprising of loss and other comprehensive income) of ₹ 3,173.80 millions and net cash inflows amounting to ₹ 1,226.12 millions for the year then ended, have been prepared in accordance with accounting principles generally accepted in its respective country and have been audited by other auditors under generally accepted auditing standards applicable in its respective country. The Holding Company's management has converted the financial statements of such subsidiary located outside India from the accounting principles generally accepted in its respective country, to the



ix (d)

accounting principles generally accepted in India. We have audited these conversion adjustments made by the Holding Company's management. Our opinion in so far as it relates to the balances and affairs of such subsidiary located outside India, including other information, is based on the report of other auditor and the conversion adjustments prepared by the management of the Holding Company and audited by us.

Our opinion on the consolidated financial statements, and our report on other legal and regulatory requirements below, is not modified in respect of the above matters with respect to our reliance on the work done, the reports of the other auditors and the financial information of

demerged business for the previous year certified by the Management.

REPORT ON OTHER LEGAL AND REGULATORY REQUIREMENTS

20. As required by paragraph 3(xxi) of the Companies (Auditor's Report) Order, 2020 ("CARO 2020"), issued by the Central Government of India in terms of sub-section (11) of Section 143 of the Act, we report that we as the auditors of below components of the Holding Company have given the following comments in their CARO 2020 report dated below on the standalone financial statements of components as reproduced below:17.

1) Welspun Metallics Limited, a subsidiary (CARO 2020 report dated May 20, 2022)

Paragraph No.	Comment in the respective CARO report reproduced below
xvii	The Company has incurred cash losses of ₹ 96.53 million in the financial year and of
	₹ 7.90 million in the immediately preceding financial period from July 31, 2020 (date of
	incorporation) to March 31, 2021.

2) Welspun DI Pipes Limited, a subsidiary (CARO 2020 report dated May 20, 2022)

Paragraph No.	Comment in the respective CARO report reproduced below
ix (d)	According to the information and explanations given to us, and the procedures performed by us, and on an overall examination of the financial statements of the Company, we report that the Company has used funds raised on short-term basis aggregating ₹ 63.01 million for long-term purposes.
xvii	The Company has incurred cash losses of $\ref{39.78}$ million in the financial year and of $\ref{5.53}$ million in the immediately preceding financial year.

3) Anjar TMT Steel Private Limited, a subsidiary (CARO 2020 report dated May 20, 2022)

Paragraph No. Comment in the respective CARO report reproduced below In our opinion, and according to the information and explanations given to us, the term ix (c) loans (i.e. including optionally convertible debentures and compulsorily convertible debenture, both issued on right basis) have been applied for the purposes for which they were obtained, except for the following case: **Nature of** Name **Amount** Purpose for which Remarks **Purpose** the fund of the diverted for which amount was utilised raised lender (₹ amount million) was sanctioned Optionally Welspun 22.00 Capitalisation Repayment of Short-None Convertible Steel Limited term loan i.e., Non-Debentures convertible debentures issued on private placement basis

included under 'Cash and cash equivalents' and 'Bank deposits with more than 12 months maturity' in the financial statements.

According to the information and explanations given to us, and the procedures performed by us, and on an overall examination of the financial statements of the Company, we report that the Company has used funds raised on short-term basis (i.e. Non-convertible debentures

issued on private placement basis) aggregating ₹ 22 million for long-term purposes.

Further, an amount of ₹ 38.65 million is pending for utilization as at March 31, 2022 and is

Paragraph No. Comment in the respective CARO report reproduced below Xvii The Company has incurred cash losses of ₹ 5.54 million in the current financial period April 23, 2021 to March 31, 2022. Further the company is incorporated in the current financial period April 23, 2021 to March 31, 2022, accordingly the question of us commenting on the cash losses incurred in preceding financial year does not arise.

4) Mahatva Plastic Product And Building Material Private Limited, a subsidiary (CARO 2020 report dated May 20, 2022

xvii The Company has incurred cash losses of ₹ 0.32 million in the current financial period August 13, 2021 to March 31, 2022. Further the company is incorporated in the current financial period August 13, 2021 to March 31, 2022, accordingly the question of us commenting on the cash losses incurred in preceding financial year does not arise.

5) Welspun wasco coating private limited, an associate (CARO 2020 report dated May 20, 2022)

Paragraph No.	Comment in the respective CARO report reproduced below
Xvii	The company has incurred cash losses of ₹ 22.82 million in the financial year & had not
	incurred cash losses in the immediately preceding financial year.

6) Welspun Specialty Solutions Limited, a subsidiary (CARO 2020 report dated May 23, 2022)

Paragraph No.	Comment in the respective CARO report reproduced below
xvii	Based on the examination of records, the Company has incurred cash losses in the financial
	year and in the immediately preceding financial year.

- 21. As required by Section 143(3) of the Act, we report, to the extent applicable, that:
 - (a) We have sought and obtained all the information and explanations which to the best of our knowledge and belief were necessary for the purposes of our audit of the aforesaid consolidated financial statements.
 - (b) In our opinion, proper books of account as required by law relating to preparation of the aforesaid consolidated financial statements have been kept so far as it appears from our examination of those books and the reports of the other auditors. (refer emphasis of matter paragraph 5 above)
 - (c) The consolidated balance sheet, the consolidated statement of profit and loss (including other comprehensive income), consolidated statement of changes in equity and the consolidated statement of cash flows dealt with by this report are in agreement with the relevant books of account and records maintained for the purpose of preparation of the consolidated financial statements.
 - (d) In our opinion, the aforesaid consolidated financial statements comply with the Accounting Standards specified under Section 133 of the Act.

- (e) On the basis of the written representations received from the directors of the Holding Company subsequent to March 31, 2022 taken on record by the Board of Directors of the Holding Company and the reports of the statutory auditors of its subsidiary companies, associate company and joint venture which are companies incorporated in India, none of the directors of the group companies, its associate company and joint venture which are companies incorporated in India is disqualified as on March 31, 2022, from being appointed as a director in terms of Section 164(2) of the Act.
- (f) With respect to the adequacy of internal financial controls with reference to financial statements of the Group and its associate companies and joint ventures and the operating effectiveness of such controls, refer to our separate report in Annexure A.
- (g) With respect to the other matters to be included in the Auditors' Report in accordance with Rule 11 of the Companies (Audit and Auditor's) Rules, 2014, as amended, in our opinion and to the best of our information and according to the explanations given to us:
 - The consolidated financial statements disclose the impact, if any, of pending



litigations on the consolidated financial position of the Group, its associate companies and joint ventures-refer note 45 to the consolidated financial statements.

- ii. The Group, its associate companies and joint ventures were not required to recognise a provision as at March 31, 2022, under the applicable law or accounting standards, as it does not have any material foreseeable losses on long-term contract. The Group, its associate companies and joint ventures did not have any long-term derivative contracts as at March 31, 2022...
- iii. There has been no delay in transferring amounts, required to be transferred, to the Investor Education and Protection Fund by the Holding Company. There were no amounts which were required to be transferred to the Investor Education and Protection Fund by the subsidiaries, associate and joint venture, which are companies incorporated in India, during the year ended March 31, 2022.
- (a) The respective Managements of the Company and its subsidiaries which are companies incorporated in India whose financial statements have been audited under the Act have represented to us and the other auditors of such subsidiaries respectively that, to the best of their knowledge and belief, other than as disclosed in the note 67 (vii) to the consolidated financial statements, no funds (which are material either individually or in the aggregate) have been advanced or loaned or invested (either from borrowed funds or share premium or any other sources or kind of funds) by the Company or any of such subsidiaries to or in any other person(s) or entity(ies), including foreign entities ("Intermediaries"), with the understanding, whether recorded in writing or otherwise, that the Intermediary shall, directly or indirectly, lend or invest in other

- persons or entities identified in any manner whatsoever by or on behalf of the Company or any of such subsidiaries ("Ultimate Beneficiaries") or provide any guarantee, security or the like on behalf of the Ultimate Beneficiaries.
- (b) The respective Managements of the Company and its subsidiaries which are companies incorporated in India whose financial statements have been audited under the Act have represented to us and the other auditors of such subsidiaries respectively that, to the best of their knowledge and belief, other than as disclosed in the note 67(vii) to the consolidated financial statements, no funds (which are material either individually or in the aggregate) have been received by the Company or any of such subsidiaries from any person(s) or entity(ies), including foreign entities ("Funding Parties"), with the understanding, whether recorded in writing or otherwise, that the Company or any of such shall, directly subsidiaries indirectly, lend or invest in other persons or entities identified in any manner whatsoever by or on behalf of the Funding Party ("Ultimate Beneficiaries") or provide any guarantee, security or the like on behalf of the Ultimate Beneficiaries.
- (c) Based on the audit procedures, that has been considered reasonable and appropriate in the circumstances, performed by us and those performed by the auditors of the subsidiaries which are companies incorporated in India whose financial statements have been audited under the Act, nothing has come to our or other auditor's notice that has caused us or the other auditors to believe that the representations under sub-clause (i) and (ii) of Rule 11(e) contain any material misstatement.

- v. The dividend declared and paid during the year by the Holding Company is in compliance with Section 123 of the Act. The subsidiary companies, associate company and joint venture, has not declared any dividend during the year.
- 22. The Group, its associate companies and joint venture have paid/ provided for managerial remuneration in accordance with the requisite approvals mandated by the provisions of Section 197 read with Schedule V to the Act

For Price Waterhouse Chartered Accountants LLP

Firm Registration Number: 012754N/N500016

Neeraj Sharma

Partner Membership No. 108391

UDIN: 22108391AJSIBM7617

Place: Mumbai Date: May 27, 2022



Annexure Ato Independent auditors' report

Referred to in paragraph 21(f) of the Independent auditors' report of even date to the members of Welspun Corp Limited on the consolidated financial statements for the year ended March 31, 2022

REPORT ON THE INTERNAL FINANCIAL CONTROLS WITH REFERENCE TO FINANCIAL STATEMENTS UNDER CLAUSE (I) OF SUBSECTION 3 OF SECTION 143 OF THE ACT

 In conjunction with our audit of the consolidated financial statements of the Holding Company as of and for the year ended March 31, 2022, we have audited the internal financial controls with reference to financial statements of Welspun Corp Limited (hereinafter referred to as the "Holding Company") and its subsidiary companies, its joint venture and associate, which are companies incorporated in India, as of that date.

MANAGEMENT'S RESPONSIBILITY FOR INTERNAL FINANCIAL CONTROLS

The respective Board of Directors of the Holding Company, its subsidiary companies, its joint venture and associate, which are companies incorporated in India, to whom reporting under clause (i) of sub section 3 of Section 143 of the Act in respect of the adequacy of the internal financial controls with reference to financial statements is applicable, are responsible for establishing and maintaining internal financial controls based on internal control over financial reporting criteria established by the Holding Company considering the essential components of internal control stated in the Guidance Note on Audit of Internal Financial Controls Over Financial Reporting issued by the Institute of Chartered Accountants of India (ICAI)". These responsibilities include the design, implementation and maintenance of adequate internal financial controls that were operating effectively for ensuring the orderly and efficient conduct of its business, including adherence to the respective company's policies, the safeguarding of its assets, the prevention and detection of frauds and errors, the accuracy and completeness of the accounting records, and the timely preparation of reliable financial information, as required under the Act.

AUDITORS' RESPONSIBILITY

3. Our responsibility is to express an opinion on the Holding Company's internal financial controls with reference to financial statements based on our audit. We conducted our audit in accordance with the Guidance Note on Audit of Internal Financial Controls Over Financial Reporting (the "Guidance Note") issued by the ICAI and the Standards on Auditing deemed to be prescribed under section 143(10) of the Companies Act, 2013, to the extent applicable to an audit of internal financial controls, both applicable to an audit of internal financial controls and both issued by the ICAI. Those Standards and the Guidance Note require that we comply with ethical requirements and plan and perform the audit to obtain reasonable assurance about whether adequate internal financial controls with reference to financial statements was established and maintained and if such controls operated effectively in all material respects.

- Our audit involves performing procedures to obtain audit evidence about the adequacy of the internal financial controls system with reference to financial statements and their operating effectiveness. Our audit of internal financial controls with reference to financial statements included obtaining an understanding of internal financial controls with reference to financial statements, assessing the risk that a material weakness exists, and testing and evaluating the design and operating effectiveness of internal control based on the assessed risk. The procedures selected depend on the auditors' judgement, including the assessment of the risks of material misstatement of the financial statements, whether due to fraud or error.
- 5. We believe that the audit evidence we have obtained and the audit evidence obtained by the other auditors in terms of their reports referred to in the Other Matters paragraph below is sufficient and appropriate to provide a basis for our audit opinion on the Holding Company's internal financial controls system with reference to consolidated financial statements.

MEANING OF INTERNAL FINANCIAL CONTROLS WITH REFERENCE TO FINANCIAL STATEMENTS

6. A company's internal financial control with reference to financial statements is a process designed to provide reasonable assurance regarding the reliability of financial reporting and the preparation of financial statements for external purposes in accordance with generally accepted accounting principles. A company's internal financial control with reference to financial statements includes those policies and procedures

that (1) pertain to the maintenance of records that, in reasonable detail, accurately and fairly reflect the transactions and dispositions of the assets of the company; (2) provide reasonable assurance that transactions are recorded as necessary to permit preparation of consolidated financial statements in accordance with generally accepted accounting principles, and that receipts and expenditures of the company are being made only in accordance with authorisations of management and directors of the company; and (3) provide reasonable assurance regarding prevention or timely detection of unauthorised acquisition, use, or disposition of the company's assets that could have a material effect on the consolidated financial statements.

INHERENT **LIMITATIONS** OF **INTERNAL** FINANCIAL CONTROLS WITH REFERENCE TO **FINANCIAL STATEMENTS**

Because of the inherent limitations of internal financial controls with reference to financial statements, including the possibility of collusion or improper management override of controls, material misstatements due to error or fraud may occur and not be detected. Also, projections of any evaluation of the internal financial controls with reference to financial statements to future periods are subject to the risk that the internal financial control with reference to financial statements may become inadequate because of changes in conditions, or that the degree of compliance with the policies or procedures may deteriorate.

OPINION

In our opinion, the Holding Company, its subsidiary companies, its joint venture and associate, which are companies incorporated in India, have, in all material respects, an adequate internal financial controls system with reference to financial statements and such internal financial controls with reference to financial statements were operating effectively as at March 31, 2022, based on the internal control over financial reporting criteria established by the Holding Company considering the essential components of internal control stated in the Guidance Note on Audit of Internal Financial Controls Over Financial Reporting issued by the Institute of Chartered Accountants of India.

OTHER MATTER

Our aforesaid reports under Section 143(3) (i) of the Act on the adequacy and operating effectiveness of the internal financial controls with reference to financial statements insofar as it relates to one subsidiary company and one associate, which are companies incorporated in India, is based on the corresponding reports of the auditors of such companies incorporated in India. Our opinion is not modified in respect of this matter.

For Price Waterhouse Chartered Accountants LLP Firm Registration Number: 012754N/N500016

Neeraj Sharma

Partner

Place: Mumbai Membership No. 108391 UDIN: 22108391AJSIBM7617 Date: May 27, 2022



Consolidated Balance Sheet

as at March 31, 2022

(All amounts in Rupees (Rs.) million, unless otherwise stated)

	Notes	As at March 31, 2022	As at March 31, 2021
SSETS		March 51, 2022	March 51, 2021
Non-current assets			
Property, plant and equipment	3(a)	19,395.38	20,812.93
Capital work-in-progress	3(a)	12,603.68	1,472.28
Right-of-use asset	3(b)	1,288.65	1,502.35
Investment property	4	156.42 3.431.24	149.55
Goodwill on consolidation Intangible assets	<u>5</u> 5	<u> </u>	3,431.24 94.34
Intangible assets Intangible assets under development	5	9.02	94.34
Financial assets		3.02	
Investments	7(a)	3,870.61	806.72
Investments accounted for using the equity method	6	4,264.79	4,808.67
Loans	8(a)	<u>-</u>	-
Other financial assets	9(a)	884.10	237.74
Deferred tax assets (net)	10	0.34	0.64
Other non-current assets	11(a)	2,561.76	880.29
Total non-current assets Current assets		48,526.67	34,196.75
Inventories	12	10,194.55	12,129.90
Financial assets	12	10,134.33	12,123.30
Investments	7(b)	14,931.81	11,510.67
Trade receivables	13	8,125.55	6,688.04
Cash and cash equivalents	14	6,402.14	1,698.00
Bank balances other than cash and cash equivalents	15	612.72	890.92
Loans	8(b)	2.98	12.68
Other financial assets	9(b)	1,158.91 22.05	8,664.74
Current tax assets (net) Other current assets	16 11(b)	1,695.95	4.43
Assets held for sale	17	15.32	1,121.29
Total current assets	17	43,161.98	42,720.67
Total Assets		91,688.65	76,917.42
QUITY AND LIABILITIES			,
Equity			
Equity share capital	18(a)	1,304.75	1,304.43
Other equity	10/1	41.151.05	70.005.51
Reserves and surplus	18(b)	41,151.95 1,826.41	38,085.51
Other reserves Share application money pending allotment	18(c) 18(d)	1,020.41	1,431.09 6.50
Equity attributable to owners of welspun corp limited	10(U)	44,283.11	40,827.53
Non- Controlling interests		992.28	1267.62
Total equity		45,275.39	42,095.15
LIABILITIES			,
Non-current liabilities			
Financial liabilities	10/	1400400	F 000 F0
Borrowings	19(a)	14,294.20	5,899.52
Lease liabilities Other financial liabilities	3(b) 20(a)	188.96 224.68	405.73 3,696.70
Provisions	21(a)	558.46	728.40
Deferred tax liabilities (net)	22	1,384.05	1,505.31
Government grants	23	703.56	908.32
Other non-current liabilities	24(a)	_	20.10
Total non-current liabilities		17,353.91	13,164.08
Current liabilities			
Financial liabilities	10(1)	5.000.10	7 707 00
Borrowings Lease liabilities	19(b)	5,920.18	3,727.88
Trade payables	3(b)	165.83	176.89
- total outstanding dues of micro and small enterprises	25	30.91	75.21
- total outstanding dues of creditors other than micro	25	9,809.25	7,093.83
& small enterprises	20	3,003.23	7,000.00
Other financial liabilities	20(b)	3.104.56	1,525.47
Provisions	21(b)	316.20	323.10
Government grants	23	204.76	204.76
Current tax liabilities (net)	26	5,893.82	5,071.84
Other current liabilities	24(b)	3,613.84	3,459.21
Total current liabilities		29,059.35	21,658.19
Total liabilities Total equity and liabilities		46,413.26	34,822.27
ne above consolidated balance sheet should be read in conjunction with the		91,688.65	76,917.42

The above consolidated balance sheet should be read in conjunction with the accompanying notes.

This is the consolidated balance sheet referred to in our report of even date.

For Price Waterhouse Chartered Accountants LLP

Firm Registration No: 012754N / N500016

Neeraj Sharma

Partner Membership No.108391

Place: Mumbai Date: May 27, 2022

For and on behalf of Board

B.K.Goenka Chairman DIN No.00270175

Percy Birdy Chief Financial Officer

Place: Mumbai Date: May 27, 2022

Vipul Mathur

Managing Director and Chief Executive Officer DIN - 07990476

Pradeep Joshi

Company Secretary FCS-4959

Consolidated Statement of Profit and Loss

(All amounts in Rupees (Rs.) million, unless otherwise stated)

	Notes	Year ended March 31, 2022	Year ended March 31, 2021
Continuing operations		<u> </u>	
Revenue from operations	27	65,051.11	71,525.63
Other income	28	5,512.21	3,568.28
Total income Expenses		70,563.32	75,093.91
Cost of materials consumed	29	41.674.94	36,920.15
Purchases of stock-in-trade	30	1,376.04	5.519.58
Changes in inventories of work-in-progress and finished goods	31	4.529.53	5,154.87
Employee benefit expense	32	3,834.81	4,544.57
Depreciation and amortisation expense	33	2,547.54	2,464.69
Other expenses	34	8,918.94	11,435.64
Finance costs	35	1,018.85	849.48
Total expenses		63,900.65	66,888.98
Profit before share of gain/ (loss) of joint ventures accounted for using the equity method and tax	F4()	6,662.67	8,204.93
Share of gain of joint ventures accounted for using the equity method (net)	51(c)_	(57.20)	1,349.20
Profit before befor exceptional items and tax from continuing operations	67	6,605.47	9,554.13
Profit / (Loss) from exceptional items Profit before tax from continuing operations	63	6,605.47	1,376.14 10,930.27
Income tax expense	36	6,605.47	10,930.27
Current tax	30	2,297.10	3,938.77
Deferred tax		(133.18)	(1,385.36)
Total income tax expense		2,163.92	2,553.41
Profit from continuing operations Discontinued operations		4,441.55	8,376.86
Loss before tax from discontinued operation	54		(143.64)
Tax credit from discontinued operations	36		(33.26)
Loss from discontinued operation	30	-	(110.38)
Profit for the year (A)		4,441.55	8,266.48
Other comprehensive income		-,	-,
Items that may be reclassified to profit or loss			
Gains/ (loss) on cash flow hedges (net)		(153.62)	42.44
Income tax relating to this item		33.35	(17.89)
Exchange differences on translation of foreign operations (including non-controlling interests)		512.49	(339.10)
		392.22	(314.55)
Items that will not be reclassified to profit or loss		24.41	10 F2
Remeasurements of post employment benefit obligations Income tax relating to this item		(6.50)	19.52 (5.81)
Share of other comprehensive income of joint ventures accounted for using the equity		(4.82)	(10.06)
method			
Other comprehensive income for the year not of tay (D)		13.09 405.31	3.65
Other comprehensive income for the year, net of tax (B) Total comprehensive income for the year (A+B)		4,846.86	(310.90) 7,955.58
Profit/ (loss) is attributable to:		4,040.00	7,333.36
Owners of Welspun Corp Limited		4,388.00	7,675.83
Non-controlling interests		53.55	590.65
		4,441.55	8,266.48
Other comprehensive income is attributable to:			
Owners of Welspun Corp Limited		392.28	(301.23)
Non-controlling interests		13.03	(9.67)
	_	405.31	(310.90)
Total comprehensive income is attributable to:		4.700.20	7.374.60
Owners of Welspun Corp Limited Non-controlling interests		4,780.28 66.58	7,374.60 580.98
Non-controlling interests	_	4,846.86	7,955.58
Earnings per equity share for (loss)/ profit from continuing operation attributable to	61	4,040.00	7,333.30
owners of Welspun Corp Limited:		10.00	20.04
Basic earnings per share (in Rupees) Diluted earnings per share (in Rupees)		16.82 16.77	29.84 29.76
Loss per equity share for (loss) from discontinued operation attributable to owners of	61	10.77	29.76
Welspun Corp Limited:			(0.42)
Basic loss per share (in Rupees) Diluted loss per share (in Rupees)		<u> </u>	(0.42)
Earnings per equity share for (loss)/ profit from continuing and discontinued operation	61	-	(0.42)
attributable to owners of Welspun Corp Limited:	UI		
Basic earnings per share (in Rupees)		16.82	29.42
Diluted earnings per share (in Rupees) The above consolidated statement of profit and loss should be read in conjugation with the		16.77	29.34

The above consolidated statement of profit and loss should be read in conjunction with the accompanying notes.

This is the consolidated statement of profit and loss referred to in our report of even date. For Price Waterhouse Chartered Accountants LLP

For and on behalf of Board

Firm Registration No: 012754N / N500016

B.K.Goenka Chairman DIN No.00270175

Managing Director and Chief Executive Officer DIN - 07990476

Neeraj Sharma

Partner Membership No.108391

Place: Mumbai Date: May 27, 2022 Percy Birdy Chief Financial Officer

Place: Mumbai Date: May 27, 2022

Pradeep Joshi Company Secretary FCS-4959

Vipul Mathur



Consolidated Statement of Cash Flows

(All amounts in Rupees (Rs.) million, unless otherwise stated)

		Year ended March 31, 2022	Year ended March 31, 2021
۹)	Cash flow from operating activities		
	Profit/ (loss) before tax		
	Continuing operations	6,605.47	10,930.28
	Discontinued operations	-	(143.64)
	Profit before tax	6,605.47	10,786.64
	Adjustments for:		
	Depreciation and amortisation expense	2,547.54	2,464.69
	Employee share-based expense	6.10	21.39
	Gain on sale/redemption of		
	Current investments	(57.74)	(494.68)
	Non-current investment	(3,590.15)	(1.60)
	(Gain)/ loss on sale / discarding of property, plant and equipment (net)	70.02	(552.57)
	Loss/ (Gain) on sale of disposal groups classified as held for sale	-	32.44
	Reversal of Impairment loss on disposal group	-	(51.90)
	Share of gain of joint ventures accounted for using the equity method (net)	57.20	(1,349.20)
	Fair valuation (gain)/ loss on investment (net)	150.46	(1,464.81)
	Allowance for doubtful debts (net)	(99.23)	121.75
	Bad debts expense	-	244.63
	Write back of Preference Share Liability (Exceptional Item)	-	(1,272.60)
	Provision for obsolescence of inventory	-	(2.40)
	Provision for gratuity and compensated abscenses	-	4.80
	Provision for litigation, disputes and other matters (net)	5.80	(3.48)
	Provision for doubtful advances written back	-	(55.90)
	Liabilities/ provisions no longer required written back	(36.13)	(113.45)
	Dividend income	(0.95)	-
	Interest income and commission income	(1,570.25)	(603.92)
	Interest expenses	795.68	571.64
	Unrealised net exchange differences	67.17	(131.67)
	Operating profit before changes in operating assets and liabilities	4,950.99	8,149.80
	Changes in operating assets and liabilities (bracket figures represents increase in asset and decrease in liabilities)		
	Movement in other non-current financial assets	(640.14)	(0.15)
	Movement in other non-current assets	(1,460.65)	0.09
	Movement in inventories	1,935.35	12,350.56
	Movement in trade receivables	(1,384.79)	6,094.51
	Movement in other current financial assets	(633.41)	(33.25)
	Movement in other current assets	(566.54)	408.92
	Movement in other non-current financial liabilities	43.11	(23.55)
	Movement in trade payables	2,700.25	(9,582.68)
	Movement in other non-current liabilities	(20.10)	20.10
	Movement in other current financial liabilities	(1,008.87)	508.60
	Movement in other current liabilities	154.63	(8,208.65)
	Movement in provisions	(166.93)	(10.62)
	Movement in government grants	(204.76)	(319.54)
	Total changes in operating assets and liabilities	(1,252.85)	1,204.34
	Cash flow from operations	3,698.14	9,354.14
	Income taxes paid (net of refund received)	(1,512.99)	(1,609.29)
	Net cash from operating activities (A)	2,185.15	7,744.85

Consolidated Statement of Cash Flows

(All amounts in Rupees (Rs.) million, unless otherwise stated)

		Year ended March 31, 2022	Year ended March 31, 2021
B)	Cash flow used in investing activities		
	Payments for property, plant and equipment, investment property and intangible assets (including Capital work-in-progress and Intangible assets under development)	(9,791.32)	(3,193.48)
	Proceeds from property, plant and equipment and investment property	37.62	631.39
	Proceeds from disposal of assets of disposal group	8,059.54	-
	Proceeds from sales/ redemption of long term investments	4,999.62	208.47
	Purchase of long term investments	(3,869.37)	(235.19)
	Purchase of current investments	(162,780.89)	(105,127.25)
	Proceeds from sales/ redemption of current investments	159,399.99	98,523.45
	Proceeds from maturity of fixed deposit (net)	274.07	61.77
	Interest and commission received	1,569.20	375.99
	Dividend received	0.95	-
	Loan repaid by others (net)	0.29	110.69
	Loan given to joint venture	9.41	(12.34)
	Repayment of loans by joint venture	-	204.30
	Net cash used in investing activities (B)	(2,090.89)	(8,452.20)
C)	Cash flow from/ (used in) financing activities		
	Proceeds from Share application money pending allotment	(0.50)	6.50
	Payment of dividends to non-controlling interests	(345.00)	-
	Proceeds from long term borrowings	9,975.63	4,044.68
	Repayment of long term borrowings	(6,812.87)	(4,634.97)
	Proceeds from short term borrowings	20,393.02	4,742.90
	Repayment of short term borrowings	(16,488.62)	(5,255.03)
	Interest paid	(735.45)	(532.07)
	Dividend paid	(1,302.65)	(129.00)
	Principal elements of lease payments	(156.61)	(224.18)
	Net cash from/ (used in) financing activities (C)	4,526.95	(1,981.17)
	Net decrease in cash and cash equivalents (A+B+C)	4,621.21	(2,688.52)
	Cash and cash equivalents at the beginning of the financial year	1,698.00	4,411.10
	(Loss)/ gain on exchange rate changes on cash and cash equivalents	82.92	(24.58)
	Cash and cash equivalents at the end of year	6,402.13	1,698.00

The above consolidated statement of cash flow should be read in conjunction with the accompanying notes.

This is the consolidated statement of cash flow referred to in our report of even date.

For Price Waterhouse Chartered Accountants LLP

Firm Registration No: 012754N / N500016

Neeraj Sharma

Partner Membership No.108391

Place: Mumbai Date: May 27, 2022

For and on behalf of Board

B.K.Goenka Chairman DIN No.00270175

Percy Birdy Chief Financial Officer

Place: Mumbai Date: May 27, 2022

Vipul Mathur

Managing Director and Chief Executive Officer DIN - 07990476

Pradeep Joshi

Company Secretary FCS-4959



Consolidated Statement of Changes in Equity

(All amounts in Rupees (Rs.) million, unless otherwise stated)

A. EQUITY SHARE CAPITAL

Particulars	Notes	Amount
Balance as at April 01, 2020		1,304.43
Changes in equity share capital during the year	18(a)	1
Balance as at March 31, 2021		1,304.43
Changes in equity share capital during the year	18(a)	0.32
Balance as at March 31, 2022		1,304.75

B. OTHER EQUITY [REFER NOTE 18(B) AND (C)]

					Attail	Lotimil and analysis to success of olderindinate	and and of	limiton				NO.	Chada	Total
					Attributable	to owners of	weispaii corp	manue				-IION	olidre :	loral :
				Reserve	Reserves and surplus				Other reserves	serves	Total	controlling interests	application money	other equity
	Canital	Securities	Debenture	General	Fourity	Canital	Fauity	Detained	Cach flow	Foreign	equity		pending	
	reserve	premium	redemption	reserve	settled	redemption	component	earnings	hedging	currency			allotment	
			reserve		share based payments	reserve	of borrowings		reserve	translation reserve				
Balance as at April 01, 2020	154.71	7,183.71	505.84	621.73	106.72	21.78		20,531.19	(81.37)	1,788.79	30,833.10	141.18		30,974.28
Addition pursuant to		2,869.13	1		1	1	1	(2,885.78)			1,332.37	545.46		1,877.83
business combination (refer	1,349.02													
note 56)														
Loss for the year	1	1	1	1	1	1	1	7,675.83	1	1	7,675.83	590.62	1	8,266.48
Other comprehensive income	ı	ı	ı	ı	ı	1	1	6.30	25.07	(332.60)	(301.23)	(6.67)	ı	(310.90)
Total comprehensive income								7,682.13	25.07	(332.60)	7,374.60	580.98		7,955.58
for the year														
Movement in general reserve	1	ı	•	370.84	•		•	1	1		370.84		ı	370.84
Movement in debenture		1	(370.84)		1	1	1	1	1	1	(370.84)	1	1	(370.84)
redemption reserve														
Hedging loss transferred to		1	1		1	ı	ı	1	31.20	1	31.20	ı	ı	31.20
inventory														
Transactions with owners in														1
their capacity as owners:														
Share application money	1	1	1	1	1	1	1	1	1	1	1	1	6.50	6.50
pending allotment														
Employee share-based		1	1		21.43	1	1	1	1	1	21.43	1	1	21.43
expenses														
Employee share-based	•	1	1	1.87	(5.59)	1	1	1	1	1	(3.72)	1	ı	(3.72)
options lapsed														
Options exercised		2.75	1	•	1		•	1	1	1	2.75	•		2.75
Equity Component of	1	1	1	1	1	1	55.31	1	1	1	55.31	1	1	55.31
Borrowing														
Dividends paid	1	1	•	1	1	•	•	(130.44)	•	1	(130.44)	•		(130.44)
Balance as at March 31, 2021	1,503.73	10,055.59	135.00	994.44	122.56	21.78	55.31	25,197.10	(25.10)	1,456.19	39,516.60	1,267.62	6.50	40,790.72
Profit for the year	1	1	•	1	1			4,388.00	1	1	4,388.00	53.55		4,441.55
Other comprehensive income		1	1		1	1	1	9.70	(120.27)	498.96	392.28	13.03		405.31
Total comprehensive income							•	4,397.70	(120.27)	498.96	4,776.39	66.58		4,846.86
for the year														

Consolidated Statement of Changes in Equity

(All amounts in Rupees (Rs.) million, unless otherwise stated)

					Attributable to owners of welspun corp limited	to owners or	weisbun corp	Imited				-uoN	Share	Total
				Reserv	Reserves and surplus				Other reserves	serves	Total	controlling interests	application money	other equity
	Capital reserve	Securities premium	Debenture redemption reserve	General	Equity settled share based payments	Capital redemption reserve	Equity component of borrowings	Retained earnings	Cash flow hedging reserve	Foreign currency translation reserve	edair		allotment	
Movement in general reserve	'	1	1	45.00	'	1	'	'		,	45.00	'	1	45.00
Movement in debenture		1	(45.00)	1	1	1	1	1	1	1	(45.00)	1	1	(45.00)
redemption reserve														
Movement in Equity				55.31			(55.31)	1	1		ı	1	1	
component of borrowings														
Hedging loss transferred to	•	1	1		1	1	1	1	16.63	1	16.63	1	1	16.63
inventory														
Transactions with owners in														
their capacity as owners:														
Share application money	1	1	ı	'	1	1	ı	ı	ı	1	1	ı	(6.50)	(6.50)
pending allotment														
Share issue expenses during	1	1	1	1		1	1	(34.82)	1	1	(34.82)			(34.82)
Time period					010						0,0			010
expenses				1	0.0						0.10			0.0
Employee share-based		1	1	7.80	(7.80)		1		1	1		1	1	
options lapsed														
Options exercised	1	22.28	1		(20.07)	1	1	1	1	1	2.21	1		2.21
Dividends paid	1	1	1	1	1	1	1	(1,304.75)	1	1	(1,304.75)	(341.92)	1	(1,646.67)
Balance as at March 31, 2022 1,503.73	1,503.73	10,077.87	90.00	90.00 1,102.55	100.79	21.78		28,256.89	(128.74)	1,955.15	42,978.36	992.28		43,974.53

This is the consolidated statement of changes in equity referred to in our report of even date. For Price Waterhouse Chartered Accountants LLP

Firm Registration No: 012754N / N500016

Percy Birdy Chief Financial Officer **B.K.Goenka** Chairman DIN No.00270175 Neeraj Sharma

Place: Mumbai Date: May 27, 2022

Membership No.108391

Partner

Pradeep Joshi Company Secretary FCS-4959

Managing Director and Chief Executive Officer DIN - 07990476

Vipul Mathur

Place: Mumbai Date: May 27, 2022



Notes annexed to and forming part of the consolidated balance sheet as at March 31, 2022 and the consolidated statement of profit and loss for the year ended March 31, 2022

(All amounts in Rupees (Rs.) million, unless otherwise stated)

GENERAL INFORMATION

Welspun Corp Limited (hereinafter referred to as "WCL" or the "Company") and its subsidiaries (hereinafter referred to as the "Group") are engaged in the business of Production and Coating of High Grade Submerged Arc Welded Pipes, Hot Rolled Steel Plates and Coils.

The Company is a public limited company which is listed on the Bombay Stock Exchange (BSE) and the National Stock Exchange (NSE) and is incorporated and domiciled in India. The address of its registered office is "Welspun City", Village Versamedi, Tal. Anjar, Dist Kutch, Gujarat - 370110, India.

These consolidated financial statements were approved for issue by the Board of Directors on May 27, 2022.

NOTE 1: SIGNIFICANT ACCOUNTING POLICIES

This note provides a list of the significant accounting policies adopted in the preparation of these consolidated financial statements. These policies have been consistently applied to all the years presented, unless otherwise stated. The Consolidated Financial Statements ("consolidated financial statements") of the "financial statements") relate to the Group and its interest in joint ventures.

1.1 BASIS OF PREPARATION OF FINANCIAL STATEMENTS

a) Compliance with Ind AS

The consolidated financial statements comply in all material aspects with Indian Accounting Standards (Ind AS) notified under Section 133 of the Companies Act, 2013 (the Act) [Companies (Indian Accounting Standards) Rules, 2015], as amended, and other relevant provisions of the Act.

b) Historical cost convention

The financial statements have been prepared on the accrual and going concern basis. The financial statements have been prepared on a historical cost basis, except for the following items:

Items	Measurement basis
Certain financial assets and liabilities (including derivatives instruments)	Fair Value
Assets or disposal groups classified as held for sale	Fair value less cost to sell
Share based payments	Fair Value
Net defined benefit (asset)/ liability	Fair Value of plan assets less present value of defined benefit obligations

c) Current and non-current classification

All assets and liabilities have been classified as current or non-current as per the Group's normal operating cycle (i.e. 12 months) and other criteria set out in Schedule III (Division II) to the Act.

d) Recent Accounting Pronouncements

New and amended standards adopted by the Group

The Group, it's joint ventures and associates has applied the following amendments to Ind AS for the first time for their annual reporting period commencing 1 April 2021:

- Extension of COVID-19 related concessions – amendments to Ind AS 116
- Interest rate benchmark reform amendments to Ind AS 109, Financial Instruments, Ind AS 107, Financial Instruments: Disclosures, Ind AS 104, Insurance Contracts and Ind AS 116, Leases.

The amendments listed above did not have any impact on the amounts recognised in prior periods and are not expected to significantly affect the current or future periods.

ii. New amendments issued but not effective

The Ministry of Corporate Affairs has vide notification dated 23 March 2022 notified Companies (Indian Accounting Standards) Amendment Rules, 2022 which amends certain accounting standards, and are effective 1 April 2022. These amendments are not expected to have a material impact on the group in the current or future reporting periods and on foreseeable future transactions.

Below is a summary of such amendments:

Title	Key requirements
Ind AS 16, Property, Plant and Equipment	Proceeds before intended use of property, plant and equipment The amendment clarifies that an entity shall deduct from the cost of an item of property, plant and equipment any proceeds received from selling items produced while the entity is preparing the asset for its intended use (for example, the proceeds from selling samples produced when testing a machine to see if it is functioning properly)

Notes annexed to and forming part of the consolidated balance sheet as at March 31, 2022 and the consolidated statement of profit and loss for the year ended March 31, 2022

(All amounts in Rupees (Rs.) million, unless otherwise stated)

Title	Key requirements
Ind AS 37, Provisions, Contingent Liabilities and Contingent Assets	Onerous Contracts - Cost of fulfilling a contract The amendment explains that the cost of fulfilling a contract comprises: the incremental costs of fulfilling that contract and an allocation of other costs that relate directly to fulfilling contracts
Ind AS 103, Business combinations	References to the conceptual framework The amendment adds a new exception in Ind AS 103 for liabilities and contingent liabilities.
Ind AS 109, Financial Instruments	Fees included in the 10% test for derecognition of financial liabilities. The amendment clarifies which fees an entity includes when it applies the '10%' test in assessing whether to derecognise a financial liability. An entity includes only fees paid or received between the entity (the borrower) and the lender, including fees paid or received by either the entity or the lender on the other's behalf.
Ind AS 101, First time adoption	Subsidiary as a first-time adopter Simplifies the application of Ind AS 101 by a subsidiary that becomes a first-time adopter after its parent in relation to the measurement of cumulative translation differences.

iii. Reclassification consequent to amendment to Schedule III

The Ministry of Corporate Affairs amended the Schedule III to the Companies Act, 2013 on 24 March 2021 to increase the and provide additional transparency disclosures to users of financial statements. These amendments are effective from 1 April 2021. Consequent to above, the group has changed the classification/presentation of (i) current maturities of long-term borrowings (ii) security deposits, in the current year. The current maturities of long-term borrowings (including interest accrued) has now been included in the "Current borrowings"

line item. Previously, current maturities of long-term borrowings and interest accrued were included in 'other financial liabilities' line item. Further, security deposits (which meet the definition of a financial asset as per Ind AS 32) have been included in 'other financial assets' line item. Previously, these deposits were included in 'loans' line item. The group has reclassified comparative amounts to conform with current year presentation as per the requirements of Ind AS 1. Refer note no 56 of consolidated financial statements.

1.2 PRINCIPLES OF CONSOLIDATION AND EQUITY ACCOUNTING

a) Subsidiaries

Subsidiaries are all entities over which the Group has control. The Group controls an entity when the Group is exposed to, or has rights to, variable returns from its involvement with the entity and has the ability to affect those returns through its power to direct the relevant activities of the entity. In assessing control, potential voting rights that currently are exercisable are taken into account. The Group re-assesses whether or not it controls an investee if facts and circumstances indicate that there are changes to one or more of the three elements of control.

Subsidiaries are fully consolidated from the date on which control is transferred to the Group. They are deconsolidated from the date that control ceases.

The acquisition method of accounting is used to account for business combinations by the Group.

The Group combines the financial statements of the parent and its subsidiaries line by line adding together like items of assets, liabilities, equity, income and expenses. Intercompany transactions, balances and unrealised gains on transactions between Group companies are eliminated. Unrealised losses are also eliminated unless the transaction provides evidence of an impairment of the transferred asset. Accounting policies of subsidiaries have been changed where necessary to ensure consistency with the policies adopted by the Group.

Non-controlling interests in the results and equity of subsidiaries are shown separately in the consolidated statement of profit and loss, consolidated statement of changes in equity and balance sheet respectively.



Notes annexed to and forming part of the consolidated balance sheet as at March 31, 2022 and the consolidated statement of profit and loss for the year ended March 31, 2022

(All amounts in Rupees (Rs.) million, unless otherwise stated)

The financial statements of the subsidiaries used in consolidation are drawn up to the same reporting date as that of the Company.

For list of subsidiaries consolidated, refer table below:

Name of the Subsidiaries	Country of	Extent of	Holding
	Incorporation	As at March 31, 2022	As at March 31, 2021
Direct Subsidiaries			
Welspun Pipes Inc.	USA	100%	100%
Welspun Tradings Limited	India	100%	100%
Welspun Mauritius Holdings Limited	Mauritius	89.98%	89.98%
Welspun DI Pipes Limited	India	100%	100%
Welspun Metallics Limited	India	100%	100%
Mahatva Plastic Products and Building Materials Private Limited (w.e.f. November 26, 2021)	India	100%	-
Anjar TMT Steel Private Limited (Refer note 56)	India	100%	-
Welspun Specialty Solutions Limited (Refer note 56)	India	50.03%	50.03%
Indirect Subsidiaries			
Held through Welspun Pipes Inc.			
Welspun Tubular LLC	USA	100%	100%
Welspun Global Trade LLC	USA	100%	100%

b) Joint arrangements

Under Ind AS 111 Joint Arrangements, investments in joint arrangements are classified as either joint operations or joint ventures. The classification depends on the contractual rights and obligations of each investor, rather than the legal structure of the joint arrangement. The Company has three joint ventures.

For list of Joint ventures consolidated, refer table below:

Name of the Joint ventures	Country of	Extent of	Holding
	Incorporation	As at March 31, 2022	As at March 31, 2021
Welspun Wasco Coatings Private Limited	India	51%	51%
East Pipes Integrated Company for Industry, Kingdom of Saudi Arabia (formerly known as Welspun Middle East Pipes Company) (Joint venture till February 13, 2022)	Kingdom of Saudi Arabia	-	50.01%

For list of Associates consolidated, refer table below:

Name of the Associates	Country of	Extent of	Holding
	Incorporation	As at March 31, 2022	As at March 31, 2021
East Pipes Integrated Company for Industry (EPIC) (Formerly known as Welspun Middle East Pipes LLC) (Associate company w.e.f. February 14, 2022)	India	35.01%	-
Welspun Captive Power Generation Limited (Associate, w.e.f March 15, 2022) (Refer note 56)	India	22.70%	-

Notes annexed to and forming part of the consolidated balance sheet as at March 31, 2022 and the consolidated statement of profit and loss for the year ended March 31, 2022

(All amounts in Rupees (Rs.) million, unless otherwise stated)

Joint ventures

A joint venture is a type of joint arrangement whereby the parties that have joint control of the arrangement have rights to the net assets of the joint venture. Joint control is the contractually agreed sharing of control of an arrangement, which exists only when decisions about the relevant activities require unanimous consent of the parties sharing control. The financial statements of the joint venture are prepared for the same reporting period as the Group.

Interests in joint ventures are accounted for using the equity method (refer below), after initially being recognised at cost in the consolidated balance sheet.

c) Equity method

Under the equity method of accounting, the investments are initially recognised at cost and adjusted thereafter to recognise the Group's share of the post-acquisition profits or losses of the investee in profit and loss, and the Group's share of other comprehensive income of the investee in other comprehensive income. Dividends received or receivable from joint ventures are recognised as a reduction in the carrying amount of the investment.

When the Group's share of losses in an equity-accounted investment equals or exceeds its interest in the entity, including any other unsecured long-term receivables, the Group does not recognise further losses, unless it has incurred obligations or made payments on behalf of the other entity.

The statement of profit and loss reflects the Group's share of the results of operations of the joint venture. Any change in OCI of those investees is presented as part of the Group's OCI. In addition, when there has been a change recognised directly in the equity of the joint venture, the Group recognises its share of any changes, when applicable, in the statement of changes in equity.

Unrealised gains on transactions between the Group and its joint ventures are eliminated to the extent of the Group's interest in these entities. Unrealised losses are also eliminated unless the transaction provides evidence of an impairment of the asset transferred. Accounting policies of equity accounted investees have been changed

where necessary to ensure consistency with the policies adopted by the Group.

The carrying amounts of equity accounted investments are tested for impairment.

d) Change in Ownership Interest

The Group treats transactions with non-controlling interests that do not result in a loss of control as transactions with equity owners of the Group. A change in ownership interest results in an adjustment between the carrying amounts of the controlling and non-controlling interests to reflect their relative interests in the subsidiary. Any difference between the amount of the adjustment to non-controlling interests and any consideration paid or received is recognised within equity.

When the Group ceases to consolidate or equity account for an investment because of a loss of control, joint control, and any retained interest in the entity is remeasured to its fair value with the change in carrying amount recognised in profit or loss. This fair value becomes the initial carrying amount for the purposes of subsequently accounting for the retained interest as a joint venture or financial asset. In addition, any amounts previously recognised in other comprehensive income in respect of that entity are accounted for as if the Group had directly disposed of the related assets or liabilities. This may mean that amounts previously recognised in other comprehensive income are reclassified to profit or loss.

If the ownership interest in a joint venture is reduced but joint control is retained, only a proportionate share of the amounts previously recognised in other comprehensive income are reclassified to profit or loss where appropriate.

1.3 FOREIGN CURRENCY TRANSLATIONS

a) Functional and presentation currency

Items included in the financial statements of each of the Group's entities are measured using the currency of the primary economic environment in which the entity operates (the "functional currency"). The consolidated financial statements are presented in Indian rupee (INR), which is Group's functional and presentation currency.

b) Transactions and balances

Foreign currency transactions are translated into the functional currency using the exchange rates



Notes annexed to and forming part of the consolidated balance sheet as at March 31, 2022 and the consolidated statement of profit and loss for the year ended March 31, 2022

(All amounts in Rupees (Rs.) million, unless otherwise stated)

at the dates of the transactions. Foreign exchange gains and losses resulting from the settlement of such transactions and from the translation of monetary assets and liabilities denominated in foreign currencies at year end exchange rates are generally recognised in profit or loss.

Foreign exchange differences regarded as an adjustment to borrowing costs are presented in the statement of profit and loss, within finance costs. All other foreign exchange gains and losses are presented in the statement of profit and loss on a net basis within other expenses or other income, as applicable.

Non-monetary items that are measured in terms of historical cost in a foreign currency are translated using the exchange rates at the date of initial transaction.

Non-monetary items that are measured at fair value in a foreign currency are translated using the exchange rates at the date when the fair value was determined. Translation differences on assets and liabilities carried at fair value are reported as part of the fair value gain or loss.

Translation differences on assets and liabilities carried at fair value are reported as part of the fair value gain or loss. For example: translation differences on non-monetary assets and liabilities such as equity instruments held at fair value through profit or loss are recognised in profit or loss as part of the fair value gain or loss and translation differences on non-monetary assets such as equity investments classified as FVOCI are recognised in other comprehensive income.

The Group has elected to apply the exemption from the transition date i.e. April 01, 2015 in respect of accounting policy followed for long term foreign currency monetary items. Accordingly, long term foreign currency monetary items in the financial statements have been accounted in accordance with the policy adopted under previous GAAP as given below:

- Foreign exchange differences on account of depreciable assets are adjusted in the cost of depreciable assets and depreciated over the balance life of the assets.
- In other cases, foreign exchange differences are accumulated in "Foreign Currency

Monetary Item Translation Difference Account" and amortised over the balance period of such long term assets/liabilities.

c) Group companies

The results and financial position of foreign operations that have a functional currency different from the presentation currency are translated into the presentation currency as follows:

- assets and liabilities are translated at the closing rate at the date of that balance sheet;
- income and expenses are translated at exchange rates prevailing at the dates of transactions. For practical reasons, the Group uses an average rate to translate income and expense items, if the average rate approximates the exchange rates at the dates of transactions; and
- All resulting exchange differences are recognised in other comprehensive income under head Foreign currency translation reserve (FCTR).

1.4 REVENUE RECOGNITION

a) Sale of goods

The Group derives revenue principally from sale of pipes.

The Group recognises revenue when it satisfies a performance obligation in accordance with the provisions of contract with the customer. This is achieved when control of the product has been transferred to the customer, which is generally determined when title, ownership, risk of obsolescence and loss pass to the customer and the Group has the present right to payment, all of which occurs at a point in time upon shipment or delivery of the product. The Group considers freight activities as costs to fulfil the promise to transfer the related products and the customer payments for freight costs are recorded as a component of revenue.

A receivable is recognised when the goods are delivered as this is the point in time that the consideration is unconditional because only the passage of time is required before the payment is due.

In certain customer contracts, freight services are treated as a distinct separate performance obligation and the Group recognises revenue

Notes annexed to and forming part of the consolidated balance sheet as at March 31, 2022 and the consolidated statement of profit and loss for the year ended March 31, 2022

(All amounts in Rupees (Rs.) million, unless otherwise stated)

for such services when the performance obligation is completed.

The Group considers the terms of the contract in determining the transaction price. The transaction price is based upon the amount the Group expects to be entitled to in exchange for transferring of promised goods and services to the customer after deducting incentive programs, included but not limited to discounts, volume rebates, etc.

Revenue is recognized at a determined transaction price when identified performance obligations are satisfied. The bill and hold contracts are entered at the request of the customer. Revenue from bill and hold contracts is recognised at the agreed transaction price (determined price). The price for bill and hold contracts is determined at the time of entering into the

transaction and the performance obligation is satisfied when goods have been appropriated towards the sale transaction (the control of asset is transferred to the customer).

Revenue excludes any taxes and duties collected on behalf of the government.

b) Sale of services

The Group also provides freight services to its customers.

Revenue from providing freight services is recognised in the accounting period in which the services are rendered.

The related freight costs incurred are included in freight expenses when the Group is acting as principal in the freight arrangement.

Freight services may be considered a separate performance obligation if control of the goods transfers to the customer before goods reach to the agreed place of shipment, but the entity has promised to ship the goods (or arrange for the goods to be shipped). In contrast, if control of a good does not transfer to the customer before goods reach to the agreed place of shipment, freight service is not a promised service to the customer. This is because freight service is a fulfillment activity as the costs are incurred as part of transferring the goods to the customer.

The Group does not have any contracts where in the period between the transfer of the promised goods or services to the customer and payment by the customer exceeds one year. As a consequence, the Group does not adjust any of the transaction prices for the time value of money.

1.5 CONTRACT ASSETS AND CONTRACT LIABILITIES

When the Group performs a service or transfers a good in advance of receiving consideration, it recognises a contract asset or receivable.

A contract asset is a Group's right to consideration in exchange for goods or services that the Group has transferred to a customer. If the Group transfers control of goods or services to a customer before the customer pays consideration, the Group records a contract asset when the nature of the Group's right to consideration for its performance is other than passage of time. A contract asset will be classified as a receivable when the Group's right to consideration is unconditional (that is, when payment is due only on the passage of time). The Group shall assess a contract asset for impairment in accordance with Ind AS 109. Impairment of a contract asset is measured, presented and disclosed on similar basis as other financial asset in nature of trade receivable within the scope of Ind AS 109. The Group discloses contract assets under "Other Assets".

The Group recognises a contract liability if the customer's payment of consideration precedes the Group's performance. A contract liability is recognised if the Group receives consideration (or if it has the unconditional right to receive consideration) in advance of performance. The Group discloses contract liabilities under "Other Liabilities".

1.6 SEGMENT REPORTING

The board of directors of the Company assess the financial performance and position of the Group, and makes strategic decisions. The chief operating decision makers are board of directors of the Company. Operating segments are reported in a manner consistent with the internal reporting provided to the chief operating decision maker (refer note 48).

1.7 GOVERNMENT GRANTS

Grants from the government are recognised at their fair value where there is a reasonable assurance that the grant will be received and the Group will comply with all attached conditions.



Notes annexed to and forming part of the consolidated balance sheet as at March 31, 2022 and the consolidated statement of profit and loss for the year ended March 31, 2022

(All amounts in Rupees (Rs.) million, unless otherwise stated)

Export incentives and subsidies are recognized when there is reasonable assurance that the Group will comply with the conditions and the incentive will be received.

Grants related to assets are government grants whose primary condition is that an entity qualifying for them should purchase, construct or otherwise acquire long-term assets. Grants related to income are government grants other than those related to assets.

Government grants relating to income are deferred and recognised in the profit or loss over the period necessary to match them with the costs that they are intended to compensate and presented either under "other operating revenue" or are deducted in reporting the related expense. The presentation approach is applied consistently to all similar grants.

Government grants relating to the purchase of property, plant and equipment are included in liabilities as "Government grants" and are credited to profit or loss on a straight-line basis over the expected lives of the related assets and presented within "Other operating revenue". In case of disposal of such property, plant and equipment, related government grants included in the liabilities are written back and charged to the statement of profit and loss.

1.8 INCOME TAX, DEFERRED TAX AND DIVIDEND DISTRIBUTION TAX

The Income tax expense or credit for the year is the tax payable on the current year's taxable income based on the applicable income tax rate for each jurisdiction adjusted by changes in deferred tax assets and liabilities attributable to temporary differences and to unused tax losses.

Current and deferred tax is recognised in the Statement of Profit and Loss except to the extent it relates to items recognised directly in equity or other comprehensive income, in which case it is recognised in equity or other comprehensive income respectively.

a) Current income tax

Current tax charge is based on taxable profit for the year. The tax rates and tax laws used to compute the amount are those that are enacted or substantively enacted, at the reporting date in the countries where the Group operates and generates taxable income. Management periodically evaluates positions taken in tax returns with respect to situations in which applicable tax regulation is subject to interpretation. It establishes provisions where appropriate on the basis of amounts expected to be paid to the tax authorities.

Current tax assets and tax liabilities are offset when there is a legally enforceable right to set off current tax assets against current tax liabilities and Group intends either to settle on a net basis, or to realise the asset and settle the liability simultaneously.

b) Deferred tax

Deferred tax is provided using the liability method on temporary differences arising between the tax bases of assets and liabilities and their carrying amounts in the consolidated financial statements. Such deferred tax assets and liabilities are computed separately for each taxable entity and for each taxable jurisdiction. However, deferred tax liabilities are not recognized if they arise from the initial recognition of goodwill. Deferred tax is determined using tax rates that have been enacted or substantially enacted by the end of the reporting period and are expected to apply when the related deferred tax assets is realized or deferred tax liability is settled.

Deferred tax are recognised for all deductible temporary difference and unused tax losses only if it is probable that future taxable amounts will be available to utilise those temporary differences and losses.

Deferred income tax is not accounted for if it arises from initial recognition of an asset or liability in a transaction other than a business combination that at the time of the transaction affects neither accounting profit nor taxable profit (tax loss).

Deferred tax liabilities are recognised for taxable temporary differences arising on investments in subsidiaries and interests in jointly controlled entities, except where the Group is able to control the reversal of the temporary difference and it is probable that the temporary difference will not reverse in the foreseeable future.

Deferred tax assets are not recognised for temporary differences between the carrying amount and tax bases of investments in subsidiaries

Notes annexed to and forming part of the consolidated balance sheet as at March 31, 2022 and the consolidated statement of profit and loss for the year ended March 31, 2022

(All amounts in Rupees (Rs.) million, unless otherwise stated)

and associates and interest in joint arrangements where it is not probable that the differences will reverse in the foreseeable future and taxable profit will not be available against which the temporary difference can be utilised.

The carrying amount of deferred tax assets is reviewed at each reporting date and adjusted to reflect changes in probability that sufficient taxable profits will be available to allow all or part of the asset to be recovered.

Deferred income tax assets and liabilities are off-set against each other and the resultant net amount is presented in the Balance Sheet, if and only when, (a) the Group has a legally enforceable right to set-off the current income tax assets and liabilities, and (b) the Deferred income tax assets and liabilities relate to income tax levied by the same taxation authority.

Current and deferred tax is recognised in profit or loss, except to the extent that it relates to items reconised in other comprehensive income or directly in equity. In this case, the tax is also recognised in other comprehensive income or directly in equity, respectively.

c) Dividend distribution tax

Dividend distribution tax paid on the dividends is recognised consistently with the presentation of the transaction that creates the income tax consequence. Dividend distribution tax is charged to Statement of Profit and Loss if the dividend itself is charged to statement of profit and loss. If the dividend is recognised in equity, the presentation of dividend distribution tax is recognised in equity.

1.9 LEASES

a) As a lessee

The Group leases various leasehold lands, buildings, vehicles, Plant & machinery and office and other equipments. Rental contracts are typically made for fixed periods of one to ninety-nine years but may have extension options as described in note 3(b). Lease terms are negotiated on an individual basis and contain a wide range of different terms and conditions. The lease agreements do not impose any covenants, but leased assets may not be used as security for borrowing purposes.

Based on the notification released by MCA, Ind AS 116 has been made applicable w.e.f April 01,

2019. From April 01, 2019, leases are recognized as a right-of-use assets and a corresponding lease liability at the date at which the leased assets is available for the use by the Group.

Assets and liabilities arising from a lease are initially measured on a present value basis. Lease liabilities include the net present value of the following lease payments, as applicable:

- fixed payments (including in-substance fixed payments), less any lease incentives receivable.
- variable lease payment that are based on an index or a rate, initially measured using the index or rate as at the commencement date.
- amounts expected to be payable by the Group under residual value guarantees.
- the exercise price of a purchase option if the lessee is reasonably certain to exercise that option, and
- payments of penalties for terminating the lease, if the lease term reflects the lessee exercising that option.

Lease payments to be made under reasonably certain extension options are also included in the measurement of the liability. The lease payments are discounted using the interest rate implicit in the lease. If that rate cannot be readily determined, the lessee's incremental borrowing rate is used, being the rate that the lessee would have to pay to borrow the funds necessary to obtain an asset of similar value to the right-of-use asset in a similar economic environment with similar terms, security and conditions.

Lease payments are allocated between principal and finance cost. The finance cost is charged to profit or loss over the lease period so as to produce a constant periodic rate of interest on the remaining balance of the liability for each period.

Right-of-use assets are measured at cost comprising the following, wherever applicable:

- the amount of the initial measurement of lease liability
- any lease payments made at or before the commencement date less any lease incentives received
- any initial direct costs, and
- restoration costs.



Notes annexed to and forming part of the consolidated balance sheet as at March 31, 2022 and the consolidated statement of profit and loss for the year ended March 31, 2022

(All amounts in Rupees (Rs.) million, unless otherwise stated)

Right-of-use assets are generally depreciated over the shorter of the asset's useful life and the lease term (including extension considering reasonable certainty), on a straight-line basis. If the Group is reasonably certain to exercise a purchase option, the right-of-use asset is depreciated over the underlying asset's useful life.

Payments associated with short-term leases of equipment and all leases of low-value assets are recognised on a straight-line basis as an expense in profit or loss. Short-term leases are leases with a lease term of 12 months or less. Low-value assets and short term lease assets comprises of dumpsite land, laptops and other office equipments.

b) As a lessor

Lease income from operating leases where the Group is a lessor is recognised in income on a straight-line basis over the lease term. Initial direct cost incurred in obtaining an operating lease are added to the carrying amount of the underlying asset and recognised as expense over the lease term on the same basis as lease income. The respective leased assets are included in the balance sheet based on their nature. The Group did not need to make any adjustments to the accounting for assets held as lessor as a result of adopting the new leasing standard.

1.10 PROPERTY, PLANT AND EQUIPMENT

Freehold land is carried at historical cost. All other items of property, plant and equipment are stated at historical cost less depreciation. Historical cost includes expenditure that is directly attributable to the acquisition of the items.

Subsequent costs are included in the asset's carrying amount or recognised as a separate asset, as appropriate, only when it is probable that future economic benefits associated with the item will flow to the Group and the cost of the item can be measured reliably. The carrying amount of any component accounted for as a separate asset is derecognised when replaced. All other repairs and maintenance are charged to profit or loss during the reporting period in which they are incurred.

Cost of Capital Work-in-Progress ('CWIP') comprises amount paid towards acquisition of property, plant and equipment outstanding as of each balance sheet date and construction expenditures, other expenditures necessary for

the purpose of preparing the CWIP for it intended use and borrowing cost incurred before the qualifying asset is ready for intended use. CWIP is not depreciated until such time as the relevant asset is completed and ready for its intended use.

Depreciation methods, estimated useful lives and residual value

Freehold land is not depreciated. Leasehold improvements are amortised over the shorter of estimated useful life or the related lease term. Depreciation is calculated using the straight-line method to allocate their cost, net of their residual values, over their estimated useful lives as follows:

Assets	Estimated Useful Lives (in years)
Buildings	
Building and improvements	Ranging between 15 to 39 years
Residential and other buildings	60
Road, fencing, etc.	Ranging between 3 to 15 years
Office and other equipments	
Office equipment	Ranging between 3 to 10 years
Computer	3 years except Networking equipment's which are depreciated over useful life of 5 years
Vehicles	Ranging between 5 to 10 years
Furniture and fixtures	Ranging between 5 to 10 years

These estimated useful lives are in accordance with those prescribed under Schedule II to the Companies Act, 2013 except in respect of plant and machinery wherein the estimated useful lives are different than those under Schedule II to the Companies Act, 2013 based on a technical evaluation done by the Management.

Plant and machinery is depreciated on straight line method over the useful life ranging between 2 years to 40 years which is different than the life prescribed under Schedule II to the Companies Act, 2013 in order to reflect the actual usage of the assets. The estimated useful lives of plant and machinery has been determined based on internal technical advice which considers the nature of the asset, the usage of the asset, expected physical

Notes annexed to and forming part of the consolidated balance sheet as at March 31, 2022 and the consolidated statement of profit and loss for the year ended March 31, 2022

(All amounts in Rupees (Rs.) million, unless otherwise stated)

wear and tear, the operating conditions of the asset, anticipated technological changes, etc.

The residual values are not more than 5% of the original cost of the asset.

An asset's carrying amount is written down immediately to its recoverable amount if the asset's carrying amount is greater than its estimated recoverable amount.

Estimated useful lives, residual values and depreciation methods are reviewed annually, taking into account commercial and technological obsolescence as well as normal wear and tear and adjusted prospectively, if appropriate.

Gains and losses on disposals are determined by comparing proceeds with carrying amount. These are included in profit or loss within other income or other expenses, as applicable.

1.11 INVESTMENT PROPERTIES

Property that is held for long-term rental yields or for capital appreciation or both, and that is not occupied by the Group, is classified as Investment property. Investment property is measured initially at its cost, including related transaction costs and where applicable borrowing costs. Subsequent expenditure is capitalised to the asset's carrying amount only when it is probable that future economic benefits associated with the expenditure will flow to the Group and the cost of the item can be measured reliably. All other repairs and maintenance costs are expensed when incurred. When part of an investment property is replaced, the carrying amount of the replaced part is derecognised.

Investment properties (except freehold land) are depreciated using the straight-line method over their estimated useful lives over a period of thirty years. These estimated useful lives are in accordance with those prescribed under Schedule II to the Companies Act, 2013.

1.12 INTANGIBLE ASSETS

a) Goodwill on consolidation:

Goodwill on acquisitions of subsidiaries is shown separately. Goodwill is not amortised but it is tested for impairment annually, or more frequently if events or changes in circumstances indicate that it might be impaired, and is carried at cost less accumulated impairment losses. Gains and losses on the disposal of an entity include the carrying amount of goodwill relating to the entity sold.

Goodwill is allocated to cash-generating units for the purpose of impairment testing. The allocation is made to those cash-generating units or groups of cash-generating units that are expected to benefit from the business combination in which the goodwill arise. The units or groups of units are identified at the lowest level at which goodwill is monitored for internal management purposes, which in our case are the operating segments.

b) Other intangible assets

Other intangible assets with finite useful lives acquired by the Group are measured at cost less accumulated amortisation and accumulated impairment losses. Amortisation is charged on a straight-line basis over the estimated useful lives. The estimated useful life and amortisation method are reviewed at the end of each annual reporting period, with the effect of any changes in the estimate being accounted for on a prospective basis.

c) Amortisation methods and periods

Other intangible assets comprise of computer software which is amortised on a straight-line basis over its expected useful life over a period of three to five years which is based on a technical evaluation done by the Management.

Intangible Asset under Development comprises amount paid towards acquisition/ development of Intangible Assets outstanding as of each balance sheet date and acquisition expenditures, other expenditures necessary for the purpose of preparing the Intangible Asset for it intended use. Intangible Assets under Development is not amortised until such time as the relevant asset is completed and ready for its intended use.

1.13 NON-CURRENT ASSETS (OR DISPOSAL GROUPS) HELD FOR SALE AND DISCONTINUED OPERATIONS

Non-current assets (or disposal groups) are classified as held for sale if their carrying amount will be recovered principally through a sale transaction rather than through continuing use and a sale is considered highly probable. They are measured at the lower of their carrying amount and fair value less costs to sell, except for assets



Notes annexed to and forming part of the consolidated balance sheet as at March 31, 2022 and the consolidated statement of profit and loss for the year ended March 31, 2022

(All amounts in Rupees (Rs.) million, unless otherwise stated)

such as deferred tax assets, assets arising from employee benefits, financial assets, which are specifically exempt from this requirement.

An impairment loss is recognised for any initial or subsequent write-down of the asset (or disposal groups) to fair value less costs to sell. A gain is recognised for any subsequent increases in fair value less costs to sell of an asset (or disposal groups), but not in excess of any cumulative impairment loss previously recognised. A gain or loss not previously recognised by the date of the sale of the non-current asset (or disposal groups) is recognised at the date of de-recognition.

Non-current assets (including those that are part of disposal groups) are not depreciated or amortised while they are classified as held for sale. Interest and other expenses attributable to liabilities of disposal groups classified as held for sale continue to be recognized.

Non-current assets classified as held for sale and the assets of disposal groups classified as held for sale are presented separately from the other assets in the balance sheet. The liabilities of disposal groups classified as held for sale are presented separately from other liabilities in the balance sheet.

A discontinued operation is a component of the entity that has been disposed of or is classified as held for sale and that represents a separate major line of business or geographical area of operations, is part of a single co-ordinated plan to dispose of such a line of business or are of operations, or is a subsidiary acquired exclusively with a view to resale. The results of discontinued operations are presented separately in the statement of profit and loss.

1.14 IMPAIRMENT OF ASSETS

Goodwill and intangible assets that have an indefinite useful life are not subject to amortisation and are tested annually for impairment, or more frequently if events or changes in circumstances indicate that they might be impaired. Other assets are tested for impairment whenever events or changes in circumstances indicate that the carrying amount may not be recoverable. An impairment loss is recognised for the amount by which the asset's carrying amount exceeds its recoverable amount. The recoverable amount is the higher

of an asset's fair value less costs of disposal and value in use. For the purposes of assessing impairment, assets are grouped at the lowest levels for which there are separately identifiable cash inflows which are largely independent of the cash inflows from other assets or groups of assets (cash-generating units).

Non-financial assets other than goodwill that suffered impairment are reviewed for possible reversal of the impairment at the end of each reporting period.

1.15 INVENTORIES

Raw materials, stores and spares, work in progress, traded goods and finished goods

Raw materials, stores and spares, work in progress, traded goods and finished goods are stated at the lower of cost and net realisable value. Cost of raw materials and traded goods comprises cost of purchases on moving weighted average basis. Cost of work-in progress and finished goods comprises direct materials, direct labour and an appropriate proportion of variable and fixed overhead expenditure, the latter being allocated on the basis of normal operating capacity. Cost of inventories also includes all other costs incurred in bringing the inventories to their present location and condition. Costs are assigned to individual items of inventory moving weighted average basis. Costs of purchased inventory are determined after deducting rebates and discounts. Net realisable value is the estimated selling price in the ordinary course of business less the estimated costs of completion and the estimated costs necessary to make the sale.

1.16 INVESTMENT IN JOINT VENTURES

Investment in joint ventures is carried at cost in the separate financial statements.

1.17 FINANCIAL INSTRUMENTS

A financial instrument is any contract that gives rise to a financial asset of one entity and a financial liability or equity instrument of another entity.

a) Financial assets

(I) Classification

The Group classifies its financial assets in the following measurement categories:

- those to be measured subsequently at fair value (either through other comprehensive income, or through profit or loss); and
- those measured at amortised cost.

Notes annexed to and forming part of the consolidated balance sheet as at March 31, 2022 and the consolidated statement of profit and loss for the year ended March 31, 2022

(All amounts in Rupees (Rs.) million, unless otherwise stated)

The classification depends on the entity's business model for managing the financial assets and the contractual terms of the cash flows.

For assets measured at fair value, gains and losses will either be recorded in profit or loss or other comprehensive income.

For investments in debt instruments, this will depend on the business model in which the investment is held.

For investments in equity instruments, this will depend on whether the Group has made an irrevocable election at the time of initial recognition to account for the equity investment at fair value through other comprehensive income.

The Group reclassifies debt investments when and only when its business model for managing those assets changes.

(II) Measurement

At initial recognition, the Group measures a financial asset at its fair value plus, in the case of a financial asset not at fair value through profit or loss, transaction costs that are directly attributable to the acquisition of the financial asset. Transaction costs of financial assets carried at fair value through profit or loss are expensed in profit or loss.

(i) Debt instruments

Subsequent measurement of debt instruments depends on the Group's business model for managing the asset and the cash flow characteristics of the asset. There are three measurement categories into which the Group classifies its debt instruments:

- Amortised cost: Assets that are held for collection of contractual cash flows where those cash flows represent solely payments of principal and interest are measured at amortised cost. A gain or loss on a debt investment that is subsequently measured at amortised cost and is not part of a hedging relationship is recognised in profit or loss when the asset is derecognised or impaired. Interest income from these financial assets is included in finance income using the effective interest rate method.
- Fair value through other comprehensive income (FVOCI): Assets that are held for

collection of contractual cash flows and for selling the financial assets, where the assets' cash flows represent solely payments of principal and interest, are measured at fair value through other comprehensive income (FVOCI). Movements in the carrying amount are taken through OCI, except for the recognition of impairment gains or losses, interest income and foreign exchange gains and losses which are recognised in profit and loss. When the financial asset is derecognised, the cumulative gain or loss previously recognised in OCI is reclassified from equity to profit or loss and recognised in other gains/ (losses). Interest income from these financial assets is included in other income using the effective interest rate method.

Fair value through profit or loss (FVTPL):
Assets that do not meet the criteria for amortised cost or FVOCI are measured at fair value through profit or loss. A gain or loss on a debt investment that is subsequently measured at fair value through profit or loss and is not part of a hedging relationship is recognised in profit or loss and presented net in the statement of profit and loss within other income or other expenses (as applicable) in the period in which it arises. Interest income from these financial assets is included in other income.

(ii) Equity instruments

The Group subsequently measures all equity investments at fair value. Where the Group's management has elected to present fair value gains and losses on equity investments in other comprehensive income, there is no subsequent reclassification of fair value gains and losses to profit or loss. Dividends from such investments are recognised in profit or loss as other income when the Group's right to receive payments is established.

Changes in the fair value of financial assets at fair value through profit or loss are recognised in the statement of profit and loss. Impairment losses (and reversal of impairment losses) on equity investments measured at FVOCI are not reported separately from other changes in fair value.

(III) Impairment of financial assets

The Group assesses on a forward looking basis the expected credit losses associated with its



Notes annexed to and forming part of the consolidated balance sheet as at March 31, 2022 and the consolidated statement of profit and loss for the year ended March 31, 2022

(All amounts in Rupees (Rs.) million, unless otherwise stated)

assets carried at amortised cost and FVOCI debt instruments. The impairment methodology applied depends on whether there has been a significant increase in credit risk.

For trade receivables only, the Group applies the simplified approach permitted by Ind AS 109 Financial Instruments, which requires expected lifetime losses to be recognised from initial recognition of the receivables.

(IV) Derecognition of financial assets

A financial asset is derecognised only when

- The Group has transferred the rights to receive cash flows from the financial asset or
- retains the contractual rights to receive the cash flows of the financial asset, but assumes a contractual obligation to pay the cash flows to one or more recipients.

Where the entity has transferred an asset, the Group evaluates whether it has transferred substantially all risks and rewards of ownership of the financial asset. In such cases, the financial asset is derecognised. Where the entity has not transferred substantially all risks and rewards of ownership of the financial asset, the financial asset is not derecognised.

Where the entity has neither transferred a financial asset nor retains substantially all risks and rewards of ownership of the financial asset, the financial asset is derecognised if the Group has not retained control of the financial asset. Where the Group retains control of the financial asset, the asset is continued to be recognised to the extent of continuing involvement in the financial asset.

(V) Income recognition

(i) Interest income

Interest income from a financial assets is recognized when it is probable that the economic benefits will flow to the Group and the amount of income can be measured reliably. Interest income is accrued on time basis by reference to principal outstanding and the effective interest rate applicable which is the rate that exactly discounts estimated future cash receipts through the expected life of the financial asset to the gross carrying amount of a financial asset. When calculating the effective interest rate, the Group estimates the expected cash flows by considering all the contractual

terms of the financial instrument (for example, prepayment, extension, call and similar options) but does not consider the expected credit losses.

(ii) Dividend income

Dividend income is recognised in profit or loss only when the right to receive payment is established, it is probable that the economic benefits associated with the dividend will flow to the Group, and the amount of the dividend can be measured reliably.

(iii) Export benefits

In case of sale made by the Group as Support Manufacturer, export benefits arising from Duty Entitlement Pass Book (DEPB), Duty Drawback scheme and Merchandise Export Incentive Scheme (MEIS) are recognised on export of such goods in accordance with the agreed terms and conditions with customers. In case of direct exports made by the Group, export benefits arising from DEPB, Duty Drawback scheme and Merchandise Export Incentive Scheme are recognised on shipment of direct exports.

(VI) Cash and cash equivalents

Cash and cash equivalents includes cash in hand, deposits held at call with banks, other short term highly liquid investments with original maturities of three months or less that are readily convertible to known amounts of cash and which are subject to an insignificant risk of changes in value.

For the purpose of the statement of cash flows, cash and cash equivalents is as defined above, net of outstanding bank overdrafts. In the balance sheet, bank overdrafts are shown within borrowings in current liabilities.

(VII) Trade receivables

Trade Receivables are amounts due from customers for goods sold or services performed in the ordinary course of business. Trade receivables are recognised initially at the amount of consideration that is unconditional unless they contain significant financing components, when they are recognised at fair value. The Group holds the trade receivables with the objective to collect the contractual cash flows and therefore measures them subsequently at amortised cost using the effective interest method, less loss allowance.

b) Financial liabilities

(I) Measurement

Financial liabilities are initially recognised at fair value, reduced by transaction (in case of financial

Notes annexed to and forming part of the consolidated balance sheet as at March 31, 2022 and the consolidated statement of profit and loss for the year ended March 31, 2022

(All amounts in Rupees (Rs.) million, unless otherwise stated)

liability not at fair value through profit or loss), that are directly attributable to the issue of financial liability. After initial recognition, financial liabilities are measured at amortised cost using effective interest method. The effective interest rate is the rate that exactly discounts estimated future cash outflow (including all fees paid, transaction cost, and other premiums or discounts) through the expected life of the financial liability, or, where appropriate, a shorter period, to the net carrying amount on initial recognition. At the time of initial recognition, there is no financial liability irrevocably designated as measured at fair value through profit or loss. Liabilities from finance lease agreements are measured at the lower of fair value of the leased asset or present value of minimum lease payments.

(II) Derecognition

A financial liability is derecognised when the obligation under the liability is discharged or cancelled or expires. When an existing financial liability is replaced by another from the same lender on substantially different terms, or the terms of an existing liability are substantially modified, such an exchange or modification is treated as the de-recognition of the original liability and the recognition of a new liability. The difference in the respective carrying amounts is recognised in the statement of profit or loss.

(III) Borrowings

Borrowings are initially recognised at fair value, net of transaction costs incurred. Borrowings are subsequently measured at amortised cost. Any difference between the proceeds (net of transaction costs) and the redemption amount is recognised in profit or loss over the period of the borrowings using the effective interest method.

Fees paid on the establishment of loan facilities are recognised as transaction costs of the loan to the extent that it is probable that some or all of the facility will be drawn down. In this case, the fee is deferred until the draw down occurs. To the extent there is no evidence that it is probable that some or all of the facility will be drawn down, the fee is capitalised as a prepayment for liquidity services and amortised over the period of the facility to which it relates.

Borrowings are removed from the balance sheet when the obligation specified in the contract is

discharged, cancelled or expired. The difference between the carrying amount of a financial liability that has been extinguished or transferred to another party and the consideration paid, including any non-cash assets transferred or liabilities assumed, is recognised in Statement of profit or loss as other income or other expenses (as applicable).

Where the terms of a financial liability are renegotiated and the entity issues equity instruments to a creditor to extinguish all or part of the liability (debt for equity swap), a gain or loss is recognised in profit or loss, which is measured as the difference between the carrying amount of the financial liability and the fair value of the equity instruments issued.

Where there is a breach of a material provision of a long-term loan arrangement on or before the end of the reporting period with the effect that the liability becomes payable on demand on the reporting date, the entity does not classify the liability as current, if the lender agreed, after the reporting period and before the approval of the financial statements for issue, not to demand payment as a consequence of the breach.

(IV) Trade and other payables

These amounts represent liabilities for goods and services provided to the Group prior to the end of financial year which are unpaid. Trade and other payables are recognised initially at, their fair value, and subsequently measured at amortised cost using effective interest rate method.

Trade payables includes acceptances arrangements where operational suppliers of goods are paid by Banks while Group continues to recognise the liability till settlement with the Banks.

a) Financial guarantee contracts

Financial guarantee contracts are recognized as a financial liability at the time the guarantee is issued. The liability is initially measured at fair value and subsequently at the higher of the amount determined in accordance with Ind AS 37 and amount initially recognized less cumulative amortization, where appropriate. The fair value of guarantee is determined as at the present value of difference in net cash flows between the contractual payments under the debt instrument and the payment that would be required without the guarantee, or the estimated amount that



Notes annexed to and forming part of the consolidated balance sheet as at March 31, 2022 and the consolidated statement of profit and loss for the year ended March 31, 2022

(All amounts in Rupees (Rs.) million, unless otherwise stated)

would be payable to a third party for assuming the obligation. Where guarantee in relation to loan or other payables of group companies are provided for no consideration, the fair values are accounted for as contributions and recognized as part of the cost of investment.

b) Derivatives and hedging activities

In order to hedge its exposure to foreign exchange and interest rate, the Group enters into forward and interest rate swap contracts and other derivative financial instruments. The Group does not hold derivative financial instruments for speculative purposes.

Derivatives are initially recognised at fair value on the date a derivative contract is entered into and are subsequently re-measured to their fair value at the end of each reporting period.

The accounting for subsequent changes in fair value depends on whether the derivative is designated as a hedging instrument, and if so, the nature of the item being hedged and the type of hedge relationship designated.

The Group designates their derivatives as hedges of foreign exchange risk associated with the cash flows of highly probable forecast transactions and variable interest rate risk associated with borrowings (cash flow hedges).

The Group documents at the inception of the hedging transaction the economic relationship between hedging instruments and hedged items including whether the hedging instrument is expected to offset changes in cash flows of hedged items. The Group documents its risk management objective and strategy for undertaking various hedge transactions at the inception of each hedge relationship.

The full fair value of a hedging derivative is classified as a non-current asset or liability when the remaining maturity of the hedged item is more than 12 months; it is classified as a current asset or liability when the remaining maturity of the hedged item is less than 12 months.

(I) Cash flow hedges that qualify for hedge accounting

The effective portion of changes in the fair value of derivatives that are designated and qualify as cash flow hedges is recognised in the other comprehensive income in cash flow hedging reserve within equity, limited to the cumulative change in fair value of the hedged item on a present value basis from the inception of the hedge. The gain or loss relating to the ineffective portion is recognised immediately in profit or loss, within other income or other expenses (as applicable).

When forward contracts are used to hedge forecast transactions, the Group generally designates the full change in fair value of the forward contract (including forward points) as the hedging instrument. In such cases, the gains and losses relating to the effective portion of the change in fair value of the entire forward contract are recognised in the cash flow hedging reserve within equity.

Amounts accumulated in equity are reclassified to profit or loss in the periods when the hedged item affects profit or loss.

When a hedging instrument expires, or is sold or terminated, or when a hedge no longer meets the criteria for hedge accounting, any cumulative deferred gain or loss in equity at that time remains in equity until the forecast transaction occurs. When the forecast transaction is no longer expected to occur, the cumulative gain or loss that was reported in equity is immediately reclassified to profit or loss within other income or other expenses (as applicable). If the hedge ratio for risk management purposes is no longer optimal but the risk management objective remains unchanged and the hedge continues to qualify for hedge accounting, the hedge relationship will be rebalanced by adjusting either the volume of the hedging instrument or the volume of the hedged item so that the hedge ratio aligns with the ratio used for risk management purposes. Any hedge ineffectiveness is calculated and accounted for in profit or loss at the time of the hedge relationship rebalancing.

(II) Derivatives that are not designated as hedges

The Group enters into certain derivative contracts to hedge risks which are not designated as hedges. Such contracts are accounted for at fair value through profit or loss and are included in other income or other expenses (as applicable).

c) Embedded derivatives

Derivatives embedded in a host contract that is an asset within the scope of Ind AS 109 are not separated. Financial assets with embedded

Notes annexed to and forming part of the consolidated balance sheet as at March 31, 2022 and the consolidated statement of profit and loss for the year ended March 31, 2022

(All amounts in Rupees (Rs.) million, unless otherwise stated)

derivatives are considered in their entirety when determining whether their cash flows are solely payment of principal and interest.

Derivatives embedded in all other host contract are separated only if the economic characteristics and risks of the embedded derivative are not closely related to the economic characteristics and risks of the host and are measured at fair value through profit or loss. Embedded derivatives closely related to the host contracts are not separated.

d) Embedded foreign currency derivatives

Embedded foreign currency derivatives are not separated from the host contract if they are closely related. Such embedded derivatives are closely related to the host contract, if the host contract is not leveraged, does not contain any option feature and requires payments in one of the following currencies:

- the functional currency of any substantial party to that contract;
- the currency in which the price of the related good or service that is acquired or delivered is routinely denominated in commercial transactions around the world; and
- a currency that is commonly used in contracts to purchase or sell non-financial items in the economic environment in which the transaction takes place (i.e. relatively liquid and stable currency)

Foreign currency embedded derivatives which do not meet the above criteria are separated and the derivative is accounted for at fair value through profit and loss. The Group currently does not have any such derivatives which are not closely related.

1.18 BORROWING COSTS

General and specific borrowing costs that are directly attributable to the acquisition, construction or production of a qualifying asset are capitalised during the period of time that is required to complete and prepare the asset for its intended use or sale. Qualifying assets are assets that necessarily take a substantial period of time to get ready for their intended use or sale. Investment income earned on the temporary investment of specific borrowings pending their expenditure on qualifying assets is deducted from the borrowing costs eligible for capitalisation. Other borrowing costs are expensed in the period in which they are incurred.

1.19 EMPLOYEE BENEFITS

a) Short-term obligations

Liabilities for wages and salaries, including non-monetary benefits that are expected to be settled wholly within 12 months after the end of the period in which the employees render the related service are recognised in respect of employees' services up to the end of the reporting period and are measured at the amounts expected to be paid when the liabilities are settled. The liabilities are presented as current employee benefit obligations in the balance sheet.

b) Other long-term employee benefit obligations

The liabilities for earned leave are not expected to be settled wholly within 12 months after the end of the period in which the employees render the related service. They are therefore measured as the present value of expected future payments to be made in respect of services provided by employees up to the end of the reporting period using the projected unit credit method. The benefits are discounted using the market yields at the end of the reporting period that have terms approximating to the terms of the related obligation. Remeasurements as a result of experience adjustments and changes in actuarial assumptions are recognised in profit or loss.

The obligations are presented as current liabilities in the balance sheet if the entity does not have an unconditional right to defer settlement for at least twelve months after the reporting period, regardless of when the actual settlement is expected to occur.

c) Post-employment obligations

The Group operates the following post-employment schemes:

- defined benefit plans such as gratuity; and
- defined contribution plans such as provident fund and superannuation fund.

(I) Defined Benefit Plans Gratuity obligations

The liability or asset recognised in the balance sheet in respect of defined benefit gratuity plans is the present value of the defined benefit obligation at the end of the reporting period less the fair value of plan assets. The defined benefit obligation is calculated annually by actuaries using the projected unit credit method.



Notes annexed to and forming part of the consolidated balance sheet as at March 31, 2022 and the consolidated statement of profit and loss for the year ended March 31, 2022

(All amounts in Rupees (Rs.) million, unless otherwise stated)

The present value of the defined benefit obligation denominated in INR is determined by discounting the estimated future cash outflows by reference to market yields at the end of the reporting period on government bonds that have terms approximating to the terms of the related obligation.

The net interest cost is calculated by applying the discount rate to the net balance of the defined benefit obligation and the fair value of plan assets. This cost is included in employee benefit expense in the statement of profit and loss.

Remeasurement gains and losses arising from experience adjustments and changes in actuarial assumptions are recognised in the period in which they occur, directly in other comprehensive income. They are included in retained earnings in the statement of changes in equity and in the balance sheet. Remeasurements are not reclassified to profit and loss in the subsequent periods.

Changes in the present value of the defined benefit obligation resulting from plan amendments or curtailments are recognised immediately in profit or loss as past service cost.

(II) Defined contribution plans

(i) Provident Fund, Employee State Insurance Corporation (ESIC), Pension Fund and other Social Security Funds

The Contribution towards provident fund, ESIC, Pension fund and other Social Security Funds for certain employees is made to the regulatory authorities where the Group has no further obligations. Such benefits are classified as Defined Contribution Schemes as the Group does not carry any further obligations apart from the contributions made on a monthly basis.

(ii) Superannuation Fund

Contribution towards superannuation fund for certain employees is made to SBI Life Insurance Group where the Group has no further obligations. Such benefits are classified as Defined Contribution Schemes as the Group does not carry any further obligations, apart from contribution made on monthly basis.

d) Bonus Plan

The Group recognises a liability and an expense for bonuses. The Group recognises a provision where contractually obliged or where there is a past practice that has created a constructive obligation.

e) Equity-settled share-based payments (ESOP)

Equity-settled share-based payments to employees are measured at the fair value of the options at the grant date.

The fair value of option at the grant date is expensed over the vesting period with a corresponding increase in equity as "Equity settled share based payments". In case of forfeiture of unvested option, portion of amount already expensed is reversed. In a situation where the vested option forfeited or expires unexercised, the related balance standing to the credit of the "Equity settled share based payments" are transferred to the "Retained Earnings".

When the options are exercised, the Company issues new equity shares of the Company of ₹ 5 each fully paid-up. The proceeds received and the related balance standing to credit of the Equity settled share based payments, are credited to share capital (nominal value) and Securities Premium.

1.20 PROVISIONS, CONTINGENT LIABILITIES AND CONTINGENT ASSETS

a) Provisions

Provisions for legal claims are recognised when the Group has a present legal or constructive obligation as a result of past events, it is probable that an outflow of resources will be required to settle the obligation and the amount can be reliably estimated. Provisions are not recognised for future operating losses.

Where there are a number of similar obligations, the likelihood that an outflow will be required in settlement is determined by considering the class of obligations as a whole. A provision is recognised even if the likelihood of an outflow with respect to any one item included in the same class of obligations may be small. Provisions are measured at the present value of management's best estimate of the expenditure required to settle the present obligation at the end of the reporting period. The discount rate used to determine the present value is a pre-tax rate that reflects current market assessments of the time value of money and the risks specific to the liability. The increase in the provision due to the passage of time is recognised as interest expense.

The measurement of provision for restructuring includes only direct expenditures arising from the restructuring, which are both necessarily entailed

Notes annexed to and forming part of the consolidated balance sheet as at March 31, 2022 and the consolidated statement of profit and loss for the year ended March 31, 2022

(All amounts in Rupees (Rs.) million, unless otherwise stated)

by the restructuring and not associated with the ongoing activities of the Group.

b) Contingent liabilities

Contingent liabilities are disclosed when there is a possible obligation arising from past events the existence of which will be confirmed only by the occurrence or non-occurrence of one or more uncertain future events not wholly within the control of the Group or a present obligation that arises from past events where it is either not probable that an outflow of resources will be required to settle or a reliable estimate of the amount cannot be made.

c) Contingent assets

Contingent assets are disclosed, where an inflow of economic benefits is probable.

1.21 CONTRIBUTED EQUITY

Equity shares are classified as equity. Incremental costs directly attributable to the issue of new shares or options are shown in equity as a deduction, net of tax, from the proceeds.

1.22 DIVIDENDS

Provision is made for the amount of any dividend declared, being appropriately authorised and no longer at the discretion of the entity, on or before the end of the reporting period but not distributed at the end of the reporting period.

1.23EARNINGS PER SHARE

a) Basic earnings per share

Basic earnings per share is calculated by dividing:

- the profit attributable to owners of the Group; and
- by the weighted average number of equity shares outstanding during the financial year, adjusted for bonus elements in equity shares issued during the year and excluding treasury shares.

b) Diluted earnings per share

Diluted earnings per share adjust the figures used in the determination of basic earnings per share to take into account:

 the after income tax effect of interest and other financing costs associated with dilutive potential equity shares; and the weighted average number of additional equity shares that would have been outstanding assuming the conversion of all dilutive potential equity shares.

1.24 ROUNDING OF AMOUNTS

All amounts disclosed in the consolidated financial statements and notes have been rounded off to the nearest Rupees millions (upto two decimals), unless otherwise stated as per the requirement of Schedule III (Division II).

1.25 Business Combinations

The acquisition method of accounting is used to account for all business combinations, regardless of whether equity instruments or other assets are acquired. The consideration transferred for the acquisition of a subsidiary comprises the

- fair values of the assets transferred
- liabilities incurred to the former owners of the acquired business
- equity interests issued by the group
- fair value of any asset or liability resulting from a contingent consideration arrangement.

Identifiable assets acquired and liabilities and contingent liabilities assumed in a business combination are, with limited exceptions, measured initially at their fair values at the acquisition date. The group recognises any non-controlling interest in the acquired entity on an acquisition-by-acquisition basis either at fair value or at the non-controlling interest's proportionate share of the acquired entity's net identifiable assets.

The excess of the:

- · consideration transferred
- amount of any non-controlling interest in the acquired entity
- acquisition-date fair value of any previous equity interest in the acquired entity

over the fair value of the net identifiable assets acquired is recorded as goodwill. If those amounts are less than the fair value of the net identifiable assets of the business acquired, the difference is recognised in other comprehensive income and accumulated in equity as capital reserve provided there is clear evidence of the underlying reasons for classifying the business combination



Notes annexed to and forming part of the consolidated balance sheet as at March 31, 2022 and the consolidated statement of profit and loss for the year ended March 31, 2022

(All amounts in Rupees (Rs.) million, unless otherwise stated)

as a bargain purchase. In other cases, the bargain purchase gain is recognised directly in equity as capital reserve.

Where settlement of any part of cash consideration is deferred, the amounts payable in the future are discounted to their present value as at the date of exchange. The discount rate used is the entity's incremental borrowing rate, being the rate at which a similar borrowing could be obtained from an independent financier under comparable terms and conditions.

Contingent consideration is classified either as equity or a financial liability. Amounts classified as a financial liability are subsequently remeasured to fair value with changes in fair value recognised in profit or loss.

If the business combination is achieved in stages, the acquisition date carrying value of the acquirer's previously held equity interest in the acquiree is remeasured to fair value at the acquisition date. Any gains or losses arising from such remeasurement are recognised in profit or loss or other comprehensive income, as appropriate.

NOTE 2: CRITICAL ESTIMATES AND JUDGMENTS

The preparation of financial statements requires the use of accounting estimates which, by definition, will seldom equal the actual results. Management also needs to exercise judgment in applying the Group's accounting policies. This note provides an overview of the areas that involved a higher degree of judgment or complexity, and of items which are more likely to be materially adjusted due to estimates and assumptions turning out to be different than those originally assessed. Detailed information about each of these estimates and judgments is included in relevant notes together with information about the basis of calculation for each affected line item in the financial statements.

Critical estimates and judgments

Estimation of Provisions and Contingent Liabilities

The Group exercises judgment in measuring and recognising provisions and the exposures to contingent liabilities which is related to pending litigation or other outstanding claims. Judgment is necessary in assessing the likelihood that a pending claim will succeed, or a liability will arise, and to quantify the possible range of the financial settlement. Because of the inherent uncertainty

in this evaluation process, actual liability may be different from the originally estimated as provision (Refer Note 40 and Note 45).

ii) Estimation of useful life of Property, Plant and Equipment

Property, plant and equipment represent a significant proportion of the asset base of the Group. The charge in respect of periodic depreciation is derived after determining an estimate of an asset's expected useful life and the expected residual value at the end of its life. The useful lives and residual values of Group's assets are determined by management at the time the asset is acquired and reviewed periodically, including at each financial year end. The lives are based on historical experience with similar assets as well as anticipation of future events, which may impact their life, such as changes in technology (Refer Note 1.10).

iii) Estimation of Provision for Inventory

The Group writes down inventories to net realisable value based on an estimate of the realisability of inventories. Write downs on inventories are recorded where events or changes in circumstances indicate that the balances may not realised. The identification of write-downs requires the use of estimates of net selling prices of the down-graded inventories. Where the expectation is different from the original estimate, such difference will impact the carrying value of inventories and write-downs of inventories in the periods in which such estimate has been changed.

iv) Estimation of Defined Benefit Obligation

The present value of the defined benefit obligations depends on a number of factors that are determined on an actuarial basis using a number of assumptions. The assumptions used in determining the net cost (income) for post employments plans include the discount rate. Any changes in these assumptions will impact the carrying amount of such obligations.

The Group determines the appropriate discount rate at the end of each year. This is the interest rate that should be used to determine the present value of estimated future cash outflows expected to be required to settle the defined benefit obligations. In determining the appropriate discount rate, the Group considers the interest rates of government bonds of maturity approximating the terms of the related plan liability (Refer Note 39).

Notes annexed to and forming part of the consolidated balance sheet as at March 31, 2022 and the consolidated statement of profit and loss for the year ended March 31, 2022

(All amounts in Rupees (Rs.) million, unless otherwise stated)

v) Estimated fair value of Financial Instruments

The fair value of financial instruments that are not traded in an active market is determined using valuation techniques. The Management uses its judgment to select a variety of methods and make assumptions that are mainly based on market conditions existing at the end of each reporting period (Refer Note 42)

vi) Impairment of carrying of Goodwill arising from Investment in subsidiary

Determining whether the impairment of carrying value of Goodwill requires an estimate of the value in use.

In considering the value in use, the board of directors of Investee Company have selected the appropriate method for the determination of value-in-use. example market approach model, discounted cash flow model etc. Accordingly, Company anticipates the market rates from independent website, assesses the work of the external valuation expert for valuation of the Investee Company in case of market approach model.



Notes annexed to and forming part of the consolidated balance sheet as at March 31, 2022 and the consolidated statement of profit and loss for the year ended March 31, 2022

(All amounts in Rupees (Rs.) million, unless otherwise stated)

3(A) PROPERTY, PLANT AND EQUIPME	O EQUIPMEN	NT (PPE)						
Carrying amounts	Freehold land	Land Improvements	Buildings	Plant and machinery	Office and other equipments	Vehicles	Furniture and fixtures	Total
Year ended March 31, 2021								
Gross carrying amount								
Balance as at April 01, 2020	950.36	1,559.26	8,023.38	16,694.33	763.06	40.96	98.07	28,129.42
Addition pursuant to business combination (refer note 56)	379.54	1	2,544.83	7,188.89	47.07	9.18	20.99	10,190.50
Additions	474.55	287.94	504.32	1,169.04	35.69	1.90	34.16	2,507.60
Exchange differences on translation of foreign operations	(12.22)	(52.65)	(146.70)	(272.23)	(32.71)	(0.56)	(0.31)	(517.38)
Disposals	0.52	ı	19.37	104.12	6.55	ı	0.62	131.18
Reclassification as investment property (refer note 4)	0.26	1	I	ı	ı	1	1	0.26
Gross carrying amount as at March 31, 2021	1,791.45	1,794.55	10,906.46	24,675.91	806.56	51.48	152.29	40,178.70
Year ended March 31, 2022								
Gross carrying amount								
Additions (refer note 57)	311.32	15.79	28.27	396.59	31.47	5.70	15.95	805.09
Exchange differences on translation of foreign operations	12.83	65.84	148.80	312.24	22.32	0.59	0.34	562.96
Disposals	15.32	1	50.40	268.42	7.66	5.19	1	346.99
Reclassification as investment property (refer note 4)			10.37					10.37
Gross carrying amount as at March 31, 2022	2,100.28	1,876.18	11,022.76	25,116.32	852.69	52.58	168.58	41,189.39

3(a). PROPERTY, PLANT AND EQUIPMENT

Notes annexed to and forming part of the consolidated balance sheet as at March 31, 2022 and the consolidated statement of profit and loss for the year ended March 31, 2022

(All amounts in Rupees (Rs.) million, unless otherwise stated)

Accumulated depreciation	Freehold land	Land Improvements	Buildings	Plant and machinery	Office and other equipments	Vehicles	Furniture and fixtures	Total
Year ended March 31, 2021					-			
Balance as at April 01, 2020		685.58	1,257.28	10,457.88	439.52	23.32	55.80	12,919.38
Addition pursuant to business combination (refer note 56)		1	904.65	3,601.76	33.06	4.46	17.34	4,561.27
Depreciation charge during the year	1	143.89	338.56	1,721.66	39.75	5.28	9.74	2,258.88
Disposals	1	1	7.20	84.89	4.75	1	0.17	97.01
Reclassification as investment property (refer note 4)	ı		2.31					2.31
Exchange differences on translation of foreign operations		(25.28)	(22.35)	(212.52)	(13.61)	(0.38)	(0.30)	(274.44)
Accumulated depreciation as at March 31, 2021	1	804.19	2,468.63	15,483.89	493.97	32.68	82.41	19,365.77
Year ended March 31, 2022								
Depreciation charge during the year	•	159.90	353.33	1,773.50	39.07	4.96	10.73	2,341.49
Disposals	1	1	9.31	218.63	6.81	4.24	1	238.99
Reclassification as investment property (refer note 4)	I		3.50					3.50
Exchange differences on translation of foreign operations	1	32.31	28.09	254.60	13.43	0.48	0.33	329.24
Accumulated depreciation as at March 31, 2022	1	996.40	2,837.24	17,293.36	539.66	33.88	93.47	21,794.01
Net carrying amount of property, plant and equipment								
As at March 31, 2021	1,791.45	990.36	8,437.83	9,192.02	312.59	18.80	69.88	20,812.93
As at March 31, 2022	2,100.28	879.78	8,185.52	7,822.96	313.03	18.70	75.11	19,395.38
Capital work-in-progress								
Opening balance as at April 01, 2020	816.94							
Addition pursuant to business combination	130.25							
(refer note 51)								
Additions (refer note 57)	2,356.96							
Capitalisation	1,831.87							
Closing balance as at March 31, 2021	1,472.28							
Opening balance as at April 01, 2021	1,472.28							
Additions (refer note 57)	11,579.66							
Capitalisation	448.26							
Closing balance as at March 31, 2022	12,603.68							

Capital work-in-progress mainly comprises of plant and machinery.



Notes annexed to and forming part of the consolidated balance sheet as at March 31, 2022 and the consolidated statement of profit and loss for the year ended March 31, 2022

(All amounts in Rupees (Rs.) million, unless otherwise stated)

Capital work-in-progress ageing:

For the year ending on March 31, 2022

Capital work-in-progress	Am	ount in CWIP	for a period o	f	Total
	Less than 1 year	1-2 years	2-3 years	More than 3 years	
Project in progress	11,390.88	1,212.80	-	-	12,603.68
Projects temporarily suspended	-	-	-	_	_
Total	11,390.88	1,212.80	-	-	12,603.68

For the year ending on March 31, 2021

Capital work-in-progress	Am	ount in CWIP	for a period o	f	Total
	Less than 1 year	1-2 years	2-3 years	More than 3 years	
Project in progress	1,430.18	42.10	-	-	1,472.28
Projects temporarily suspended	-	-	-	-	-
Total	1,430.18	42.10	-	-	1,472.28

Notes:

- (i) For property, plant and equipment pledged as security (refer note 19).
- (ii) Contractual obligations: Refer note 46 for disclosure of contractual commitments for the acquisition of property, plant and equipment.
- $(iii) \ \ Project\ execution\ plans\ are\ monitored\ on\ a\ quarterly\ basis\ to\ determine\ whether\ the\ progress\ is\ as\ per\ the\ plans.$
- (iv) The completion schedule for the above capital work-in-porgress is not overdue or has not exceeded its cost compared to its original plan.

3(B). RIGHT-OF-USE ASSETS

(i) Amount recognised in balance sheet

The Balance sheet shows the following amounts relating to leases:

	As at	As at
	March 31, 2022	March 31, 2021
Right-of-use assets		
Leasehold land	839.90	899.05
Buildings	159.08	222.43
Vehicle	29.95	62.46
Office and other equipments	259.72	303.28
Others	-	15.13
Total Right-of-use assets	1,288.65	1,502.35
Lease Liabilities		
Current	165.83	176.89
Non-Current	188.96	405.73
Total Lease Liabilities	354.79	582.62

Net addition to the right-of-use assets during the year $\stackrel{?}{\scriptstyle{\sim}}$ Nil (March 31, 2021 $\stackrel{?}{\scriptstyle{\sim}}$ 93.70)

Notes annexed to and forming part of the consolidated balance sheet as at March 31, 2022 and the consolidated statement of profit and loss for the year ended March 31, 2022

(All amounts in Rupees (Rs.) million, unless otherwise stated)

"The group leases various leasehold lands, buildings, plant and machinery, vehicles, and office and other equipments. Rental contracts are typically made for fixed periods of one to ninety-nine years, but may have extension options or purchase option as described in below:

Extension options for one to three years and termination options are included in a number of leasehold lands, buildings, plant and machinery, vehicles, and office and other equipments across the Group. These terms are used to maximise operational flexibility in terms of managing contracts. The majority of extension and termination options held are exercisable by the Group and the respective lessor. The lessee may also have purchase option after the lease term.

(ii) Amount recognised in the statement of profit and loss

The statement of profit or loss shows the following amounts relating to leases:

	Year ended	Year ended
	March 31, 2022	March 31, 2021
Depreciation charge of Right-of-use assets		
Leasehold land	13.43	9.81
Plant and machinery	-	4.60
Buildings	62.00	64.79
Vehicle	30.21	30.71
Office & other equipments	45.88	40.62
Others	15.13	15.51
Total	166.65	166.04
Interest and other expense		
Interest expense on leases (included in finance cost)	31.52	37.15
Expense relating to short-term leases (included in other expenses)	27.50	81.48
Expense relating to lease of low value assets that are not shown above as short-term leases (included in other expenses)	-	13.30
Total	59.02	131.93

The total cash outflow for the leases for the year ended March 31, 2022 is ₹ 156.61 (March 31, 2021 ₹ 224.18)

4. INVESTMENT PROPERTY

	As at	As at
	March 31, 2022	March 31, 2021
Investment property - land	103.67	104.89
Investment property - building	52.75	44.66
Total investment property	156.42	149.55

	Year ended March 31, 2022	Year ended March 31, 2021
Gross carrying amount		
Opening balance	163.87	87.39
Addition pursuant to business combination (refer note 56)	-	76.22
Transferred from property, plant and equipment (refer note 3(a))	10.37	0.26
Closing balance	174.24	163.87
Accumulated Depreciation		
Opening balance	14.32	12.01
Transferred from property, plant and equipment (refer note 3(a))	3.50	2.31
Closing balance	17.82	14.32



Notes annexed to and forming part of the consolidated balance sheet as at March 31, 2022 and the consolidated statement of profit and loss for the year ended March 31, 2022

(All amounts in Rupees (Rs.) million, unless otherwise stated)

(i) Amount recognised in statement of profit and loss under the head "Other income"

	Year ended March 31, 2022	Year ended March 31, 2021
Rental Income	16.83	26.02
	16.83	26.02

There are no direct operating expenses (including repairs and maintenance) on investment properties recognised in statement of profit and loss.

(ii) Fair Value

	Year ended March 31, 2022	Year ended March 31, 2021
Investment property - land	288.62	296.43
Investment property - building	176.95	167.67
	465.57	464.10

Estimation of fair value

The Group has obtained independent valuation of its freehold land located at Anjar and flat located at Mumbai and office located in Delhi based on current prices in an active market for properties of similar nature. The fair values of investment property have been determined by an independent valuer. The main inputs used are the rental growth rates and a study of the micro market in discussion with industry experts. Resulting fair value estimate for investment property are included in level 3.

5. INTANGIBLE ASSETS

Carrying amounts	Intangible asse (Software		
Year ended March 31, 2021			
Gross carrying amount			
Balance as at April 01, 2020	209.30		
Addition pursuant to business combination (refer note 56)	38.47		
Additions	15.44		
Gross carrying amount as at March 31, 2021	263.21		
Year ended March 31, 2022			
Gross carrying amount			
Additions	5.74		
Gross carrying amount as at March 31, 2022	268.95		
Accumulated amortisation	Intangible assets (Software)		
Year ended March 31, 2021			
Balance as at April 01, 2020	120.41		
Addition pursuant to business combination (refer note 56)	8.69		
Amortisation charge during the year	39.77		
Accumulated amortisation as at March 31, 2021	168.87		
Year ended March 31, 2022			
Amortisation charge during the year	39.40		
Accumulated amortisation as at March 31, 2022	208.27		

Notes annexed to and forming part of the consolidated balance sheet as at March 31, 2022 and the consolidated statement of profit and loss for the year ended March 31, 2022

(All amounts in Rupees (Rs.) million, unless otherwise stated)

Accumulated amortisation	Intangible assets (Software)
Net carrying amount of Intangible assets	
As at March 31, 2021	94.34
As at March 31, 2022	60.68
Intangible assets under development (IAUD)	
Opening balance as at April 01, 2020	8.13
Additions	3.00
Capitalisation	11.13
Closing balance as at March 31, 2021	-
Opening balance as at April 01, 2021	-
Additions	9.02
Capitalisation	-
Closing balance as at March 31, 2022	9.02

Intangible assets under development ageing:

Ageing for intangible assets under development as at March 31, 2022 is as follows:

Intangible assets under development ageing	Amount in IAUD for a period of			Total
	Less than 1 year	2-3 years	More than 3 years	
Project in progress	9.02	-	-	9.02
Projects temporarily suspended	-	-	-	-
Total	9.02	-	-	9.02

Notes

Contractual obligations:

Refer note 46 for disclosure of contractual commitments for the acquisition of intangible assets.



Notes annexed to and forming part of the consolidated balance sheet as at March 31, 2022 and the consolidated statement of profit and loss for the year ended March 31, 2022

(All amounts in Rupees (Rs.) million, unless otherwise stated)

6. INVESTMENTS ACCOUNTED FOR USING THE EQUITY METHOD (REFER NOTE 51(C))

	As at March 31, 2022	As at March 31, 2021
Investments in equity instruments of associates and joint ventures (fully paid up) (refer note 50 and 52)		
Measured at amortised costs		
Quoted		
East Pipes Integrated Company for Industry (formerly known as Welspun Middle East Pipes Company) (refer note 51)	3,492.27	4,808.67
7,351,471 (March 31, 2021 : 10,502,100) equity shares of SAR 10 each		
Unquoted		
Welspun Wasco Coatings Private Limited		
25,465,014 (March 31, 2021: 25,465,014) equity shares of ₹ 10 each	-	-
Welspun Captive Power Generation Limited (refer note 56)	772.52	-
6,705,693 (March 31, 2021: Nil) equity shares of ₹ 10 each		
Total investments accounted for using the equity method	4,264.79	4,808.67
Aggregate amount of quoted investments and market value thereof	11,574.62	-
Aggregate amount of quoted investments	3,492.27	-
Aggregate amount of unquoted investments	772.52	4,808.67

7. INVESTMENTS

7(a) Non-current investments

Unquoted (refer note 50)

Investment carried at fair value through profit and loss (fully paid up)

		As at March 31, 2022	As at March 31, 2021
I.	Investment in Non convertible debentures		
	Sintex BAPL Limited (refer note below)		
	91,495 (March 31, 2021: Nil) Debentures of ₹ 100,000 each	3,869.37	-
	Total investment in Non convertible debentures	3,869.37	-
II.	Investment in equity instruments of other entities		
	Welspun Captive Power Generation Limited (refer note 56)		
	Nil (March 31, 2021: 6,705,693) equity shares of ₹ 10 each	-	805.48
	Welassure Private Limited		
	1,900 (March 31, 2021: 1,900) equity shares of ₹ 10 each	1.16	1.16
	Welspun Global Services Limited		
	1,900 (March 31, 2021: 1,900) equity shares of ₹ 10 each	0.02	0.02
	Total investment in equity instruments of other entities	1.18	806.66

Notes annexed to and forming part of the consolidated balance sheet as at March 31, 2022 and the consolidated statement of profit and loss for the year ended March 31, 2022

(All amounts in Rupees (Rs.) million, unless otherwise stated)

	As at	As at
Investment carried at fair value through profit or loss	March 31, 2022	March 31, 202
(fully paid up) In government securities at amortised cost:		
National Saving Certificates	0.06	0.06
Total investment in other entity	0.06	0.06
Total non-current investments	3,870.61	806.72
Aggregate amount of unquoted investments	3,870.55	806.66

Note:

Pursuant to the approval of transaction by board of directors held during the year, the Company on March 31, 2022, has acquired 91,495 of non convertible debentures of Sintex BAPL Limited for purchase consideration of ₹ 3,869.37. This transaction is with unrelated party and the transaction is with Fair value supported by third party valuation report.

Subsequent to the year end the Company has acquired following securities: Non-convertible debentures of Sintex BAPL Limited having a face value of ₹ 100,000 each (the "NCDs") for a purchase price of ₹ 162.60.

7(b) Current investments

	As at	As at
	March 31, 2022	March 31, 2021
Bonds	13,248.30	8,841.14
Government securities	504.25	1,009.72
Mutual funds	1,179.26	1,659.81
Total current investments	14,931.81	11,510.67

Unquoted

Investment carried at fair value through profit and loss

I. Investments in bonds

	Face Value	As at March 31, 2022		2 As at March 31, 2	
	in Rupees	Units	Amount	Units	Amount
10.25% ECL Finance Limited Perpetual	1000000	48	24.00	50	25.00
8.45% Jorabat Shillong Expressway	100000	2,191	-	2,191	-
Limited 31/01/2030					
8.45% Jorabat Shillong Expressway	100000	1,444	-	1,444	-
Limited 28/02/2020					
8.45% Jorabat Shillong Expressway	100000	1,118	-	1,118	-
Limited 01/03/2023					
5.36% Hindustan Petroleum Corporation	1000000	50	49.33	50	50.00
Limited (Series iii) 11/04/2025					
5.40% Indian Oil Corporation Limited (Series	1000000	-	-	50	50.00
xviii) 11/04/2025					
7.49% Power Grid Corporation of India	600000	-	-	581	190.65
Limited 25/10/2024					
6.28% Power Grid Corporation Of India	1000000	50	47.94	50	50.00
Limited Bonds (Series Ixviii) 11/04/2031					



Notes annexed to and forming part of the consolidated balance sheet as at March 31, 2022 and the consolidated statement of profit and loss for the year ended March 31, 2022

	Face Value	As at March 31, 2022		As at Marc	h 31, 2021	
	in Rupees	Units	Amount	Units	Amount	
6.79% Bharat Sanchhar Nigam	4000000	-	-	341	341.85	
Limited 23/09/2030						
6.79% Bharat Sanchhar Nigam	1000000	50	48.79	-	-	
Limited 23/09/2030						
6.29% NTPC Limited Bonds	1000000	250	239.06	200	200.10	
(Series 71) 11/04/2031						
6.75% Housing And Urban Development	1000000	50	49.40	50	50.31	
Corporation Limited Bonds						
(Series D) 29/05/2030						
7.10% ICICI Bank Limited Bonds (Series	1000000	_	-	250	258.50	
Dfe20T2) 17/02/2030						
7.50% NHPC Limited Bonds (SERIES Y -	200000	1,000	211.31	1,000	215.72	
STRPP 1) 07/10/2025						
6.11% Bharat Petroleum Corporation	2000000	-	_	250	248.75	
Limited 06/07/2025						
6.65% FCI Govt. Fully Serviced Bonds	2000000	_	_	329	329.00	
(Series ix) 23/10/2030						
6.65% FCI Govt. Fully Serviced Bonds	1000000	700	684.25	-	-	
(Series ix) 23/10/2030						
8.15% Bank Of Baroda P. 13/06/2026	1000000	-	_	100	99.50	
8.50% Canara Bank Perpetual	1000000	_	_	350	348.25	
Bonds (Series iii)						
6.41% IRFC Limited (Series 152) 11/04/2031	1000000	150	144.64	200	198.30	
8.44% Indian Bank Ltd Perpetual 08/12/2025	1000000	391	395.61	55	54.84	
4.50% Oil and Natural Gas Corporation	1000000	-	-	309	309.00	
Limited (Series iv) 09/02/2024						
6.49% National Bank For Agriculture And	1000000	-	-	10	9.98	
Rural Development Govt. Fully Serviced						
Bonds (Series Pmay-G Pd3) 30/12/2030						
6.45% Rec Limited Govt. Fully Serviced	2000000	_	_	379	378.62	
Bonds 07/01/2031						
6.80% State Bank Of India	2000000	-	-	353	352.82	
(Series I) 21/08/2035						
6.05% NLC India Limited (Series I) 12/02/2026	1000000	-	-	250	249.50	
7.00% Power Finance Corporation Limited	1000	247,000	251.25	146,000	146.93	
(Series iv) 22/01/2031						
6.50% National Highways Authority of India	1000000	250	242.18	250	251.13	
(Series-iv- Etf-ii) 11/04/2031						
6.86% NHPC Limited (Series Ac -	100000	-	-	100	10.00	
STRPP 5) 12/02/2031						
6.86% NHPC Limited (Series Ac -	100000	-	-	100	10.00	
STRPP 6) 12/02/2032						
6.86% NHPC Limited (Series Ac -	100000	_	-	100	10.00	
STRPP 7) 11/02/2033						
6.86% NHPC Limited (Series Ac -	100000	-	-	100	10.00	
STRPP 8) 10/02/2034						
6.86% NHPC Limited (Series Ac -	100000	-	-	100	10.00	

Notes annexed to and forming part of the consolidated balance sheet as at March 31, 2022 and the consolidated statement of profit and loss for the year ended March 31, 2022

	Face Value	As at March 31, 2022		As at Marc	larch 31, 2021	
	in Rupees	Units	Amount	Units	Amount	
6.86% NHPC Limited (Series Ac - STRPP 10) 12/02/2036	100000	-	-	100	10.00	
8.75% Axis Bank Limited Sr-28 Ncd	1000000	-	-	100	101.32	
Perpetual Fvrs10Lac						
8.25% Bank Of Baroda Sr Xii Bd	1000000	20	20.19	8	7.94	
Perpetual Fvrs10Lac						
8.70% Bank Of Baroda Series X NCD	1000000	-	-	250	251.15	
Perpatual Fvrs10Lac						
5.62% Export Import Bank Of India Sr W 01	1000000	-	-	250	249.43	
Bd 20Ju25 Fvrvs10Lac						
7.22% Export Import Bank Of India Sr-U-04 Bd 03Ag27 Fvrs10Lac	1000000	-	-	50	51.92	
7.03% Hindustan Petroleum	1000000	250	252.73	250	256.07	
Corporation Limited 2030						
"8.37% Housing and Urban	1000000	-	-	250	275.40	
Development						
Corporation Limited 2029"						
5.59% Housing and Urban	1000000	250	248.70	-	-	
Development Corporation Limited 2025						
7.55% Indian Railway Finance	1000000	150	155.41	150	158.52	
Corporation Limited 2030						
5.60% Indian Oil Corporation Limited 2026	1000000	-	-	50	49.37	
5.50% Indian Oil Corporation Limited 2025	1000000	150	147.81	300	296.64	
6.40% Oil and Natural Gas	1000000	-	-	100	100.00	
Corporation Limited 2031						
7.05% National Housing Bank 2024	1000000	-	-	350	367.99	
6.43% National Thermal Power	1000000	100	96.59	200	198.90	
Corporation Limited 2031						
5.45% National Thermal Power	1000000	-	-	50	49.33	
Corporation Limited 2025						
6.85% National Bank for Agriculture and Rural	1000000	-	-	200	201.50	
Development 2031						
6.85% National Bank for Agriculture and Rural	1000000	50	49.52	-	-	
Development 2032						
7.69% National Bank for Agriculture and Rural	1000000	-	-	50	53.23	
Development 2024						
6.85% Power Grid Corporation of	1000000	-	-	200	208.84	
India Limited 2025						
7.75% Power Finance	1000000	-	-	50	52.49	
Corporation Limited 2030						
7.25% Punjab National Bank 2030	1000000	-	-	400	395.11	
6.80% Nuclear Power Corporation of	1000000	-	-	150	150.68	
India Limited 2031						
5.24% Small Industries Development	1000000	50	50.00	400	401.78	
Bank of India 2024	1000====		0=0==			
5.57% Small Industries Development	1000000	250	250.00	-	-	
Bank of India 2025						



Notes annexed to and forming part of the consolidated balance sheet as at March 31, 2022 and the consolidated statement of profit and loss for the year ended March 31, 2022

	Face Value	As at March 31, 2022		As at Marc	h 31, 2021
	in Rupees	Units	Amount	Units	Amount
5.59% Small Industries Development	1000000	250	250.00	-	-
Bank of India 2025					
5.70% Small Industries Development	1000000	250	250.00	-	-
Bank of India 2025					
8.64% Union Bank of India 2026	1000000	8	80.41	25	250.00
8.85% HDFC 2022	1000000	_	-	239	244.78
5.63% National Bank for Agriculture and Rural Development 2025	1000000	750	749.63	-	-
6.44% National Bank for Agriculture and Rural Development 2030	1000000	150	145.85	-	-
5.85% Rural Electrification	1000000	50	49.73		
	1000000	50	49.73	-	_
Corporation Limited 2025	1000000	100	10.4.07		
6.92% Rural Electrification	1000000	186	184.87	-	-
Corporation Limited 2032	1000000		40.70		
6.09% Hindustan Petroleum	1000000	50	49.76	-	-
Corporation Limited 2027	100000	050	0.40.00		
6.14% Indian Oil Corporation Limited 2027	1000000	250	249.00	-	
6.45% ICICI 2028	1000000	205	201.89	-	-
6.69% National Thermal Power Corporation Limited 2031	1000000	500	490.75	-	-
6.92% Indian Railway Finance	1000000	100	99.66	-	_
Corporation Limited 2031					
6.92% Power Finance	1000000	250	248.46	-	_
Corporation Limited 2032					
7.10% Punjab National Bank 2031	1000000	25	250.25	-	-
7.14% Bank Of India 2031	1000000	28	280.00	-	-
7.09% Food Corporation of India Govt. 2031	1000000	40	39.81	-	_
7.17% Power Finance	1000000	24	24.81	_	_
Corporation Limited 2025					
7.17% India Infrastructure Finance	1000000	370	370.00	_	_
Company Limited 2032					
7.32% India Grid Trust 2031	1000000	99	99.00	-	_
7.40% Rural Electrification	1000000	10	10.38	_	_
Corporation Limited 2024					
7.48% Mangalore Refinery and	1000000	471	481.61	_	_
Petrochemicals Limited 2032					
7.49% National Highways	1000000	150	154.66	_	_
Authority of India 2029					
7.55% State Bank of India 2026	10000000	70	694.75	_	_
7.72% State Bank of India 2026	10000000	13	129.84	_	_
7.73% State Bank of India 2025	1000000	50	50.00	_	_
7.74% State Bank of India 2025	1000000	73	73.13		
7.79% Power Finance	1000000	410	429.72		
Corporation Limited 2030	100000	710	TZJ./Z		
8.00% Bank of Baroda 2027	10000000	40	404.00	_	
8.05% Canara Bank 2026	10000000	20	200.00		
8.07% Canara Bank 2027	10000000	25			
8.50% Canara Bank 2025	10000000		249.60		
7.60% Food Corporation of India 2030	1000000	168	169.97 51.42		
		50			
8.40% Punjab National Bank 2026	1000000	35	349.02	_	

Notes annexed to and forming part of the consolidated balance sheet as at March 31, 2022 and the consolidated statement of profit and loss for the year ended March 31, 2022

(All amounts in Rupees (Rs.) million, unless otherwise stated)

	Face Value	As at March 31, 2022		As at Marc	arch 31, 2021
	in Rupees	Units	Amount	Units	Amount
8.50% Punjab National Bank 2027	10000000	34	344.25	-	-
9.35% Punjab National Bank 2024	1000000	39	39.24	-	-
8.40% Union Bank of India 2026	10000000	44	444.40	-	-
7.62% Export Import Bank Of India 2026	1000000	25	26.32	-	-
5.20% Export Import Bank Of India 2025	1000000	150	150.00	-	-
5.40% Export Import Bank Of India 2025	1000000	150	150.00	-	-
4.45% Citigroup Inc 09/29/2027	7579	25,000	195.75	-	-
2.25% Export-Import Bank of India 01/13/2031	7579	32,000	207.87	-	-
2.50% Golub Cap Bdc Inc Make	7579	30,000	209.17	-	-
Whole 08/24/2026					
1.80% State Bank of India (london)	7579	5,000	35.08	-	-
MTN REG 07/13/2026					
3.95% Synchrony Financial Note Call Make	7579	30,000	225.53	-	-
Whole 12/01/2027					
Total Investments in bonds		383,624	13,248.30	160,882	8,841.14

Unquoted

Investment carried at fair value through profit and loss

II. Investments in government securities

	Face Value	As at March 31, 2022		As at Marc	arch 31, 2021	
	in Rupees	Units	Amount	Units	Amount	
6.90% Gujarat SDL 2030	100	-	_	2,490,000	250.39	
7.29% Gujarat SDL 2032	100	5,000,000	504.25	-	-	
5.85% Government of India 2030	100	-	-	2,500,000	244.45	
7.17% Government of India 2028	100	-	-	2,500,000	261.50	
7.02% Maharashtra 2029	100	-	_	2,500,000	253.38	
Total Investments in bonds		5,000,000	504.25	9,990,000	1,009.72	

Unquoted

Investment carried at fair value through profit and loss

III. Investments in mutual funds

	As at Marci	h 31, 2022	As at Marc	h 31, 2021
	Units	Amount	Units	Amount
SBI Liquid Fund Direct Plan - Growth	-	-	17,920	57.73
ABSL Liquid Fund Direct Plan - Growth	175,445	60.20	156,901	52.02
ABSL Money Manager Fund Direct Growth	-	-	870,518	249.99
ABSL Overnight - Direct Growth plan	-	-	179,712	200.01
HDFC Money Market Fund Direct Growth plan	-	_	55,890	250.05
Kotak Money Market Fund Direct Growth plan	-	-	71,757	249.98
Kotak Liquid - Direct Growth plan	-	-	36,068	150.01
SBI Savings Fund - Direct Growth plan	-	-	7,310,474	249.98
Union Liquid Fund - Direct Growth plan	-	-	100,923	200.04
Nippon India Overnight Fund - Direct Growth plan	258,263	893.94	-	-
SBI Overnight Fund -Direct Growth Plan	1,752,904	200.04	-	-
ICICI Prudential Overnight Fund - Dir - Growth	218,842	25.08	-	-
Total investments in mutual funds	2,405,454	1,179.26	8,800,163	1,659.81
Aggregate amount of unquoted investments		14,931.81		11,510.67
		14,931.81		11,510.67



Notes annexed to and forming part of the consolidated balance sheet as at March 31, 2022 and the consolidated statement of profit and loss for the year ended March 31, 2022

(All amounts in Rupees (Rs.) million, unless otherwise stated)

8. LOANS

	As at March 31, 2022	As at March 31, 2021
8(a) Non-current		
Unsecured, considered doubtful		
Loans to joint ventures (refer note 50 and 51)	247.01	247.01
Less: Allowance for doubtful loans	(247.01)	(247.01)
Total non-current loans	-	-
8(b) Current		
Unsecured, considered good		
Loans to related party (refer note 50)	-	9.41
Loans to employees	2.98	3.27
Total current loans	2.98	12.68
Total loans	2.98	12.68

9. OTHER FINANCIAL ASSETS

	As at March 31, 2022	As at March 31, 2021
9(a) Non-current	March 51, 2022	March 31, 2021
Secured, considered Good		
Security deposits		
Other*	38.65	49.72
Unsecured, considered good		
Security deposits		
Related parties (refer note 50)	83.92	93.92
Other parties	748.12	86.91
Margin money deposits (refer note 15(b))	13.41	7.19
Total non-current other financial assets	884.10	237.74
9(b) Current		
Secured		
Security deposits		
Other*	11.07	10.28
	11.07	10.28
Unsecured, considered good		
Security deposits		
Related parties (refer note 50)	9.92	15.52
Other parties	729.88	97.04
	739.80	112.56
Interest accrued on		
Loans to related parties (refer note 50)	-	21.18
Current investments	274.54	235.50
	293.93	256.68
Other receivables from		
Related parties (refer note 50)	74.89	65.56
Receivable on sale of discontinued operations (refer note 54)	-	8,059.54
Other parties	2.34	44.60
	77.23	8,169.70

Notes annexed to and forming part of the consolidated balance sheet as at March 31, 2022 and the consolidated statement of profit and loss for the year ended March 31, 2022

(All amounts in Rupees (Rs.) million, unless otherwise stated)

	As at	As at
	March 31, 2022	March 31, 2021
Derivatives designated as hedges		
Forward contracts	29.51	3.46
Derivatives not designated as hedges		
Forward contracts	7.37	12.06
	36.88	15.52
Unapplied advance with asset management company for purchase	-	100.00
of mutual funds units		
Total current other financial assets	1,158.91	8,664.74
Total other financial assets	2,043.01	8,902.48

10. DEFERRED TAX ASSETS (NET) (REFER NOTE 38)

	As at March 31, 2022	As at March 31, 2021
The balance comprises temporary differences attributable to:		
Deferred tax asset		
Employee benefits obligations	0.22	0.20
Allowance for doubtful debts and advances	0.01	0.22
Property, plant and equipment	0.18	0.18
Lease liability (net of right-of-use asset)	-	0.08
Others	-	8.94
	0.41	9.62
Set-off of deferred tax liabilities pursuant to set-off provisions		
Deferred tax liabilities		
Fair valuation on investment	0.07	0.06
Others	-	8.92
	0.07	8.98
Total deferred tax assets (net)	0.34	0.64

11. OTHER ASSETS

	As at March 31, 2022	As at March 31, 2021
11(a) Non-current		
Capital advances	839.55	618.73
Less: Allowance for doubtful capital advances	(0.90)	(0.90)
	838.65	617.83
Balance with statutory authorities	1,870.40	488.17
Less: Allowance for doubtful balance with statutory authorities	(295.39)	(340.85)
	1,575.01	147.32
Advance to suppliers	28.12	8.92
Less: Allowance for doubtful balance with vendors	(26.87)	(8.92)
	1.25	-
Prepaid expenses	39.51	7.80
Others*	107.34	107.34
Total other non-current assets	2,561.76	880.29

^{*}Represents amount recoverable from employees towards employees' contribution for provident fund (refer note 40)



Notes annexed to and forming part of the consolidated balance sheet as at March 31, 2022 and the consolidated statement of profit and loss for the year ended March 31, 2022

(All amounts in Rupees (Rs.) million, unless otherwise stated)

	As at March 31, 2022	As at March 31, 2021
(b) Current		
Balance with statutory authorities	459.09	346.75
Advance to suppliers		
Unsecured, considered good		
Related parties (refer note 50)	0.62	-
Others	891.97	170.14
Less: Allowance for doubtful balance with vendors	(18.95)	(19.44)
	873.64	150.70
Prepaid expenses	249.79	280.66
Advance to employees	2.74	2.20
Government grant receivable (refer note 62)	-	197.99
Export benefit receivable	88.85	128.01
Others	21.84	14.98
Total other current assets	1,695.95	1,121.29
Total other assets	4,257.71	2,001.58

^{*}Secured by residuary charge on current assets of related party

12. INVENTORIES (REFER NOTE 19(B))

	As at	As at
	March 31, 2022	March 31, 2021
Raw materials	3,710.67	2,004.14
Goods-in-transit for raw materials	730.50	50.23
Work-in-progress	686.79	333.35
Finished goods	3,370.46	8,163.97
Stores and spares	1,696.13	1,578.21
Total inventories	10,194.55	12,129.90

13. TRADE RECEIVABLES (REFER NOTE 19(B))

	As at March 31, 2022	As at March 31, 2021
Trade receivables from related parties (refer note 50)	27.21	56.52
Trade receivables from others	8,396.34	7,028.75
Less: Allowance for doubtful debts (net)	(298.00)	(397.23)
Total receivables	8,125.55	6,688.04
Break-up of security details		
Unsecured, considered good	8,125.55	6,688.04
Unsecured, considered doubtful	298.00	397.23
Total	8,423.55	7,085.27
Less: Allowance for doubtful debts (net)	(298.00)	(397.23)
Total trade receivables	8,125.55	6,688.04

Notes annexed to and forming part of the consolidated balance sheet as at March 31, 2022 and the consolidated statement of profit and loss for the year ended March 31, 2022

(All amounts in Rupees (Rs.) million, unless otherwise stated)

Ageing for trade receivables as at March 31, 2022 is as follows:

Particulars	Unbilled	billed Not Due	Outstanding for following periods from due date of receipt			Total		
			Less than 6 months	6 months -1 year	1-2 years	2-3 years	More than 3 years	
Undisputed								
trade receivables								
(i) considered good	626.11	2,813.98	4,004.03	681.43	-	_	_	8,125.55
(ii) considered doubtful	-	-	250.20	3.30	-	_	_	253.50
Disputed								-
trade receivables								
(i) considered doubtful	-	-	-	-	-	-	44.50	44.50
Total	626.11	2,813.98	4,254.23	684.73	-	-	44.50	8,423.55

Ageing for trade receivables as at March 31, 2021 is as follows:

Particulars	Unbilled	Not Due	Ot	itstanding fo from due o	-			Total
		-	Less than 6 months	6 months -1 year	1-2 years	2-3 years	More than 3 years	
Undisputed trade receivables							-	
(i) considered good	381.15	3,202.89	2,818.11	285.89	-	-	-	6,688.04
(ii) considered doubtful	-	-	349.74	2.99	-	-	-	352.73
Disputed trade receivables								-
(i) considered doubtful	-	_	-	-	-	-	44.50	44.50
Total	381.15	3,202.89	3,167.85	288.88	-	-	44.50	7,085.27

Note:

The Group's trade receivable do not carry a significant financing element. Accordingly the Group has adopted a simplified approach for measurement of expected credit loss.

14. CASH AND CASH EQUIVALENTS

	As at	As at
	March 31, 2022	March 31, 2021
Cash on hand	1.29	1.34
Balances with banks		
In current accounts	5,112.54	1,696.66
Deposits with maturity of less than three months	1,288.31	-
Total cash and cash equivalents	6,402.14	1,698.00

15. BANK BALANCES OTHER THAN CASH AND CASH EQUIVALENTS

	As at March 31, 2022	As at March 31, 2021
Deposits with original maturity of more than three months but less than twelve months	-	15.07
Unclaimed dividend (refer note (a) below)	8.51	6.41
Margin money deposits (refer note (b) below)	604.21	869.44
Total bank balances other than cash and cash equivalents	612.72	890.92



Notes annexed to and forming part of the consolidated balance sheet as at March 31, 2022 and the consolidated statement of profit and loss for the year ended March 31, 2022

(All amounts in Rupees (Rs.) million, unless otherwise stated)

- (i) There are no amounts due for payment to the Investor Education and Protection Fund under Section 125 of the Companies Act, 2013 as at the year end. This amount represents restricted cash.
- (ii) Fixed deposits of ₹ 179.61 (March 31, 2021: ₹ 289.68) represent earmarked balances with banks (refer note 9(a)).

16. CURRENT TAX ASSETS (NET)

	As at	As at
	March 31, 2022	March 31, 2021
Opening balance of current tax liability transferred (refer note 26)	0.56	3.55
Less: Current tax payable for the year	-	(8.48)
Add: Taxes paid net of refunds (including tax deducted at source)	21.49	9.37
Closing balance	22.05	4.43

17. ASSETS AS HELD FOR SALE

	As at March 31, 2022	As at March 31, 2021
Assets held for sale*	15.32	-
Total assets held for sale	15.32	-

^{*} It represents land held for sale

18. EQUITY SHARE CAPITAL AND OTHER EQUITY

18(a) Share capital

	Equity shares			Equity shares			Prefe	rence share:	es	
	Number	Par value	Amount	Number	Par value	Amount				
	of Shares			of Shares						
Authorised share capital										
As at April 01, 2020	304,100,000	5	1,520.50	98,000,000	10	980.00				
Increase/ (decrease)	-	-	-	-		-				
during the year										
As at March 31, 2021	304,100,000	5	1,520.50	98,000,000	10	980.00				
Increase/ (decrease)	-	-	-	302,000,000	10	3,020.00				
during the year										
As at March 31, 2022	304,100,000	5	1,520.50	400,000,000	10	4000.00				

		Number	Amount
		of shares	
i)	Movement in equity shares capital		
	Issued, subscribed and paid up capital		
	As at April 01, 2020	260,884,395	1,304.43
	Increase/ (decrease) during the year	-	-
	As at March 31, 2021	260,884,395	1,304.43
	Increase/ (decrease) during the year	-	-
	Share issued on exercise on employee stock options (refer note 60)	65,000	0.32
	As at March 31, 2022	260,949,395	1,304.75

Notes annexed to and forming part of the consolidated balance sheet as at March 31, 2022 and the consolidated statement of profit and loss for the year ended March 31, 2022

(All amounts in Rupees (Rs.) million, unless otherwise stated)

ii) Terms and rights attached to shares Equity shares

The Company has only one class of equity shares having a par value of ₹ 5 per share. Each holder of equity shares is entitled to one vote per share. The dividend when proposed by the board of directors is subject to the approval of the shareholders in the ensuing annual general meeting except in case of interim dividend.

In the event of liquidation of the company the holders of the equity shares will be entitled to receive remaining assets of the company after distribution of preferential amounts. The distribution will be in proportion to the number of equity shares held by the shareholders.

Preference shares

Preference shares does not carry any voting rights in the company, except as provided in the Companies Act, 2013. Preference share will have priority over equity shares in the payment of dividend and repayment of capital.

Increase in authorized preference share capital is pursuant to the Scheme (refer note 56).

iii) Details of shareholders holding more than 5% shares in the Company

As at March 31, 2022	No. of shares	% holding
Equity shares held by		
Balkrishan Goenka, Trustee of Welspun Group Master Trust	117,063,807	44.86%
As at March 31, 2021	No. of shares	% holding
Equity shares held by		
Balkrishan Goenka, Trustee of Welspun Group Master Trust	117,063,807	44.87%

Details of Shareholding of Promoters

Name of the promoter	As at	As at March 31, 2022 As at March 31, 2021			As at March 31, 20		
	Number of shares	% of total number of shares	Percentage of change during the year	Number of shares	% of total number of shares	Percentage of change during the year	
Rajesh R. Mandawewala	200	0.00%	-	200	0.00%	-	
Balkrishan Gopiram Goenka	140	0.00%	-	140	0.00%	-	
Dipali B. Goenka	2	0.00%	-	2	0.00%	-	
Aryabhat Vyapar Private Limited	6,915,000	2.65%	-	6,915,000	2.65%	-	
Welspun Investments and Commercials Limited	6,523,000	2.50%	-	6,523,000	2.50%	-	
Balkrishan Goenka, trustee of Welspun Group Master Trust	117,063,807	44.86%	-0.01%	117,063,807	44.87%	2.53%	
B. K. Goenka Family Trust (Balkrishan Goenka)	5	0.00%	-	5	0.00%	-	
Total	130,502,154	50.01%		130,502,154	50.02%		



Notes annexed to and forming part of the consolidated balance sheet as at March 31, 2022 and the consolidated statement of profit and loss for the year ended March 31, 2022

(All amounts in Rupees (Rs.) million, unless otherwise stated)

Other Equity

		As at March 31, 2022	As at March 31, 2021
18(b) Reserves and surplus		
	(i) Capital reserve	1,503.73	1,503.73
	ii) Securities premium	10,077.87	10,055.59
	(iii) Debenture redemption reserve	90.00	135.00
	(iv) General reserve	1,102.55	994.44
	(v) Equity settled share based payments	100.79	122.56
	(vi) Capital redemption reserve	21.78	21.78
	(vii) Retained earnings	28,255.23	25,197.10
	(viii) Equity Component of Borrowings		55.31
	Total reserves and surplus	41,151.95	38,085.51
		As at March 31, 2022	As at March 31, 2021
(i)	Capital reserve		
	Opening balance	1,503.73	154.71
	Addition pursuant to business combination (refer n	ote 56) -	1,349.02
	Closing balance	1,503.73	1,503.73
(ii)	Securities premium		
	Opening balance	10,055.59	7,183.71
	Addition pursuant to business combination (refer n	ote 56) -	2,869.13
	Share issued on exercise on employee stock option (refer note 60)		2.75
	Closing balance	10,077.87	10,055.59
(iii)	Debenture redemption reserve		
	Opening balance	135.00	505.84
	Transfer to general reserve	(45.00)	(370.84)
	Closing balance	90.00	135.00
(iv)	General reserve		
	Opening balance	994.44	621.73
	Transfer from debenture redemption reserve	45.00	370.84
	Transfer from Equity Component of Borrowings	55.31	
	Transfer from equity settled share based payments		1.87
	Closing balance	1,102.55	994.44
(v)	Equity settled share based payments (refer note 6		334144
(*)	Opening balance	122.56	106.72
	Employee share-based expense	6.10	21.43
	Employee share-based options lapsed Transferred to securities premium/ share capital or	(7.80) exercise (20.07)	(5.59)
	of stock options Closing balance	100.79	122.56
	Civaling balance	100.79	122.30

Notes annexed to and forming part of the consolidated balance sheet as at March 31, 2022 and the consolidated statement of profit and loss for the year ended March 31, 2022

		As at March 31, 2022	As at March 31, 2021
(vi)	Capital redemption reserve		
	Opening balance	21.78	21.78
	Closing balance	21.78	21.78
(vii)	Retained earnings		
	Opening balance	25,197.10	20,531.19
	Addition pursuant to business combination (refer note 56)	-	(2,885.78)
	Profit for the year	4,388.00	7,675.83
	Items of other comprehensive income recognised directly in retained earnings		
	Remeasurements of post employment benefit obligations, net of tax (refer note 39)	14.04	15.35
	Share of OCI of joint ventures [excluding share of NCI ₹ (0.48) (March 31, 2021: ₹ (1.01))]	(4.34)	(9.05)
	Share issue expenses during the year	(34.82)	-
	Dividend on equity shares	(1,304.75)	(130.44)
	Dividend distribution tax	-	
	Transfer to debenture redemption reserve	-	
	Transfer from equity settled share based payments	-	
	Transfer to general reserve		
	Closing balance	28,255.23	25,197.10
(viii)	Equity Component of Borrowings		
	Opening balance	55.31	-
	Equity Component of Borrowing	-	55.31
	Transfer to general reserve	(55.31)	
	Closing balance	-	55.31
Othe	r reserves	As at March 31, 2022	As at March 31, 2021
18(c)	Other reserves		
	(i) Cash flow hedging reserve	(128.74)	(25.10)
	(ii) Foreign currency translation reserve	1,955.15	1,456.19
	Total other reserves	1,826.41	1,431.09
(i)	Cash flow hedging reserve		
	Opening balance	(25.10)	(81.37)
	Amount recognised in cash flow hedging reserve during the year (net)	(309.96)	56.32
	Gain/ (loss) transferred to statement of profit and loss (net)	156.34	(13.36)
	Hedging loss transferred to inventory	16.63	31.20
	Income tax on amount recognised in cash flow hedging reserve	33.35	(17.89)
	Closing balance	(128.74)	(25.10)
(ii)	Foreign currency translation reserve	(120.74)	(23.10)
(11)	Opening balance	1,456.19	1,788.79
	Movement during the year (net) [excluding share of NCI ₹ 13.51	498.96	(332.60)
	(March 31, 2021: ₹ (8.66)] (refer note 51)	1.055.15	1 456 10
	Closing balance	1,955.15	1,456.19



Notes annexed to and forming part of the consolidated balance sheet as at March 31, 2022 and the consolidated statement of profit and loss for the year ended March 31, 2022

(All amounts in Rupees (Rs.) million, unless otherwise stated)

	As at March 31, 2022	As at March 31, 2021
18(d) Share application money pending allotment		
Share application money pending allotment (refer note 60)	6.50	6.50
Share allotment during the year	(6.50)	-
Total share application money pending allotment	-	6.50

Nature and purpose of other equity

(i) Capital reserve

Capital reserve will be utilised in accordance with the provisions of the Companies Act, 2013.

(ii) Securities premium

Securities premium is used to record the premium on issue of shares. The reserve is utilised in accordance with the provisions of the Companies Act, 2013.

(iii) Debenture redemption reserve

The Companies Act, 2013 requires companies that issue debentures to create a debenture redemption reserve from annual profits until such debentures are redeemed. The amounts credited to the debenture redemption reserve may not be utilised except to redeem debentures.

(iv) General reserve

General Reserve represents appropriation of profit by the Company. General reserve is created by a transfer from one component of equity to another and is not an item of other comprehensive income.

(v) Cash flow hedging reserve

The cash flow hedging reserve represents the cumulative effective portion of gains or losses arising on changes in fair value of designated portion of hedging instruments entered into for cash flow hedges. The cumulating gain or loss arising on changes in the fair value of the designated portion of hedging instruments that are recognised and accumulated under the heading of cash flow reserve will be reclassified to statement of profit and loss only when the hedged transaction affects the profit or loss or included as a basis adjustment to the non-financial hedged item.

(vi) Equity settled share based payments (refer note 60)

Share options outstanding account is used to recognise the grant date fair value of options issued to employees under "WELSOP" Employee stock option plan.

(vii) Capital redemption reserve

Capital Redemption Reserve is created equal to the nominal value of the shares purchased pursuant to Buy Back of its own fully paid up equity shares.

(viii) Foreign Currency Translation Reserve

Exchange differences arising on translation of the foreign operations are recognised in other comprehensive income as described in accounting policy and accumulated in a separate reserve within equity. The cumulative amount is reclassified to profit or loss when the net investment is disposed-off.

(ix) Equity Component of Borrowings

It was created upon fair valuation of the loan from shareholder viz. Welspun Steel Limited (WSL - Non steel business) on 31.3.2021. The said loan has been repaid in the current year and hence, the fair value has been amortised in the general reserves.

(x) Retained Earnings

Retained earnings comprises of prior years as well as current year's undistributed earnings after taxes.

Notes annexed to and forming part of the consolidated balance sheet as at March 31, 2022 and the consolidated statement of profit and loss for the year ended March 31, 2022

(All amounts in Rupees (Rs.) million, unless otherwise stated)

19. BORROWINGS

19(a) Non-current borrowings (refer note 19(b) (iv))

	As at March 31, 2022	As at March 31, 2021
Secured		•
Measured at amortised cost		
Redeemable non-convertible debentures [refer note (i) below]	3,987.86	4,343.47
Term loan from a bank [refer note (ii)]	4,890.17	609.82
Unsecured		
Measured at amortised cost		
Redeemable non-convertible debentures [refer note (i) below]	400.00	-
6% Cumulative Redeemable Preference share [refer note (iii)]	3,515.12	-
12% Non-Cumulative Redeemable Preference Shares of ₹10/- each fully paid up [refer note (iv)]	509.04	509.04
Loans from related parties [refer note (v)]	492.50	437.19
Inter Corporate Deposit [refer note (v)]	499.51	-
Total non-current borrowings	14,294.20	5,899.52

(i) Redeemable non-convertible debentures

The debentures are secured by first charge ranking pari passu by way of mortgage of certain movable and immovable property, plant and equipment of the Company.

No. of debentures	Face value (₹)	Redemption date(last instalment)	Rate of interest per annum	As at March 31, 2022	As at March 31, 2021
Secured					
360 (March 31, 2021: 630)@	1,000,000	November 2022	11.00%	360*	630*
1,000 (March 31, 2021: 1,000)	1,000,000	February 2024	6.50%	1000#	1000#
1,000 (March 31, 2021: 1,000)	1,000,000	February 2024	6.50%	1000#	1000#
2,000 (March 31, 2021: 2,000)	1,000,000	February 2026	7.25%	2000#	2000#
Total**				4,360	4,630
Unsecured					
200 (March 31, 2021: Nil)	1,000,000	July 2036	7.90%	200	-
200 (March 31, 2021: Nil)	1,000,000	July 2036	7.90%	200	-
Total**			-	400	-

^{*} it includes Amount of ₹ 360 (March 31, 2021: ₹ 630) which is transferred to current maturities of long term borrowings.

^{**} the above is excluding effective interest rate resulting in decrease in borrowing by ₹ 12.14 (March 31, 2021: ₹ 16.53).

[#] Security charge for these debentures have been created during the year ended March 31, 2022.

[@] with respect to this debenture the charge over the assets of discontinuing business was released vide the debenture trustee's no objection dated March 26, 2021.



Notes annexed to and forming part of the consolidated balance sheet as at March 31, 2022 and the consolidated statement of profit and loss for the year ended March 31, 2022

(All amounts in Rupees (Rs.) million, unless otherwise stated)

(ii) Term loan from Banks

- (a) Term loan from Banks of ₹ Nil (March 31, 2021: ₹ 1,827.75) secured against property, plant and equipment of the Welspun Pipes Inc. and its subsidiaries. The Loan carry interest @ three-month LIBOR + 325 basis point.
- (b) Term loan from financial institution of ₹ 18.33 (March 31, 2021: ₹ 29.49) secured against equipment for which loan was obtained. The loan carry interest @ 4.59% per annum. The loan is repayable in equal monthly installment till September 01, 2023. The loan of ₹ 12.81 (March 31, 2021: 11.81) is transferred to current maturity of long-term borrowings.
- (c) Term loan from financial institution of ₹ 3.67 (March 31, 2021: ₹ 6.12) secured against equipment for which loan was obtained. The loan carry interest @ 2.75% per annum. The loan is repayable in equal monthly installment till July 29, 2023. The loan of ₹ 2.74 (March 31, 2021: ₹ 2.57) is transferred to current maturity of long-term borrowings.
- (d) Vehicle term loan from Bank of ₹ 0.39 (March 31, 2021: ₹ 1.02) secured against vehicle for the Welspun Pipes Inc. and its subsidiaries. The loan carry interest @ 4.50% per annum. The loan is repayable in equal monthly instalment till September 25, 2022. The loan of ₹ 0.39 (March 31, 2021: ₹ 0.72) is transferred to current maturities of long-term borrowings.
- (e) Rupee Term Loan of ₹ 373.9 (Previous year ₹ 400) is secured by way of:
 - i. First Pari Passu charge on Property, Plant and Equipment of the Welspun Specialty Solutions Limited (WSSL) both present and future.
 - ii. Second Pari Passu charge on all current assets of the WSSL both present and future.
 - iii. Pledge of WSSL equity shares 15,88,26,392 (Previous year 15,88,26,392 shares) held by Company
 - iv. Pledge of Fixed Deposit of ₹ 400
 - v) The Loan carry interest at bank base rate/ MCLR / MIBOR plus margin. Loans are repayable in remaining 14 quarterly instalments starting from April 2022 and ending on September 2025.
- (f) Rupee Term Loan of ₹ Nil (Previous year ₹ 247.9) is secured by way of Equitable mortgage charge on all the immoveable and moveable properties of the WSSL both present and future and Second Charge on all current assets on the WSSL.
- (g) Rupee Term Loan from Bank of ₹ 702.83 (Previous year ₹ Nil) is Secured by first charge ranking pari passu on hypothecation of entire plant & machinery of Anjar TMT Steel Private Limited and registered mortgage on leasehold right on land. The term loan is repayable in quarterly installments starting from January 31, 2023 and maturing on January 31, 2029. Interest rate on term loan is 7.95% p.a. (1 % above 6 month State Bank of India MCLR rate)
- (h) Rupee Term Loan from Bank of ₹ 1,109.89 (Previous year ₹ Nil) is Secured by first charge ranking pari passu on hypothecation on all movable and immovable property, plant and machinery, intangible assets, insurance policies of the Welspun DI Pipes Limited both present and future. The capital loan from UBI led consortium of Banks are payable in 10 years door to door. The rate of interest of the consortium lenders are linked to respective bank's MCLR plus spread, such that, applicable rate of interest is linked to 8.30% p.a.
- (i) Rupee Term Loan from Bank of ₹ 2,781.53 (Previous year ₹Nil) is Secured by first charge ranking pari passu on hypothecation on all movable and immovable property, plant and machinery, intangible assets, insurance policies of the Welspun Metallics Limited both present and future. The capital loan from UBI led consortium of Banks are payable in 10 years door to door. The rate of interest of the consortium lenders are linked to respective bank's MCLR plus spread, such that, applicable rate of interest is linked to 8.30% p.a.

Notes annexed to and forming part of the consolidated balance sheet as at March 31, 2022 and the consolidated statement of profit and loss for the year ended March 31, 2022

(All amounts in Rupees (Rs.) million, unless otherwise stated)

(iii) 6% Cumulative Redeemable Preference share

6% Cumulative Redeemable Preference share will be redeemed at the expiry of 18 months from date of issue i.e. March 16,2022, refer note 56.

(iv) 12% Non-Cumulative Redeemable Preference Shares

- a) Details of Preference Shareholders
- i. Reconciliation of the Number of Shares.

Particulars	As at Marc	h 31, 2022	As at March 31, 2021		
Preference Shares : Face value of ₹ 10 each	No of shares	(₹ In Million)	No of shares	(₹ In Million)	
As at beginning of the year	50,904,271	509.00	96,204,271	962.10	
Shares issued during the year	-	-	-	-	
Buyback/forfeiture/reduction shares	-	-	45,300,000	453.00	
Outstanding at the end of the year	50,904,271	509.00	50,904,271	509.00	

ii. Details of Preference Shareholders holding more than 5% shares

Particulars	As at March 3	, 2022	As at March 31, 2021	
Particulars	No of shares	% Held	No of shares	% Held
Right Growth Trading Private Limited	50,904,271	100%	50,904,271	100%

iii. Rights, Preference and Restriction attached to Preference Shares:

- a. The Non-Cumulative Redeemable Preference Shares carry dividend of 12% per annum;
 - During the year March 31, 2021, the terms of Cumulative Redeemable Preference Shares 5,09,04,271 have been varied and therefore post variation the said securities stood modified to 12% Non-Cumulative Redeemable Preference Shares redeemable at par with the tenure being extended for further period 10 years i.e. till February 19, 2033 or earlier. The said preference shares are redeemable on February 19, 2033 or any date before that based on the availability of the cash flow.
- (v) Inter Corporate Deposits and Loan from Related Party is repayable within a period of 2 3 years. The Interest rate varies between 6.00% to 12.00%
- (vi) The borrowing (including current borrowings and current maturities of long-term borrowings) does not Interest accrued but not due on borrowings of ₹ 80.97 (March 31, 2021: ₹ 46.25) and Interest accrued and due on borrowings of ₹ 11.57 (March 31, 2021: ₹ 20.88) which is separately classified under other financial liabilities current.

19(b) Current borrowings (refer note (iii) below)

	As at	As at
	March 31, 2022	March 31, 2021
Secured		
Measured at amortised cost		
Working capital loan from banks (refer note (i))	9.15	1,043.96
Supplier Finance Facility (refer note (i))	30.45	11.44
Buyers' Credit from banks (refer note (ii) below)	87.03	-
Short Term Loan from Banks (refer note (ii) below)	479.38	-
Current maturities of long-term borrowings (refer note 19(a))	464.17	2,172.48
Unsecured		
Measured at amortised cost		
Working capital loan from banks	3,150.00	-
Commercial papers (refer note (iii) below)	1,700.00	500.00
Total current borrowings	5,920.18	3,727.88



Notes annexed to and forming part of the consolidated balance sheet as at March 31, 2022 and the consolidated statement of profit and loss for the year ended March 31, 2022

(All amounts in Rupees (Rs.) million, unless otherwise stated)

Nature of security for current borrowings

(i) Working capital loan from banks and supplier finance facility

Working Capital facilities including Cash credit from banks ₹ 1.49 (March 31, 2021: ₹ 198.14) Secured by first charge ranking pari passu on hypothecation of raw materials, finished goods, work-in-progress, goods-intransit, stores and spares and trade receivables of the Company and second charge on all movable and immovable property, plant and equipment of the Company both present and future.

Welspun Pipes Inc. and its subsidiaries has working capital Loan from Bank of ₹ Nil (March 31, 2021: ₹ 1.47) secured by hypothecation of inventories and trade receivables. The loan is repayable on demand and carries an interest rate of six month LIBOR plus 375 points per annum.

Welspun Pipes Inc. and its subsidiaries has working capital loan from Bank of ₹ Nil (March 31, 2021: 731.10) secured by first and exclusive charge over stocks and other current assets and related raw material for specific sales project for which loan was obtained. The loan carry interest @ base rate on the first day of interest period plus 1.75% per annum. The loan is repayable in six months from initial drawdown date. Welspun Pipes Inc. and its subsidiaries has repaid total amount payable for this loan during the current year.

Working capital loans ₹ 7.66 (March 31, 2021: ₹ 113.30) and Supplier Finance Facility ₹ 30.45 (March 31, 2021: ₹ 11.44) of Welspun Specialty Solutions Limited from Banks are secured by way of first charge against Current Assets and second charge against Property, Plant and Equipment's of the Company. v) Pledge of 15,88,26,392 shares (Previous year 15,88,26,392 shares) of Welspun Specialty Solutions Ltd held by Welspun Corp Ltd

(ii) Buyers' Credit from banks and Short Term Loan from Banks

- (a) Buyers' Credit from banks and Short Term Loan from Banks of ₹ 63.01 (Previous year ₹ Nil) is Secured by first charge ranking pari passu on hypothecation on all movable and immovable property, plant and machinery, intangible assets, insurance policies of the Welspun DI Pipes Limited and both present and future. The capital loan from UBI led consortium of Banks are payable in 10 years door to door. The rate of interest of the consortium lenders are linked to respective bank's MCLR plus spread, such that, applicable rate of interest is linked to 8.30% p.a.
- (b) Buyers' Credit from banks and Short Term Loan from Banks of ₹ 503.40 (Previous year ₹ Nil) is Secured by first charge ranking pari passu on hypothecation on all movable and immovable property, plant and machinery, intangible assets, insurance policies of the Welspun Metallics Limited and both present and future. The capital loan from UBI led consortium of Banks are payable in 10 years door to door. The rate of interest of the consortium lenders are linked to respective bank's MCLR plus spread, such that, applicable rate of interest is linked to 8.30% p.a.
- (iii) The Holding Company has commercial papers carry an interest of 4.45%-4.75% (March 31, 2021: 4.25%) and are repayable on April 18, 2022 ₹ 200, May 31, 2022 ₹1,000 and June 10, 2022 ₹ 500 (March 31, 2021: June 22, 2021 ₹ 500)

(iv) Net debt reconciliation

	As at	As at
	March 31, 2022	March 31, 2021
Cash and cash equivalents	6,402.14	1,698.00
Current investments	14,931.81	11,510.67
Non-current borrowings*	(14,850.91)	(8,139.13)
Current borrowings	(5,456.01)	(1,555.40)
Lease liabilities (current and non-current)	(354.79)	(582.62)
	672.24	2,931.52

Notes annexed to and forming part of the consolidated balance sheet as at March 31, 2022 and the consolidated statement of profit and loss for the year ended March 31, 2022

	Financia	ıl assets	Fin	ancial liabilitie	S	Total
	Cash and cash equivalents [A]	Current investments [B]	Non-current borrowings* [C]	Current borrowings [D]	Lease liabilities [E]	[F] = [A]+[B]- [C]-[D]-[E]
Net debts as at April 01, 2020	4,408.43	4,495.04	(7,258.69)	(2,692.73)	(656.02)	(1,703.97)
Addition pursuant to business combination (refer note 51)	2.87	-	(2,804.27)	(304.80)	(1.51)	(3,107.71)
Interest accrued as at April 01, 2020			(151.15)			(151.15)
Cash flow (net)	(2,713.30)	7,053.89	590.29	1,446.86	224.18	6,601.92
Acquisition - leases			-	-	(125.47)	(125.47)
Foreign exchange	-	_	48.74	-	9.14	57.88
adjustments (net)						
Interest expenses	-	-	(370.43)	(119.21)	(37.11)	(526.75)
Interest paid	-	-	405.71	119.21	-	524.92
Other non cash						
adjustments						
Fair value	-	44.97	-	(4.73)	-	40.24
adjustment						
Unapplied advance with asset management company for purchase of mutual	-	(83.23)	-	-	-	(83.23)
funds units			1 272 61			1 272 61
Write back of Preference Share Liability			1,272.61			1,272.61
Others	-	-	128.06		4.17	132.23
Net debts as at March 31, 2021	1,698.00	11,510.67	(8,072.00)	(1,555.40)	(582.62)	2,998.65
Interest accrued as at March 31, 2021			(67.13)			(67.13)
Cash flow (net)	4,704.14	3,380.90	(3,162.76)	(3,904.40)	156.61	1,174.49
Foreign exchange adjustments (net)	-	-	(0.30)	-	4.71	4.41
Interest expenses	-	-	(407.11)	(347.05)	(31.52)	(785.68)
Interest paid	-	-	380.28	355.17	-	735.45
Prepaid interest				(8.12)		(8.12)
Other non cash						
adjustments						
Fair value	-	(59.76)	-	-	-	(59.76)
adjustment						
Preference share issued on account of merger (refer note 56)			(3,515.12)	-	-	(3,515.12)
Unapplied advance with asset management company for purchase of mutual funds units	-	100.00	-	-	-	100.00
Others	-	-	(6.77)	3.790	98.03	95.05
Net debts as at March 31, 2022	6,402.14	14,931.81	(14,758.37)	(5,456.01)	(354.79)	764.78
Interest accrued as at March 31, 2022			(92.54)			(92.54)

^{*} Includes interest accrued and current maturities of long-term borrowings



Notes annexed to and forming part of the consolidated balance sheet as at March 31, 2022 and the consolidated statement of profit and loss for the year ended March 31, 2022

(All amounts in Rupees (Rs.) million, unless otherwise stated)

20 OTHER FINANCIAL LIABILITIES

	As at March 31, 2022	As at March 31, 2021
20(a) Non-current		
Deposits received		
Related parties (refer note 50)	0.66	0.68
Others	1.47	1.71
Liability to be settled on account of merger (refer note 56)	112.17	3,627.29
Interest accrued on loan	110.38	67.02
Total other non-current financial liabilities	224.68	3,696.70

	As at March 31, 2022	As at March 31, 2021
20(b) Current		-
Interest accrued but not due on borrowings	92.54	67.13
Interest accrued but not due on acceptances and others	13.62	3.32
Unclaimed dividend (refer note 15)	8.51	6.41
Trade deposits	20.43	16.06
Deposits received	0.66	0.65
Capital creditors		
Related parties (refer note 50)	-	6.29
Others	2,757.90	465.18
Liability towards claims	4.33	608.26
Derivatives not designated as hedges		
Forward contracts	13.36	7.33
Derivatives designated as hedges		
Forward contracts	191.84	37.01
Other payables to related parties (refer note 50)	-	57.83
Other payables (majorly consists of advance towards disposal group	1.37	250.00
held for sale)		
Total other current financial liabilities	3,104.56	1,525.47
Total other financial liabilities	3,329.24	5,222.17

21. PROVISIONS

	As at	As at
	March 31, 2022	March 31, 2021
21(a) Non-current		
Employee benefit obligations		
Gratuity (refer note 39)	54.06	227.30
Leave obligations (refer note 39)	4.81	-
Other provisions		
Provision for litigation/ disputes (refer note 40 and 41)	499.59	501.10
Total non-current provisions	558.46	728.40
21(b) Current		
Employee benefit obligations		
Gratuity (refer note 39)	52.49	51.69
Leave obligations (refer note 39)	79.57	94.58
Other provisions		
Provision for claims	182.58	172.08
Provision for litigation/ disputes (refer note 40 and 41)	1.56	4.75
Total current provisions	316.20	323.10
Total provisions	874.66	1,051.50

Notes annexed to and forming part of the consolidated balance sheet as at March 31, 2022 and the consolidated statement of profit and loss for the year ended March 31, 2022

(All amounts in Rupees (Rs.) million, unless otherwise stated)

22. DEFERRED TAX LIABILITIES (NET) (REFER NOTE 38)

	As at	As at
	March 31, 2022	March 31, 2021
The balance comprises temporary differences attributable to		
Deferred tax liabilities		
Property, plant and equipment	2,145.92	2,378.39
Fair valuation of investments	55.69	83.31
Undistributed profit of subsidiary and joint venture	196.16	193.71
Others	-	(6.76)
	2,397.77	2,648.65
Set-off of deferred tax assets pursuant to set-off provisions		
Deferred tax assets		
Employee benefit obligations	41.56	93.92
Allowance for doubtful debts and advances	384.03	383.51
Government grants	228.61	280.14
Cash flow hedging reserve	41.80	8.44
Lease liability (net of right-of-use-asset)	11.89	5.97
State tax deduction	23.53	24.22
Product compensation and claims	-	42.19
Inventory write down	49.92	80.19
Unabsorbed depreciation	227.70	218.64
Others	4.68	6.12
	1,013.72	1,143.34
Total deferred tax liabilities (net)	1,384.05	1,505.31

23. GOVERNMENT GRANTS

	As at	As at
	March 31, 2022	March 31, 2021
VAT income (refer note below)		
Opening balance	1,113.08	1,317.84
Less: Recognised in the statement of profit and loss (refer note 27)	204.76	204.76
Total government grants	908.32	1,113.08
Non Current	703.56	908.32
Current	204.76	204.76
Total government grants	908.32	1,113.08

Note: The Company was entitled to VAT Incentive, on its investment in the eligible property plant and equipment, on fulfilment of the conditions stated in the scheme.

24. OTHER LIABILITIES

	As at March 31, 2022	As at March 31, 2021
24(a) Non-current		
Statutory dues (refer note below)	-	20.10
Total other non-current liabilities	-	20.10



Notes annexed to and forming part of the consolidated balance sheet as at March 31, 2022 and the consolidated statement of profit and loss for the year ended March 31, 2022

(All amounts in Rupees (Rs.) million, unless otherwise stated)

In Welspun Pipes Inc. and its subsidiaries, employers are permitted to defer the employer share of social security taxes otherwise owed on dates beginning March 27, 2020 and ending on December 31, 2020. Half of the total deferred payments are due on December 31, 2021 and the remaining half of the payments are payable on December 31, 2022. The total amount of liability deferred as at March 31, 2021 is ₹ 20.10 (March 31, 2020: ₹ 40.20), out of which ₹ Nil (March 31, 2021: ₹ 20.10) is disclosed within 'statutory dues including provident fund and tax deducted at source' under other current liabilities.

	As at	As at
	March 31, 2022	March 31, 2021
24(b) Current		
Trade advances		
Related parties (refer note 50)	1.67	-
Others	3,244.48	2,673.93
Statutory dues payables (refer note 24(a))	191.41	582.36
Employee dues payable	157.56	202.92
Other payables (refer note 54)	18.72	-
Total other current liabilities	3,613.84	3,459.21
Total other liabilities	3,613.84	3,479.31

25. TRADE PAYABLES

	As at	As at
	March 31, 2022	March 31, 2021
Current		
Trade payables dues of micro and small enterprises	30.91	75.21
Trade payables for acceptances	6,134.43	2,406.23
Trade payables to related parties (refer note 50)	475.41	509.63
Trade payables others	3,199.41	4,177.97
	9,809.25	7,093.83
Total trade payables	9,840.16	7,169.04

Ageing for trade payable as at March 31, 2022 is as follows:

Particulars		Unbilled	Not Due	Outstanding for following periods from due date of payment				Total
		_	Less than 6 months	1-2 years	2-3 years	More than 3 years		
	disputed Trade rables							
(i)	Micro enterprise and small enterprises	-	30.79	0.12	-	-	-	30.91
(ii)	Others	992.60	3,103.41	5,401.46	311.78	-	-	9,809.25
Tot	al	992.60	3,134.20	5,401.58	311.78	-	-	9,840.16

Notes annexed to and forming part of the consolidated balance sheet as at March 31, 2022 and the consolidated statement of profit and loss for the year ended March 31, 2022

(All amounts in Rupees (Rs.) million, unless otherwise stated)

Ageing for trade receivables as at March 31, 2021 is as follows:

Par	Particulars	Unbilled	d Not Due	Outstanding for following periods from due date of payment			Total	
				Less than 6 months	1-2 years	2-3 years	More than 3 years	
	disputed Trade rables							
(i)	Micro enterprise and small enterprises	-	67.31	7.66	0.24			75.21
(ii)	Others	1,201.53	3,961.02	1,898.37	32.90	-	-	7,093.82
Tot	al	1,201.53	4,028.33	1,906.03	33.14	-	-	7,169.03

26. CURRENT TAX LIABILITIES (NET)

	As at	As at
	March 31, 2022	March 31, 2021
Opening balance	5,069.10	2,763.47
Addition pursuant to business combination (refer note 56)	-	3.55
Add: Current tax payable for the year (refer note 36)	2,297.10	3,938.77
Add : Interest on Income tax	10.00	5.00
Add: Exchange difference	8.56	(34.09)
Less: Taxes paid net of refunds (including tax deducted at source)	(1,512.99)	(1,609.29)
	5,871.77	5,067.41
Shown under Current tax assets (refer note 16)	22.05	4.43
Closing balance	5,893.82	5,071.84
	5,893.82	5,071.84

27. REVENUE FROM OPERATIONS

		Year ended	Year ended
		March 31, 2022	March 31, 2021
(a)	Sale of products and services		
	Finished goods	61,508.30	62,079.12
	Traded goods	1,517.55	5,685.33
	Sale of services	265.96	128.24
	Total sale of products and services	63,291.81	67,892.69

		Year ended March 31, 2022	Year ended March 31, 2021
(b) Ot	her operating income		
Go	vernment grants		
	VAT income	204.76	204.76
	Export benefits	190.39	586.52
	Payroll incentive income (refer note 62)	5.66	139.21
	Employee retention credit (refer note below)	72.72	126.52
Sci	rap sale	617.91	875.28
Ins	urance claim received	0.08	273.00
Pro	ovision/ liability no longer required written back	36.13	479.62
Otl	hers (mainly comprises of recovery of claims from cutomers)	631.65	948.03
Tot	tal other operating income	1,759.30	3,632.94
Tot	tal revenue from operations	65,051.11	71,525.63

The Group is primarily engaged in the business of manufacture and distribution of steel products and revenue from such products is derived from transfer at a point in time which is shown under sale of products as above.



Notes annexed to and forming part of the consolidated balance sheet as at March 31, 2022 and the consolidated statement of profit and loss for the year ended March 31, 2022

(All amounts in Rupees (Rs.) million, unless otherwise stated)

	Year ended March 31, 2022	Year ended March 31, 2021
Reconciliation of revenue recognised with contract price:		
Contract price	65,242.49	71,657.63
Adjustments for:		
Discount	(37.08)	(63.31)
Liquidated damages and quality claims	(154.30)	(68.69)
Total revenue from operations	65,051.11	71,525.63

In case of Welspun Pipes Inc. and its subsidiaries, on March 27, 2020, President Trump signed into law the Coronavirus Aid, Relief, and Economic Security Act (CARES Act) as a relief package intended to assist many aspects of following the Covid-19 Pandemic:

The employee retention credit is a refundable tax credit against certain employment taxes equal to 50% of the qualified wages an eligible employers pays to employees after March 12, 2020, and before January 01, 2021. The credit increased to 70% of qualified wages paid starting January 01, 2021. Out of the total income of ₹ 74.00 (March 31, 2021: ₹ 126.52) recognised by the Welspun Pipes Inc. and its subsidiaries during the year, an amount of ₹ Nil (March 31, 2021: ₹ 81.01) is receivable as at March 31, 2022.

28. OTHER INCOME

	Year ended March 31, 2022	Year ended March 31, 2021
Interest income (refer note 42)		
Loan to related party	26.56	83.61
Current investments	1,047.61	282.29
Fixed deposits	42.69	39.28
Income tax refund	148.09	133.92
Others (mainly comprises of interest earned on sale/discarding of tangible assets and from customer)	382.40	113.69
Dividend income on		
Non-current investments	0.95	-
Current investments	1.72	-
Net gain on sale/redemption of		
Non-current investments (refer note 53)	3,590.15	1.60
Current investments	57.74	494.68
Other non-operating income		
Rental income (refer note 49)	36.54	42.31
Net exchange differences	5.03	254.27
Commission income (refer note 50)	70.99	80.29
Fair value gain on investment (net)	-	329.03
Profit on sale/ discarding of tangible assets (net)	-	562.37
Gain on previously held interest (refer note 57)	-	1,141.40
Miscellaneous income (mainly comprises of insurance claim received, etc)	101.74	9.54
Total other income	5,512.21	3,568.28

Notes annexed to and forming part of the consolidated balance sheet as at March 31, 2022 and the consolidated statement of profit and loss for the year ended March 31, 2022

(All amounts in Rupees (Rs.) million, unless otherwise stated)

29. COST OF MATERIALS CONSUMED

	Year ended March 31, 2022	Year ended March 31, 2021
Raw materials at the beginning of the year	2,054.37	8,441.69
Add: Added on acquisition of Subsidiary	-	24.01
Add: Purchases	44,053.46	30,602.31
Less: Raw materials at the end of the year	4,441.17	2,054.37
Net exchange differences on translation of foreign operations	8.28	(93.49)
Total cost of materials consumed	41,674.94	36,920.15

30. PURCHASES OF STOCK-IN-TRADE

	Year ended March 31, 2022	Year ended March 31, 2021
Purchase of stock-in-trade	1,376.04	5,519.58
Total purchase of stock-in-trade	1,376.04	5,519.58

31. CHANGES IN INVENTORIES OF WORK-IN PROGRESS AND FINISHED GOODS

	Year ended March 31, 2022	Year ended March 31, 2021
Opening Balance		
Work-in-progress	333.35	332.94
Finished goods	8,163.97	13,454.00
Total opening balance	8,497.32	13,786.94
Closing Balance		
Work-in-progress	686.79	333.35
Finished goods	3,370.46	8,163.97
Total closing balance	4,057.25	8,497.32
Net exchange differences on translation of foreign operations	89.46	(134.75)
Total changes in inventories of work-in progress and finished goods	4,529.53	5,154.87

32. EMPLOYEE BENEFIT EXPENSE

	Year ended March 31, 2022	Year ended March 31, 2021
Salaries, wages and bonus	3,546.48	4,229.81
Contribution to provident and other funds (refer note below)	146.56	166.23
Employee share-based payment expenses (refer note 60)	6.10	21.43
Gratuity expense (refer note 39)	44.67	49.83
Staff welfare expenses	91.00	77.27
Total employee benefit expense	3,834.81	4,544.57

Note:

Defined contribution plans

- i. Employers' contribution to Provident Fund and Employee's Pension Scheme, 1995
- ii. Employees' State Insurance Act, 1948
- iii. Superannuation fund
- iv. Contribution to 401 (k) retirement savings plan



Notes annexed to and forming part of the consolidated balance sheet as at March 31, 2022 and the consolidated statement of profit and loss for the year ended March 31, 2022

(All amounts in Rupees (Rs.) million, unless otherwise stated)

	Year ended March 31, 2022	Year ended March 31, 2021
During the year, the Group has recognised the following amounts in the statement of profit and loss		
Employer's contribution to Provident Fund	96.50	106.07
Employer's contribution to Employees State Insurance	0.86	0.72
Employer's contribution to Employees Pension Scheme	11.94	11.03
Employer's contribution to Superannuation Fund	4.59	5.05
Contribution to 401 (k) retirement savings plan	32.67	43.36
Total expenses recognised in the statement of profit and loss	146.56	166.23

33. DEPRECIATION AND AMORTISATION EXPENSE

	Year ended March 31, 2022	Year ended March 31, 2021
Depreciation of property, plant and equipment and investment property (refer note 3(a) and 4)	2,341.49	2,258.88
Amortisation of intangible assets (refer note 5)	39.40	39.77
Depreciation of right-of-use assets (refer note 3(b))	166.65	166.04
Total depreciation and amortisation expense	2,547.54	2,464.69

32. OTHER EXPENSES

	Year ended March 31, 2022	Year ended March 31, 2021
Consumption of stores and spares	1,327.31	1,505.96
Labour charges	218.41	234.47
Coating and other job charges	122.36	200.25
Power, fuel and water charges	1,623.93	1,978.09
Freight, material handling and transportation	3,360.57	5,171.69
Rental charges (refer note 3(b))	27.50	94.78
Rates and taxes	96.31	115.68
Repairs and maintenance		
Plant and machinery	96.34	127.48
Buildings	57.52	65.98
Others	213.87	282.77
Travelling and conveyance expenses	109.95	84.07
Communication expenses	29.27	29.01
Legal and professional fees	772.49	376.36
Insurance	180.77	167.54
Directors' sitting fees	10.62	9.95
Printing and stationery	8.36	8.47
Security charges	44.80	38.37
Membership and subscription	31.61	36.84
Vehicle expenses	12.01	9.10
Payment to auditors	28.13	24.79
Sales promotion expenses	46.40	30.46
Commission on sales to agents	47.47	95.75

Notes annexed to and forming part of the consolidated balance sheet as at March 31, 2022 and the consolidated statement of profit and loss for the year ended March 31, 2022

(All amounts in Rupees (Rs.) million, unless otherwise stated)

		Year ended March 31, 2022	Year ended March 31, 2021
Allowance for doubtful debts (net)		(96.83)	312.49
Bad debts expense	2.40		91.88
Less: Allowance for doubtful debts	(2.40)	-	(91.88)
Loss on sale of disposal groups classified as held for sale (refer note 54)		-	32.44
Loss on sale/ discarding of tangible assets (net)		70.02	-
Expenditure towards corporate social responsibility (refer notes (ii) below and 50) $$		63.09	42.41
Fair valuation loss on investments (net)		150.46	-
Fair value losses on derivatives not designated as hedges (net)		0.05	27.46
Donation (refer note (i) below)		-	75.51
Miscellaneous expenses		266.15	257.47
Total other expenses		8,918.94	11,435.64

(i) It includes donation in electoral bonds to the political party ₹ Nil (March 31, 2021: ₹ 70).

		Year ended March 31, 2022	Year ended March 31, 2021
ii)	Corporate social responsibility expenditure		
	Contribution to Welspun Foundation for Health & Knowledge	63.09	41.86
	Contribution to others	-	0.55
	Total corporate social responsibility expenditure	63.09	42.41
	Amount required to be spent as per Section 135 of the Companies Act, 2013	63.09	42.41
	Amount spent during the year on:		
	Construction/ acquisition of an asset	-	-
	On purposes other than construction/ acquisition of an asset	63.09	42.41
	Amount of expenditure incurred	63.09	40.39
	Amount of shortfall for the year	-	0.04
	Amount of cumulative shortfall at the end of the year	-	-

Company has incurred $\ref{thmodel}$ 63.09 during the year towards donation to Welspun Foundation for Health and Knowledge.

The excess amount of ₹ 0.04 pertains to previous year which is charged to statement of Profit and loss.

The shortfall of previous year amount of ₹ 0.04 is paid on November 26, 2021

Details of ongoing CSR projects under Section 135(6) of the Act

Balance as a	t 1 April 2021	Amount required to	_	nt during the	Balance as at	31 March 2022
With the Co.	In separate CSR unspent account	be spent during the year	From the company's bank account	From separate CSR unspent account	With the Company	In separate CSR unspent account
0.04	-		0.04	-	-	-



Notes annexed to and forming part of the consolidated balance sheet as at March 31, 2022 and the consolidated statement of profit and loss for the year ended March 31, 2022

(All amounts in Rupees (Rs.) million, unless otherwise stated)

35. FINANCE COSTS

	Year ended March 31, 2022	Year ended March 31, 2021
Interest on financial liabilities not at fair value through profit and loss		
Term borrowings	47.42	123.89
Redeemable non-convertible debentures	359.69	246.54
Current borrowings	330.36	119.21
Others	16.69	1.84
Interest on acceptances and charges on letter of credit	144.95	167.61
Interest on income tax (refer note 26)	10.00	5.00
Interest and finance charges on lease liability (refer note 3(b))	31.52	37.15
Others finance cost	78.22	148.24
Total finance cost	1,018.85	849.48

36. INCOME TAX EXPENSE

		Year ended March 31, 2022	Year ended March 31, 2021
(i)	Income tax expenses		
	Current tax		
	Current tax on profits for the year	2,289.87	4,081.39
	Adjustments for current tax of prior years	7.23	(142.62)
	Total current tax	2,297.10	3,938.77
	Continuing operations	2,297.10	3,938.77
	Deferred tax (refer note 38)		
	Decrease in deferred tax assets	221.37	141.77
	Increase/ (decrease) in deferred tax liabilities	(354.55)	(1,560.39)
	Total deferred tax charge/ (benefit)	(133.18)	(1,418.62)
	Continuing operations	(133.18)	(1,385.36)
	Discontinued operations	-	(33.26)
	Total income tax expense	2,163.92	2,520.15

37. RECONCILIATION OF TAX EXPENSE AND THE ACCOUNTING PROFIT MULTIPLIED BY INDIA'S TAX RATE

	Year ended March 31, 2022	Year ended March 31, 2021
Profit before tax from continuing operations	6,605.47	10,930.27
Loss before tax from discontinued operation	-	(143.64)
Profit for the year	6,605.47	10,786.63
Tax rate	25.168%	34.944%
Tax at normal rate	1,662.46	3,769.28
Tax effect of amounts which are not deductible/ (taxable) in calculating taxable income		
Expense on which no deferred tax was required to be recognised	218.54	(266.58)
Items on which deferred tax was not recognised in the earlier years	-	(441.61)
Eligible donation allowed under section 80G of Income Tax Act, 1961	-	6.70

Notes annexed to and forming part of the consolidated balance sheet as at March 31, 2022 and the consolidated statement of profit and loss for the year ended March 31, 2022

	Year ended March 31, 2022	Year ended March 31, 2021
Items subject to differential tax rate	-	(182.93)
Adjustments for current tax of prior years	7.23	(142.62)
Change in tax rate (basis adjustment)	(13.39)	-
State Tax Deductions	(15.43)	6.92
Tax on distributed earning relating to subsidiaries and joint ventures	362.99	419.40
Tax on undistributed earning relating to subsidiaries and joint ventures	(4.58)	(33.70)
Employment tax credits	-	(13.41)
Differences in subsidiary tax rates	-	(202.23)
Differences in overseas tax rates	(24.84)	(387.43)
Others	(29.06)	(11.64)
Total income tax expense	2,163.92	2,520.15

	Year ended March 31, 2022	Year ended March 31, 2021
Unused tax losses and unabsorbed depreciation on which no deferred tax asset is recognized in Balance Sheet		
Unused Tax losses	1,751.90	1,726.50
Unabsorbed Tax depreciation	4,149.80	3,940.20
Total	5,901.70	5,666.70

- (i) Unabsorbed depreciation does not have any expiry period under the Income Tax Act 1961.
- (ii) The Tax benefits for the losses would expire if not utilized starting from financial year 22-23 to 29-30.
- (iii) No Deferred Tax Asset is recognized in absence of reasonable certainty that taxable income will be generated by the WSSL to offset the losses.
- (iv) There are certain income-tax related legal proceedings which are pending against the Group. Potential liabilities, if any have been adequately provided for, and the Group does not currently estimate any probable material incremental tax liabilities in respect of these matters.



Notes annexed to and forming part of the consolidated balance sheet as at March 31, 2022 and the consolidated statement of profit and loss for the year ended March 31, 2022

\77I		tax () (iabilities	2,662.74	upees (R		73.70	(38.05)		(133.18)	(26.85)	39.07	1,383.71
		Total De Deferred lial tax assets	1,024.68 2,	293.57	(141.77) (1,418.62)	(23.70)		1,152.78 1,504.67	(221.37)	26.85		958.26 1,
		Others	1.60		13.46			15.06	(10.38)			4.68
		Inventory write down	103.14	1	(22.95)	1	•	80.19	(30.27) (10.38)	•		49.92
LITIES AND DEFERRED TAX ASSETS (REFER NOTES 10 AND 22)		Product compensation and claims	43.67	•	(1.48)	1		42.19	(42.19)	1		•
		State tax deduction	26.79	1	(2.57)	•	1	24.22	(0.69)	•	1	23.53
OTES		Lease Liability (Net of Right-of- Jse Asset)	3.54	0.65	1.86	•	1	6.05	5.84	•	1	11.89
ER N	x assets	Cash flow hedging reserve	26.34		(0.01)	(17.89)		8.44	0.01	33.35		41.80
S (REF	Deferred tax assets	Government grants h	351.71	•	(71.57)	1	•	280.14	(51.53)		•	228.61
ASSET		Fair (value of investments	19.92	1	(19.92)		•		(55.69)	•		(55.69)
TAX				196.91	21.73			218.64	90.6			227.70
FERRE		Unabsorbed Unabsorbed business Depreciation losses		52.84	(52.84)		•		1	1	•	
ID DE		Allowance for doubtful debts and advances	368.25	41.50	(26.02)	,	•	383.73	0.31	•		384.04
IES AN		Employee benefits obligations	79.72	1.67	18.54	(5.81)	•	94.12	(45.84)	(6.50)		41.78
BILIT		Total Deferred tax Iiabilities	3,687.42	568.47	(1,560.39)	•	(38.05)	2,657.45	(354.55)	•	39.07	2,341.97
V LIA		Others	3.50	0.06	(1.57)		0.17	2.16	(8.21)		6.05	
ED TA)	iabilities	Undistributed Others profit of subsidiary and joint venture	802.38	•	(608.67)	•	•	193.71	2.45	1		196.16
EFERR	Deferred tax liabilities	Effective L rate of interest on borrowings	6.52		(6.52)		•		•	•		•
O N L		Property, Fair plant and value of equipment investments	0.80	10.59	71.98	•	•	83.37	(83.30)	•	•	0.07
/EMEN		Property, plant and equipment	2,874.22	557.82	(1,015.61)	•	(38.22)	2,378.21	(265.49)		33.02	2,145.74
38. MOVEMENT IN DEFERRED TAX LIABII			As at April 01, 2020	Addition pursuant to business combination (refer note 56)	Recognised in the statement of profit and loss	other comprehensive income	Exchange difference on translation of foreign operations	As at March 31, 2021	Recognised in the statement of profit and loss	other comprehensive income	Exchange difference on translation of foreign operations	As at March 31, 2022

Notes annexed to and forming part of the consolidated balance sheet as at March 31, 2022 and the consolidated statement of profit and loss for the year ended March 31, 2022

(All amounts in Rupees (Rs.) million, unless otherwise stated)

39. EMPLOYEE BENEFIT OBLIGATIONS

(i) Leave obligations

The leave obligations cover the Group's liability for earned leave.

(ii) Post-employment obligations - gratuity

The Company and its subsidiary incorporated in India have a defined benefit gratuity plan in India, governed by the Payment of Gratuity Act, 1972. The plan entitles an employee, who has rendered at least five years of continuous service, to gratuity at the rate of fifteen day wages for every completed year of service or part thereof in excess of six months, based on the rate of wages last drawn by the employee concerned. The gratuity plan is a funded plan and the Company and its subsidiary incorporated in India makes contributions to recognised funds in India.

This defined benefit plans expose the Company and its subsidiary incorporated in India to actuarial risks, such as interest rate risk and market (investment) risk.

(iii) Balance sheet amounts - gratuity

The amounts recognised in the balance sheet and the movements in the net defined benefit obligations over the year are as follows:

	Present value of obligations	Fair value of plan assets	Net amount
April 01, 2020	338.01	(78.66)	259.35
Addition pursuant to business combination (refer note 51)	16.49	(16.70)	(0.21)
Current service cost	31.01	0.09	31.10
Interest expense/ (income)	24.39	(5.42)	18.97
Total amount recognised in profit or loss*	55.40	(5.33)	50.07
Remeasurements			
Return on plan assets excluding amount included in interest income	-	(1.38)	(1.38)
Experience gain	(25.44)	(0.01)	(25.45)
Loss from change in financial assumptions	3.71	-	3.71
Loss from change in demographics assumptions	3.60	-	3.60
Total amount recognised in other comprehensive income	(18.13)	(1.39)	(19.52)
Benefit payments	(60.09)	49.39	(10.70)
Adjustment due to transfer out	(13.30)	13.30	-
March 31, 2021	318.38	(39.39)	278.99
April 01, 2021	318.38	(39.39)	278.99
Current service cost	26.25	(0.17)	26.08
Interest expense/ (income)	22.20	(3.61)	18.59
Total amount recognised in profit or loss	48.45	(3.78)	44.67



Notes annexed to and forming part of the consolidated balance sheet as at March 31, 2022 and the consolidated statement of profit and loss for the year ended March 31, 2022

(All amounts in Rupees (Rs.) million, unless otherwise stated)

	Present value of obligations	Fair value of plan assets	Net amount
Remeasurements			
Return on plan assets excluding amount included in interest income	-	1.93	1.93
Experience losses/ (gains)	(17.25)	0.13	(17.12)
Gain from change in financial assumptions	(9.22)	-	(9.22)
Total amount recognised in other comprehensive income	(26.47)	2.06	(24.41)
Benefit payments	(61.52)	60.35	(1.17)
Contribution Employers	-	(188.60)	(188.60)
Adjustment due to transfer out	(2.94)	-	(2.94)
March 31, 2022	275.91	(169.36)	106.55

The net liability disclosed above relating to funded and unfunded plans are as follows

	As at	As at
	March 31, 2022	March 31, 2021
Present value of funded obligations	248.11	307.68
Fair value of plan assets	(169.36)	(39.39)
Deficit of funded plan	78.75	268.29
Unfunded plan	27.80	10.70
Deficit of grauity plan	106.55	278.99
Non-current provision (refer note 21(a))	54.06	227.30
Current provision (refer note 21(b))	52.49	51.69

(iv) Significant actuarial assumptions are as follows:

	As at March 31, 2022	As at March 31, 2021
Discount rate	6.80% - 7.38%	6.87% - 6.92%
Salary growth rate	4.00% - 6.00%	4.00% - 6.00%

(v) Sensitivity analysis

The sensitivity of the defined benefit obligation to changes in the weighted principal assumptions is

Assumptions	Impact on defined benefit obligation									
	Change in a	ssumption		Increase in assumption				Decrease in assumption		
	(%	5)		(₹)		(₹)			
	As at	As at		As at	As at		As at	As at		
	March 31,	March 31,		March 31,	March 31,		March 31,	March 31,		
	2022	2021		2022	2021		2022	2021		
Discount rate	1.00%	1.00%	Decrease by	26.10	27.94	Increase by	23.88	31.36		
Salary growth rate	1.00%	1.00%	Increase by	26.77	31.60	Decrease by	23.92	28.21		

(vi) Risk exposure

Through its defined benefit plans, the Company and its subsidiary incorporated in India are exposed to a number of risks, the most significant of which is asset volatility. The plan liabilities are calculated using a discount rate set with reference to bond yields; if plan assets underperform this yield, this will create a deficit. The plan assets are invested by the Company and its subsidiary incorporated in India in Kotak Group Gratuity Fund wholly with Kotak Life Insurance and India First Employee Benefit Plan wholly with India First Life Insurance Company Ltd. The plan assets have been providing consistent and competitive returns over the years. The Company and its subsidiary incorporated in India intend to maintain this investment in the continuing years.

Notes annexed to and forming part of the consolidated balance sheet as at March 31, 2022 and the consolidated statement of profit and loss for the year ended March 31, 2022

(All amounts in Rupees (Rs.) million, unless otherwise stated)

(vii) Defined benefit liability and employer contributions

Expected contribution to post-employment benefit plans for the year ending March 31, 2023 is ₹ 50.19 (March 31, 2022: ₹ 51.34).

The weighted average duration of the defined benefit obligation is 10 years (March 31, 2021 - 10 years). The expected maturity analysis of undiscounted gratuity benefits is as follows:

	Less than a year	Between 1-2 years	Between 2-5 years	Over 5 years	Total
March 31, 2022					
Defined benefit obligations- Gratuity	20.99	21.56	99.65	137.09	279.29
March 31, 2021					
Defined benefit obligations- Gratuity	23.11	26.12	197.09	154.10	400.42

^{*}Gratuity expenses includes ₹ Nil (March 31, 2021 ₹ 0.24) for discontinued operation.

40. MOVEMENTS IN PROVISION FOR LITIGATION/ DISPUTES AND CLAIMS (REFER NOTE 21 (A) AND (B))

Movements in each class of provisions during the financial year ended March 31, 2022 are set out below:

	As at March 31, 2022							
	GST	Excise Duty	Service Tax	Value Added Tax	Provident Fund (Refer note 41)	Others	Total	
Opening balance as at April 01, 2021	-	120.00	97.94	61.07	218.98	179.94	677.93	
Provided during the year	-	_	-	-	-	10.50	10.50	
Provision reversed	-	-	-	-	-	(4.70)	(4.70)	
Closing balance as at March 31, 2022	-	120.00	97.94	61.07	218.98	185.74	683.73	

Movements in each class of provisions during the financial year ended March 31, 2021 are set out below:

	As at March 31, 2021							
	GST	Excise Duty	Service Tax	Value Added Tax	Provident Fund (Refer note 38)	Others	Total	
Opening balance as at April 01, 2020	0.47	120.00	97.94	61.07	231.13	206.38	716.99	
Addition pursuant to business combination (refer note 56)	-	-	-	-	1.84	-	1.84	
Provided during the year	-	-	-	-	-	8.54	8.54	
Provision reversed during the year	(0.47)	-	-	-	(13.99)	(34.98)	(49.44)	
Closing balance as at March 31, 2021	-	120.00	97.94	61.07	218.98	179.94	677.93	

Note: There are uncertainties regarding the timing and amount of the provisions. Changes in underlying facts and circumstances for each provision could result in differences in the amounts provided for and the actual cash outflow.

41. Pursuant to the Supreme Court Judgment in the case of "Vivekananda Vidyamandir And Others Vs The Regional Provident Fund Commissioner (II) West Bengal" in relation to non-exclusion of certain allowances from the definition of "basic wages" of the relevant employees for the purposes of determining contribution to provident fund under the Employees' Provident Funds & Miscellaneous Provisions Act, 1952, and subsequent dismissal of the review petition filed against the Judgment, the Company and Weslpun Tradings Limited, subsidiary of the Company had assesses the impact and on conservative basis made provision (presented under Non-current) of ₹ 218.98 (March 31, 2021: ₹ 218.98).

The Company and Welspun Tradings Limited have changed its salary structure in the month of June 2020 w.e.f. April 01, 2020, to comply with above judgment.



Notes annexed to and forming part of the consolidated balance sheet as at March 31, 2022 and the consolidated statement of profit and loss for the year ended March 31, 2022

(All amounts in Rupees (Rs.) million, unless otherwise stated)

42. FAIR VALUE MEASUREMENTS

Financial instruments by category

	As at March	31, 2022	As at March	31, 2021
	FVPL	Amortised cost	FVPL	Amortised cost
Financial assets				
Investments				
Equity instruments	3,870.55	-	806.66	-
Bonds	13,248.30	-	8,841.14	-
Government securities	504.25	-	1,009.72	-
Mutual funds	1,179.26	-	1,659.81	-
Others	0.06	-	0.06	-
Loans	-	2.98	-	12.68
Trade receivables	-	8,125.55	-	6,688.04
Cash and cash equivalents	-	6,402.14	-	1,698.00
Bank balances other than cash and cash equivalents	-	612.72	-	890.92
Other financial assets				
Margin money deposits	-	13.41	-	7.19
Security deposits	-	1,621.56	-	353.39
Derivatives not designated as hedges				
Forward contracts	7.37	-	12.06	-
Others	-	371.16	-	8,526.38
Total financial assets	18,809.79	17,149.52	12,329.45	18,176.60
Financial liabilities				
Borrowings (includes interest accrued and current maturities of long-term borrowing)	-	20,306.92	-	9,694.53
Trade payables	-	9,840.16	-	7,169.04
Other financial liabilities				
Derivatives not designated as hedges				
Forward contracts	13.36	-	7.33	
Others		3,031.50	-	5,110.70
Total financial liabilities	13.36	33,178.58	7.33	21,974.27

Note: Derivatives designated as hedges are fair valued through Other Comprehensive Income and hence not included as a part of the above table.

(i) Fair value hierarchy

This section explains the judgments and estimates made in determining the fair values of the financial instruments that are (a) recognised and measured at fair value and (b) measured at amortised cost and for which fair values are disclosed in the financial statements. To provide an indication about the reliability of the inputs used in determining fair value, the Group has classified its financial instruments into the three levels prescribed under the accounting standard. An explanation of each level follows underneath the table.

Notes annexed to and forming part of the consolidated balance sheet as at March 31, 2022 and the consolidated statement of profit and loss for the year ended March 31, 2022

(All amounts in Rupees (Rs.) million, unless otherwise stated)

Financial assets measured at fair value - recurring fair value measurements as at March 31, 2022

	Level 1	Level 2	Level 3	Total
Financial assets				
Financial Investments at FVPL				
Equity instruments	-	-	3,870.55	3,870.55
Bonds	-	13,248.30	_	13,248.30
Government securities	-	504.25	-	504.25
Mutual fund	-	1,179.26	-	1,179.26
Others	-	-	0.06	0.06
Derivatives not designated as hedges				
Forward contracts	-	7.37	-	7.37
Total financial assets	-	14,939.18	3,870.61	18,809.79
Financial liabilities				
Derivatives designated not as hedges				
Forward contracts	-	13.36	-	13.36
Total financial liabilities	-	13.36	-	13.36

Assets and liabilities which are measured at amortised cost for which fair value are disclosed as at March 31, 2022

	Level 1	Level 2	Level 3	Total
Financial assets				
Loans				
Security deposits	-	-	1,621.56	1,621.56
Loans to employees	_	-	2.98	2.98
Other financial assets				
Term deposits with maturity more than 12	-	-	13.41	13.41
months				
Others	-	-	371.16	371.16
Total financial assets	-	-	2,009.11	2,009.11
Financial liabilities				
Borrowings (includes interest accrued and	-	-	20,306.92	20,306.92
current maturities of long-term debt)				
Other financial liabilities				
Others	-	-	3,031.50	3,031.50
Total financial liabilities	-	-	23,338.42	23,338.42

Financial assets and liabilities measured at fair value - recurring fair value measurements as at March 31, 2021

	Level 1	Level 2	Level 3	Total
Financial assets				
Financial Investments at FVPL				
Equity instruments	-	-	806.66	806.66
Preference Shares	-	-	-	-
Bonds	-	8,841.14	-	8,841.14
Mutual Fund	-	1,659.81	-	1,659.81
Government securities	-	1,009.72	-	1,009.72
Others		-	0.06	0.06
Derivatives not designated as hedges				
Forward contracts	-	12.06	-	12.06
Total financial assets	-	11,522.73	806.72	12,329.45
Financial liabilities				
Derivatives not designated as hedges				
Forward contracts	-	7.33	-	7.33
Total financial liabilities	-	7.33	-	7.33



Notes annexed to and forming part of the consolidated balance sheet as at March 31, 2022 and the consolidated statement of profit and loss for the year ended March 31, 2022

(All amounts in Rupees (Rs.) million, unless otherwise stated)

Assets and liabilities which are measured at amortised cost for which fair value are disclosed as at March 31, 2021

	Level 1	Level 2	Level 3	Total
Financial assets				
Loans				
Loans to joint venture	-	-	-	-
Security deposits	-	-	353.39	353.39
Loans to employees	-	-	12.68	12.68
Other financial assets				
Term deposits with maturity more than 12 months	-	-	7.19	7.19
Others	-	-	8,526.38	8,526.38
Total financial assets	-	-	8,899.64	8,899.64
Financial liabilities				
Borrowings (includes interest accrued and current maturities of long-term debt)	-	-	9,694.53	9,694.53
Other financial liabilities				
Others	-	-	5,110.70	5,110.70
Total financial liabilities	-	-	14,805.23	14,805.23

The following table provides an analysis of financial instruments that are measured subsequent to initial recognition at fair value, grouped into Level 1 to Level 3, as described below.

Level 1: This hierarchy includes financial instruments measured using quoted prices. There is no item under this category as at March 31, 2022 and as at March 31, 2021.

Level 2: The fair value of financial instruments that are not traded in an active market is determined using valuation techniques which maximise the use of observable market data and rely as little as possible on entity-specific estimates. The Group has derivatives which are not designated as hedges, bonds, government securities and mutual funds for which all significant inputs required to fair value an instrument falls under level 2.

Level 3: If one or more of the significant inputs is not based on observable market data, the instrument is included in level 3. This is the case for unlisted equity securities.

(ii) Valuation technique used to determine fair value

Specific valuation techniques used to value financial instruments include:

- the fair value of forward contracts is determined using forward exchange rates prevailing with Authorised Dealers dealing in foreign exchange.
- the use of Net Assets Value ('NAV') for valuation of mutual fund investment. NAV represents the price at which the issuer will issue further units and will redeem such units of mutual fund to and from the investors.
- the fair value of unquoted bonds and government securities are derived based on the indicative quotes of price and yields prevailing in the market or latest available prices.

Notes annexed to and forming part of the consolidated balance sheet as at March 31, 2022 and the consolidated statement of profit and loss for the year ended March 31, 2022

(All amounts in Rupees (Rs.) million, unless otherwise stated)

(iii) Fair value measurements using significant unobservable inputs (level 3)

The following table presents the changes in level 3 items for the year ended March 31, 2022 and March 31, 2021:

	Unlisted equity shares	Unlisted preference shares	Total
As at April 01, 2020	414.88	190.06	604.94
Addition pursuant to business combination (refer note 51)	66.20	9.00	75.20
	481.08	199.06	680.14
Acquisition (refer note 50)	8.02	-	8.02
Disposal (refer note 50)	(6.62)	(204.28)	(210.90)
Gain/ (loss) recognised in profit or loss	324.18	5.22	329.40
As at March 31, 2021	806.66	-	806.66
Reclassified to amortised cost	(805.48)	-	(805.48)
As at March 31, 2022	1.18	-	1.18
*Includes unrealised gain/ (loss) recognised in profit or loss related to assets held at the end of the reporting period	-	-	-
Year ended March 31, 2022	-	-	-
Year ended March 31, 2021	324.40	-	324.40

(iv) Valuation inputs and relationships to fair value

	Fair value		Significant Probability weighted average			Sensitivity
	As at March 31, 2022	As at March 31, 2021	unobservable inputs*	As at March 31, 2022	As at March 31, 2021	
				March 31, 2022	,	
Unlisted equity shares	1.18	806.66	Risk adjusted	-	14.50%	The estimated fair
			discount rate			value would increase/
						(decrease) if
						-Discount rate were
						lower/ (higher)

(v) Valuation processes:

The fair value of unlisted equity instruments and unlisted preference shares are determined using discounted cash flow analysis by independent valuer.

(vi) Fair value of Financial assets and liabilities measured at amortised cost

	As at March 31, 2022		As at March 31, 2021	
	Carrying Amount	Fair Value	Carrying Amount	Fair Value
Financial Assets				
Loans	2.98	2.98	12.68	12.68
Other financial assets				
Term deposits with maturity more than 12 months	13.41	13.41	7.19	7.19
Others	1,992.72	1,992.72	8,879.77	8,879.77
Total	2,009.11	2,009.11	8,899.64	8,899.64
Financial liabilities				
Borrowings (includes interest accrued and current maturities of long-term debt)	20,306.92	20,306.92	9,694.53	9,694.53
Other financial liabilities				
Others	3,031.50	3,031.50	5,110.70	5,110.70
Total	23,338.42	23,338.42	14,805.23	14,805.23



Notes annexed to and forming part of the consolidated balance sheet as at March 31, 2022 and the consolidated statement of profit and loss for the year ended March 31, 2022

(All amounts in Rupees (Rs.) million, unless otherwise stated)

- a) The carrying amount of trade receivables, cash and cash equivalents, bank balances other than cash and cash equivalents, loans, other financial assets, borrowings, trade payables and other financial liabilities are considered to be the same as their value, due to their short-term nature.
- b) The fair values and carrying value of loans, other financial assets, borrowings and other financial liabilities (other than those covered in above note (a)) are materially the same.

(vii) Classification of interest income by instrument category

	Year ended	Year ended
	March 31, 2022	March 31, 2021
Interest income at amortised cost:		
Loans to related party	26.56	83.61
Fixed deposits	42.69	39.28
Interest on customers and others	382.40	113.69
Interest income at FVTPL:		
Current investments	1,047.61	282.29
Other interest income		
Income tax refund	148.09	133.92

43. FINANCIAL RISK MANAGEMENT

The Group's activities expose it to market risk, liquidity risk and credit risk. In order to minimise any adverse effects on the financial performance of the Group, derivative financial instruments, such as foreign exchange forward contracts are entered to hedge certain foreign currency risk exposures. Derivatives are used exclusively for hedging purposes and not as trading or speculative instruments.

This note explains the sources of risk which the entity is exposed to and how the entity manages the risk and the impact of hedge accounting in the financial statements.

Risk	Exposure arising from	Measurement	Management
Credit risk	Trade receivables and other financial assets	"Ageing analysis "	Diversification of bank deposits, credit limits and letters of credit
Liquidity risk	Borrowings and other financial liabilities	Borrowings maturity and cash flow forecasts	Availability of committed credit lines and borrowing facilities
Market risk - foreign currency risk	Recognised financial assets and liabilities not denominated in Rupees	Sensitivity analysis	Forward foreign exchange contracts
Market risk - security prices risk	Investments in bonds and mutual funds	Sensitivity analysis	Portfolio diversification

The Group's risk management is carried out by treasury department under policies approved by the board of directors. Treasury department identifies, evaluates and hedges financial risks. The board provides written principles for overall risk management, as well as policies covering specific areas, such as foreign exchange risk, interest rate risk, credit risk, use of derivative financial instruments and non-derivative financial instruments and investment of excess liquidity. There is no change in objectives, policies and process for managing the risk and methods used to measure the risk as compared to previous year.

(I) Credit risk

Credit risk is the risk that counterparty will not meet its obligation under a financial instrument or customer contract, leading to a financial loss. The Group is exposed to credit risk from its operating activities (primarily trade receivables) and from its financing activities, including deposits with bank, foreign exchange transactions and other financial instruments.

Notes annexed to and forming part of the consolidated balance sheet as at March 31, 2022 and the consolidated statement of profit and loss for the year ended March 31, 2022

(All amounts in Rupees (Rs.) million, unless otherwise stated)

The Group considers the probability of default upon initial recognition of asset and whether there has been a significant increase in credit risk on an ongoing basis throughout each reporting period. To assess whether there is a significant increase in credit risk the Group compares the risk of a default occurring on the asset as at the reporting date with the risk of default as at the date of initial recognition.

a) Trade receivables

Trade receivables are typically unsecured and are derived from revenue earned from customers. Credit risk has been managed by the Group through credit approvals, establishing credit limits and continuously monitoring the creditworthiness of customers to which the Group grants credit terms in the normal course of business. On account of adoption of Ind AS 109, the Group uses expected credit loss model to assess the impairment loss or gain.

Past exposure suggest a low/minimum credit risk or allowances of debtors. Exposures of trade receivable (net of allowance) broken into ageing bucket is given in note 13.

b) Other financial assets

The Group maintains exposure in cash and cash equivalents, term deposits with banks, derivative financial instruments, bonds and investments in mutual funds. The Group has diversified portfolio of investment with various number of counterparties which have good credit ratings, good reputation and hence the risk is reduced. Individual risk limits are set for each counterparty based on financial position, credit rating and past experience. Credit limits and concentration of exposures are actively monitored by the Group.

(II) Liquidity risk

Liquidity risk is the risk that the Group will not be able to meet its financial obligations as they become due. The Group manages liquidity risk by maintaining adequate reserves, banking facilities and reserve borrowing facilities (comprising the undrawn borrowing facilities below), by continuously monitoring forecast and actual cash flows and matching the maturity profiles of financial assets and liabilities.

a) Financing arrangements

The Group had access to the following undrawn borrowing facilities for working capital at the end of the reporting period

	Year ended March 31, 2022	Year ended March 31, 2021
Floating rate		
Expiring within one year	8,789.43	11,595.20
Expiring beyond one year	4,994.16	-
Total	13,783.59	11,595.20

b Maturities of financial liabilities

The tables below analyse the Group's financial liabilities into relevant maturity groupings based on their contractual maturities for:

All non-derivative financial liabilities, and

Derivative financial instruments for which the contractual maturities are essential for an understanding of the timing of the cash flows.

The amounts disclosed in the table are the contractual undiscounted cash flows. Balances due within 12 months equal their carrying balances as the impact of discounting is not material.



Notes annexed to and forming part of the consolidated balance sheet as at March 31, 2022 and the consolidated statement of profit and loss for the year ended March 31, 2022

(All amounts in Rupees (Rs.) million, unless otherwise stated)

As at March 31, 2022

Contractual maturities of financial liabilities	< 1 Year	1 - 3 years	3 - 5 years	> 5 years	Total	Carrying value
Non-derivatives						
Borrowings (includes interest accrued and current maturities of long-term debt)	6,223.15	10,270.14	4,808.78	3,612.09	24,914.16	20,306.92
Lease liabilities	183.47	151.01	6.30	176.50	517.28	354.79
Trade payables	9,840.16	-	-	-	9,840.16	9,840.16
Other financial liabilities	3,031.50	-	-	-	3,031.50	3,031.50
Total non-derivative liabilities	19,278.28	10,421.15	4,815.08	3,788.59	38,303.10	33,533.37
Derivatives						
Forward contracts	205.20	-	-	-	205.20	205.20
	005.00				205.20	205.20
Total derivative liabilities	205.20			-	205.20	205.20
Total derivative liabilities As at March 31, 2021 Contractual maturities of financial liabilities	< 1 Year		3 - 5	> 5	Total	Carrying
As at March 31, 2021 Contractual maturities of financial liabilities		1 - 3 years	3 - 5 years			
As at March 31, 2021				> 5		Carrying
As at March 31, 2021 Contractual maturities of financial liabilities	< 1 Year		years	> 5		Carrying
As at March 31, 2021 Contractual maturities of financial liabilities Non-derivatives Borrowings (includes interest accrued and	< 1 Year	years 3,762.58	years	> 5 years	Total	Carrying value
As at March 31, 2021 Contractual maturities of financial liabilities Non-derivatives Borrowings (includes interest accrued and current maturities of long-term debt)	< 1 Year 4,176.92	years 3,762.58 278.40	years 2,589.84	> 5 years 509.00	Total 11,038.34	Carrying value
As at March 31, 2021 Contractual maturities of financial liabilities Non-derivatives Borrowings (includes interest accrued and current maturities of long-term debt) Lease liabilities	< 1 Year 4,176.92 209.34 7,169.04	years 3,762.58 278.40	years 2,589.84	> 5 years 509.00 387.28	Total 11,038.34 955.94	Carrying value 9,694.53
As at March 31, 2021 Contractual maturities of financial liabilities Non-derivatives Borrowings (includes interest accrued and current maturities of long-term debt) Lease liabilities Trade payables	< 1 Year 4,176.92 209.34 7,169.04	years 3,762.58 278.40 - 3,629.68	years 2,589.84 80.92	> 5 years 509.00 387.28	Total 11,038.34 955.94 7,169.04	Carrying value 9,694.53 582.62 7,169.04 5,110.70
As at March 31, 2021 Contractual maturities of financial liabilities Non-derivatives Borrowings (includes interest accrued and current maturities of long-term debt) Lease liabilities Trade payables Other financial liabilities	< 1 Year 4,176.92 209.34 7,169.04 1,481.02	years 3,762.58 278.40 - 3,629.68	years 2,589.84 80.92 -	> 5 years 509.00 387.28	Total 11,038.34 955.94 7,169.04 5,110.70	Carrying value 9,694.53 582.62 7,169.04 5,110.70
As at March 31, 2021 Contractual maturities of financial liabilities Non-derivatives Borrowings (includes interest accrued and current maturities of long-term debt) Lease liabilities Trade payables Other financial liabilities Total non-derivative liabilities	< 1 Year 4,176.92 209.34 7,169.04 1,481.02	years 3,762.58 278.40 - 3,629.68 7,670.66	years 2,589.84 80.92 -	> 5 years 509.00 387.28	Total 11,038.34 955.94 7,169.04 5,110.70	Carrying value 9,694.53 582.62 7,169.04 5,110.70

III) Market risk - foreign currency risk

The Group undertakes transactions denominated in foreign currencies; consequently, exposures to exchange rate fluctuations arise. Exchange rate exposures are managed within approved policy parameters utilising forward foreign exchange contracts.

The Group uses foreign currency forward contracts to hedge its risks associated with foreign currency fluctuations relating to certain firm commitments, highly probable forecast transactions and foreign currency required at the settlement date of certain receivables/payables. The use of foreign currency forward contracts is governed by the Group's strategy approved by the board of directors, which provide principles on the use of such forward contracts consistent with the Group's risk management policy and procedures.

Notes annexed to and forming part of the consolidated balance sheet as at March 31, 2022 and the consolidated statement of profit and loss for the year ended March 31, 2022

(All amounts in Rupees (Rs.) million, unless otherwise stated)

a) Foreign currency risk exposure

The Group's exposure to foreign currency risk (excluding inter-company eliminations) at the end of the reporting period expressed in equivalent in INR Rupees is as follows:

	As at March 31, 2022		As at	March 31, 20	021	
	USD	EUR	Other	USD	EUR	Other
Financial Assets						
Trade receivables	1,334.52	29.76		1,634.49	14.81	-
Other financial assets	6.95	-		139.34	-	-
Derivatives not designated as hedges	-	_				
Forward contracts (Sell foreign currency)	(1,041.26)	(343.12)		(3,209.67)	(17.51)	-
Derivatives designated as hedges	-	_				
Forward contracts (Sell foreign currency)	(3,692.50)	(419.04)		(1,196.53)	(55.62)	-
Net exposure to foreign currency risk (assets)	(3,392.29)	(732.40)	-	(2,632.37)	(58.32)	-
Financial liabilities						
Borrowing	52.88	37.90	5.03			
Trade payables	5,490.87	22.92	158.88	956.41	7.96	110.89
Other financial liabilities	1,834.06	4.55	16.17	92.51	-	-
Less: Foreign Currency				-		
Derivatives not designated as hedges						
Forward contracts (Buy foreign currency)	(3,051.06)	(90.51)	(101.22)	(823.69)	(2.98)	(112.18)
Derivatives designated as hedges						
Forward contracts (Buy foreign currency)	(2,473.59)	(3,709.47)	(85.53)	(461.45)	(587.46)	-
Net exposure to foreign currency risk (liabilities)	1,853.16	(3,734.61)	(6.66)	(236.22)	(582.48)	(1.29)
Total Net exposure to foreign currency risk	(4,026.54)	(288.23)	(78.86)	(1,661.07)	(7.68)	1.29
Net Derivatives designated as hedges	(1,218.91)	3,290.44	85.53	(735.08)	531.84	-

b) Foreign currency sensitivity

The sensitivity of profit or loss to changes in the exchange rates arises mainly from foreign currency denominated financial instruments and impact on other components of equity arises from foreign forward exchange contracts designated as cash flow hedges.

	Net impact on p	rofit before tax	Net impact on other reserve		
	As at March 31, 2022	As at March 31, 2021	As at March 31, 2022	As at March 31, 2021	
USD sensitivity					
INR/USD - Increase by 1% (March 31, 2021 - 1%)*	(40.27)	(16.61)	(12.19)	(7.35)	
INR/USD - Decrease by 1% (March 31, 2021 - 1%)*	40.27	16.61	12.19	7.35	
EURO sensitivity					
INR/EURO - Increase by 1% (March 31, 2021 - 1%)*	(2.88)	(0.08)	32.90	5.32	
INR/EURO - Decrease by 1% (March 31, 2021 - 1%)*	2.88	0.08	(32.90)	(5.32)	
Other sensitivity					
INR/Other - Increase by 1% (March 31, 2021 - 1%)*	(0.79)	0.01	0.86	-	
INR/Other - Decrease by 1% (March 31, 2021 - 1%)*	0.79	(0.01)	(0.86)	-	

^{*} Holding all other variables constant

Note:- All figures in note 42 (III) (a) and (b) covers both continuing and discontinued operations.



Notes annexed to and forming part of the consolidated balance sheet as at March 31, 2022 and the consolidated statement of profit and loss for the year ended March 31, 2022

(All amounts in Rupees (Rs.) million, unless otherwise stated)

(IV) Interest rate risk

The Group had borrowed funds at both fixed and floating interest rates. The Group's interest rate risk arises from long-term borrowings with variable rates, which exposes the Group to cash flow interest rate risk. During March 31, 2022 and March 31, 2021, the Group's borrowings at variable rate were denominated in USD.

The Group's fixed rate borrowings are carried at amortised cost. They are therefore not subject to interest rate risk as defined in Ind AS 107, since neither the carrying amount nor the future cash flows will fluctuate because of a change in market interest rates.

a) Interest rate risk exposure

The exposure of the Group's borrowing to interest rate changes at the end of the reporting period are as follows:

Particulars	As at	As at
	March 31, 2022	March 31, 2021
Fixed rate borrowings	16,058.08	6,838.80
Floating rate borrowings	4,156.30	2,788.60
Total borrowings	20,214.38	9,627.40

As at the end of the reporting period, the Group had the following variable rate borrowings and interest rate swap contracts outstanding:

Particulars	As at March 31, 2022	As at March 31, 2021
Floating rate borrowings	4,156.30	2,788.60
Net exposure to cash flow interest rate risk	4,156.30	2,788.60

b) Sensitivity

Profit or loss is sensitive to higher/ lower interest expense from borrowings as a result of changes in interest rates. Other components of equity change as a result of an increase/ decrease in the fair value of the cash flow hedges related to borrowings.

	Net impact on p	rofit before tax	Net impact on	other reserve	
	As at March 31, 2022	As at March 31, 2021	As at March 31, 2022	As at March 31, 2021	
Increase by 10 basis points (March 31, 2021 - 10 basis points)*	4.16	2.79	-	-	
Decrease by 10 basis points (March 31, 2021 - 10 basis points)*	(4.16)	(2.79)	-	-	

^{*} Holding all other variables constant

(V) Investment risk

a) Exposure

The Group is mainly exposed to the price risk due to its investment in mutual funds and bonds. The price risk arises due to uncertainties about the future market values of these investments.

In order to manage its price risk arising from investments in mutual funds, the Group diversifies its portfolio in accordance with the limits set by the risk management policies.

b) Sensitivity

The table below summarises the impact of increases/decreases of 1% increase in price of bonds, government securities and mutual funds.

Notes annexed to and forming part of the consolidated balance sheet as at March 31, 2022 and the consolidated statement of profit and loss for the year ended March 31, 2022

(All amounts in Rupees (Rs.) million, unless otherwise stated)

Particulars	Impact on pro	Impact on profit before tax			
	As at March 31, 2022	As at March 31, 2021			
Increase in rate 1% (March 31, 2021 - 1%)	149.32	115.11			
Decrease in rate 1% (March 31, 2021 - 1%)	(149.32)	(115.11)			

(VI) Impact of hedging activities

The Group undertakes transactions denominated in foreign currencies; consequently, exposures to exchange rate fluctuations arise. Exchange rate exposures are managed within approved policy parameters utilising forward contracts.

a) Disclosure of effects of hedge accounting on financial position: As at March 31, 2022

As at March 51, 2022							
Type of hedge and risks	Nomina	al value	Carrying amo hedging instr		Maturit	y date	Hedge ratio
	Assets	Liabilities	s Assets Lia	bilities			ratic
Cash flow hedge							
Foreign exchange risk							
Forward contract	5,495.92	9,511.37	7 29.51	191.84	Apr 22 -	Nov 22	1:1
As at March 31, 2021							
Type of hedge and risks	Nomina	l value	Carrying amou		Maturity	/ date	Hedge ratio
	Assets	Liabilities		oilities			
Cash flow hedge							
Foreign exchange risk							
Forward contract	1,818.57	2,000.82	3.46	37.01	Apr 21 - 9	Sep 21	1:
As at March 31, 2022							
Type of hedge	Value of ins red	ge in the hedging strument cognised in other ehensive income	Hedge ineffectiveness recognised in profit or loss		Amount eclassified from cash flow ng reserve to profit or loss	af state profit becau	ine item fected ir ement of and loss se of the sification
Cash Flow Hedge							
Foreign Exchange Risk		(309.96)	-		156.34		Revenue
As at March 31, 2021							
Type of hedge	Value of ins red	ge in the hedging strument cognised in other ehensive income	Hedge ineffectiveness recognised in profit or loss		Amount eclassified from cash flow ng reserve to profit or loss	af stat profit becau	ine item fected ir ement of and loss se of the sification
Cash Flow Hedge							
Foreign Exchange Risk		56.32	-		(13.36)		Revenue



Notes annexed to and forming part of the consolidated balance sheet as at March 31, 2022 and the consolidated statement of profit and loss for the year ended March 31, 2022

(All amounts in Rupees (Rs.) million, unless otherwise stated)

The Group uses forward contracts to hedge its risks associated with foreign currency fluctuations relating to certain firm commitments, highly probable forecast transactions and foreign currency required at the settlement date of certain receivables/payables. The use of forward contracts is governed by the Group's strategy approved by the board of directors, which provide principles on the use of such forward contracts consistent with the Group's risk management policy.

The Group's hedging policy only allows for effective hedge relationships to be established. Hedge effectiveness is determined at the inception of the hedge relationship, and through periodic prospective effectiveness assessments to ensure that an economic relationship exists between the hedged item and hedging instrument. The Group enters into hedge relationships where the critical terms of the hedging instrument match exactly with the terms of the hedged item, and so a qualitative assessment of effectiveness is performed. If changes in circumstances affect the terms of the hedged item such that the critical terms no longer match exactly with the critical terms of the hedging instrument, the group uses the hypothetical derivative method to assess effectiveness. Ineffectiveness is recognised on a cash flow hedge and net investment hedge where the cumulative change in the designated component value of the hedging instrument exceeds on an absolute basis the change in value of the hedged item attributable to the hedged risk. In hedges of foreign currency forecast sale and purchase transactions, hedges of interest rate risk and hedges of net investment, as applicable, this may arise if:

- (i) The critical terms of the hedging instrument and the hedged item differ (i.e. nominal amounts, timing of the forecast transaction, interest resets changes from what was originally estimated), or
- (ii) Differences arise between the credit risk inherent within the hedged item and the hedging instrument. There were no ineffectiveness recognised in the statement of profit and loss during March 31, 2021 and March 31, 2020.

b) Movements in cash flow hedging reserve

Risk category	Foreign currency risk	Interest rate risk	Total
Derivative instruments	Forward contracts	Interest rate swap	
Cash flow hedging reserve			
As at April 01, 2020	(81.37)	-	(81.37)
Changes in fair value of forward contracts	56.32	-	56.32
Loss transferred to statement of profit and loss	(13.36)	-	(13.36)
Hedging loss transferred to inventory	31.20	-	31.20
Income tax on amount recognised in hedging reserve	(17.89)	-	(17.89)
As at March 31, 2021	(25.10)	-	(25.10)
Changes in fair value of forward contracts	(309.96)	-	(309.96)
Gain transferred to statement of profit and loss	156.34	-	156.34
Hedging loss transferred to inventory	16.63	-	16.63
Income tax on amount recognised in hedging reserve	33.35	-	33.35
As at March 31, 2022	(128.74)	-	(128.74)

Notes annexed to and forming part of the consolidated balance sheet as at March 31, 2022 and the consolidated statement of profit and loss for the year ended March 31, 2022

(All amounts in Rupees (Rs.) million, unless otherwise stated)

44. CAPITAL MANAGEMENT

(I) Risk management

The Group's objectives when managing capital are to safeguard the Group's ability to continue as a going concern in order to provide returns for shareholders and benefits for other stakeholders and to maintain an optimal capital structure to reduce the cost of capital. In order to maintain or adjust the capital structure, the Group may adjust the amount of dividends paid to shareholders, return capital to shareholders, issue new shares or sell assets to reduce debt.

The Group monitors capital on the basis of the following gearing ratio:

	As at March 31, 2022	As at March 31, 2021
Net debt (total borrowings (including current maturities) and lease liabilities net of cash and cash equivalents, other bank balances and current investments)*	-	-
Total equity (including non-controlling interests)	45,275.39	42,095.15
Net debt equity ratio	-	-

^{*}The Group has a surplus position of ₹ 1,377.50 (March 31, 2021: 3,889.57) and hence the net debt as at March 31, 2022 and March 31, 2021 are shown as ₹ Nil.

Loan covenants

The Group has complied with all the loan covenants applicable, mainly fixed assets coverage ratio, debt equity ratio, net debt to earnings before interest tax depreciation and amortisation ratio and total liability to tangible net worth ratio attached to the borrowings.

(II) Dividend

	As at	As at
	March 31, 2022	March 31, 2021
Equity Share		
Final dividend for the year ended March 31, 2021 of ₹ 5 (March 31,	1,304.75	130.44
2020 - ₹ 0.50) per fully paid shares		
Dividend not recognised at the end of the reporting period		
Directors have recommended the payment of a final dividend of	1,304.75	1,304.75
₹ 5 per fully paid equity share (March 31, 2021 - ₹ 5). This proposed		
dividend is subject to the approval of shareholders in the ensuing		
annual general meeting.		

45. CONTINGENT LIABILITIES

The Group has contingent liabilities as at the year end in respect of:

	As at	As at
	March 31, 2022	March 31, 2021
Claims against the Group not acknowledged as debts	291.17	296.62
Disputed direct taxes	225.82	222.01
Disputed indirect taxes:		
Central Sales Tax	5.31	5.31
Service Tax	186.36	156.83
Sales tax/ Value Added Tax	1,438.70	1,438.70
Duty of Excise	489.74	518.51
Duty of Customs	6.86	6.86
Goods and service tax	4.06	1.19

Refer note 51(c) for Group's share of contingent liabilities of its joint ventures and associates.

It is not practicable for the Group to estimate the timings of cash outflows, if any, in respect of above pending resolution of the respective proceeding.

The Group does not expect any reimbursements in respect of the above contingent liabilities.



Notes annexed to and forming part of the consolidated balance sheet as at March 31, 2022 and the consolidated statement of profit and loss for the year ended March 31, 2022

(All amounts in Rupees (Rs.) million, unless otherwise stated)

46. CAPITAL AND OTHER COMMITMENTS

i) Capital commitments

Capital expenditure contracted for at the end of the reporting period but not recognised as liabilities is as follows:

	As at March 31, 2022	As at March 31, 2021
Estimated amount of contracts remaining to be executed on capital account (net of advances)		
Property, plant and equipment (net of capital advances ₹ 938.20 (March 31, 2021: ₹ 458.03))	4,833.83	4,249.64

ii) Other commitments

	As at	As at
	March 31, 2022	March 31, 2021
Corporate guarantees given by the group for loans to joint ventures and others. Loan/ liability outstanding against these guarantees aggregate to ₹ 5221.46 (March 31, 2021: ₹ 2,518.90) (refer note 50)	16,960.30	18,869.37
Outstanding letters of credit	6,874.14	5,232.41
Bank guarantee	38.80	37.80
Bills discounted	63.10	13.40

47. The Holding Company has committed to provide continued need based financial support to its subsidiaries and joint ventures.

48. SEGMENT REPORTING

(i) Description of segments and principle activities

The Group's chief operating decision maker consists of the board of directors of the Company who examines the Group's performance only from the product perspective and has accordingly, identified only one reportable segment which is manufacturing and sale of steel products.

- (ii) The chief operating decision maker primarily uses a measure of profit before tax as included in the internal management report to assess the performance of the operating segment which is measured consistently with profit or loss in the financial statements.
- (iii) Revenue from major external customers is as follows:

For the year ended	Number of customers	Amount	% to revenue from operations
March 31, 2022	1	6,697.77	10.30%
March 31, 2021	1	12,717.35	17.78%

(iv) The Group is domiciled in India. The amount of its revenue recognised from sale of pipes at a point in time and other operating income from external customers broken down by location of the customers is shown in the table below:

Notes annexed to and forming part of the consolidated balance sheet as at March 31, 2022 and the consolidated statement of profit and loss for the year ended March 31, 2022

(All amounts in Rupees (Rs.) million, unless otherwise stated)

(v) The Group's chief operating decision maker consists of the board of directors of the Company who examines the Group's performance only from the product perspective and has accordingly, identified only one reportable segment which is manufacture and distribution of steel products.

Revenue From Operation	Year ended	Year ended
	March 31, 2022	March 31, 2021
Outside India	26,662.92	30,969.69
Within India	38,388.19	40,555.94
Total	65,051.11	71,525.63

(vi) The total of non-current assets other than financial instruments, investments accounted for using equity method and deferred tax assets, broken down by location of the assets, is shown below:

	Year ended March 31, 2022	Year ended March 31, 2021
Outside India	6,572.08	7,342.26
Within India	32,934.75	21,000.72
Total non-current assets	39,506.83	28,342.98

49. OPERATING LEASE

As a lessor

The Company has entered into operating leases for land and premises. These lease arrangements are both cancellable and non-cancellable in nature and range for a period between three years to ten years. The leases have varying terms, escalation clauses and renewal rights. On renewal, the terms of the leases are renegotiated.

Rental income with respect to all operating leases

	Year ended March 31, 2022	Year ended March 31, 2021
Rental income recognised in the statement of profit and loss	36.54	42.31
during the year		

50. RELATED PARTY TRANSACTIONS

a) Entities having significant influence

Name	Туре	•	roportion of interest (%)
		As at March 31, 2022	As at March 31, 2021
Balkrishan Goenka, trustee of Welspun Group Master Trust	Shareholder (refer note 18(a) (iii))	44.86%	44.87%

b) List of related parties:

Relationship	Effective proportion of ownership interest (%)	
	As at March 31, 2022	As at March 31, 2021
Joint venture		
Welspun Wasco Coatings Private Limited	51.00%	51.00%
Joint ventures of Welspun Mauritius Holdings Limited		
East Pipes Integrated Company for Industry (EPIC) (Formerly	-	50.01%
known as Welspun Middle East Pipes LLC) (Joint venture till		
February 13, 2022)		



Notes annexed to and forming part of the consolidated balance sheet as at March 31, 2022 and the consolidated statement of profit and loss for the year ended March 31, 2022

(All amounts in Rupees (Rs.) million, unless otherwise stated)

Relationship	Effective proportion of ownership interest (%)	
	As at March 31, 2022	As at March 31, 2021
Associate company		
East Pipes Integrated Company for Industry (EPIC) (Formerly known as Welspun Middle East Pipes LLC) (Associate company w.e.f. February 14, 2022)	35.01%	-
Welspun Captive Power Generation Limited (Associate company w.e.f. March 16, 2022)	23%	-

Interest in subsidiaries are set out in note 51

c) Key management personnel

Name	Nature of relationship
Mr. Balkrishan Goenka	Chairman, Non-Executive Director
Mr. Rajesh Mandawewala	Non Independent, Non-Executive Director
Mr. Vipul Mathur	Managing Director and Chief Executive Officer
Mrs. Dipali Goenka	Non Independent, Non Executive Director (w.e.f. October 29, 2020)
Mr. K.H.Viswanathan	Independent, Non-Executive Director
Mr. Rajkumar Jain	Independent, Non-Executive Director (till October 31, 2020)
Ms. Revathy Ashok	Independent, Non-Executive Director
Mr. Desh Raj Dogra	Independent, Non-Executive Director
Ms. Amita Misra	Independent, Non-Executive Director
Mr. Percy Birdy	Chief Financial Officer
Mr. Pradeep Joshi	Company Secretary

d) List of Other entities over which key management personnel or relatives of such personnel exercise significant influence or control and entities which are members of same Group with whom transaction have taken place during the year

Welspun India Limited
Welspun Foundation for Health and Knowledge
Welspun Realty Private Limited
Welspun Global Brands Limited
Welspun Captive Power Generation Limited
Welspun Enterprises Limited
Welspun Anjar SEZ Limited
Welspun Multiventures LLP
Welspun Floorings Limited
MGN Agro Properties Private Limited
Welassure Private Limited
Welspun Global Services Limited
Nauyaan Shipyard Private Limited
DBG Estates Private Limited
Welspun USA Inc

Notes annexed to and forming part of the consolidated balance sheet as at March 31, 2022 and the consolidated statement of profit and loss for the year ended March 31, 2022

(All amounts in Rupees (Rs.) million, unless otherwise stated)

e) Disclosure in respect of significant transactions with related parties during the year:

		Transac	ctions
		Year ended March 31, 2022	Year ended March 31, 2021
1)	Sale of goods and services		
	Welspun India Limited	331.39	430.53
	Welspun Captive Power Generation Limited	74.38	51.78
	DBG Estates Private Limited	50.12	-
	Others	0.78	0.34
	Total sale of goods and services	456.67	482.65
2)	Other income		
	East Pipes Integrated Company for Industry (formerly known as Welspun Middle East Pipes Company)	71.29	122.99
	Welspun Middle East Pipes Coating Company LLC	_	11.77
	Welspun Wasco Coatings Private Limited	37.05	37.29
	Others	26.20	26.19
	Total other income	134.54	198.24
3)	Purchase of property, plant and equipment and investment property		
	Welspun India Limited	-	19.68
	Welspun Captive Power Generation Limited	-	1.00
	Welspun Anjar SEZ Limited	216.52	219.86
	Others	0.32	-
	Total of purchase of property, plant and equipment and	216.84	240.54
	investment property		
4)	Purchase of goods and expenses incurred		
	Welspun Captive Power Generation Limited	824.73	1,039.62
	Welspun Realty Private Limited	57.89	45.16
	Welspun Wasco Coatings Private Limited	243.35	227.61
	Welspun India Limited	100.23	65.24
	Welassure Private Limited	74.59	51.75
	Welspun Anjar Sez Limited	3.47	1.57
	Others	132.98	27.66
	Total purchase of goods and expenses incurred	1,437.24	1,458.61
5)	Sale of property, plant and equipment		
	Welspun Floorings Limited	0.50	-
	Welspun India Limited	-	113.24
	Welspun Captive Power Generation Limited	-	95.82
	Welassure Private Limited	-	0.01
	Total sale of property, plant and equipment	0.50	209.07
6)	Redemption of non-current investment		
	Welspun Captive Power Generation Limited	-	204.28
	Total redemption of non-current investment	-	204.28
7)	Corporate social responsibility expenses		
	Welspun Foundation for Health and Knowledge	60.85	39.22
	Total corporate social responsibility expenses	60.85	39.22
8)	Reimbursement of expenses (paid)/ recovered		
	East Pipes Integrated Company for Industry (formerly known as Welspun Middle East Pipes Company)	188.61	69.26
	Welspun Wasco Coating Private Limited	11.64	13.83
	Welspun Captive Power Generation Limited	0.99	0.58
	•		



Notes annexed to and forming part of the consolidated balance sheet as at March 31, 2022 and the consolidated statement of profit and loss for the year ended March 31, 2022

(All amounts in Rupees (Rs.) million, unless otherwise stated)

		Transactions	
		Year ended March 31, 2022	Year ended March 31, 2021
	Welspun India Limited	(14.42)	(9.39)
	Welspun Floorings Limited	0.05	12.04
	Welspun Steel Resources Private Limited	676.48	-
	Others	3.49	(0.48)
	Total reimbursement of expenses (paid) / recovered	866.84	85.84
9)	Loans, advances and deposits given		
	East Pipes Integrated Company for Industry (formerly known as Welspun Middle East Pipes Company)	-	12.34
	Total loans, advances and deposits given	-	12.34
10)	Loans and deposit received back		
	Welspun Realty Private Limited	22.62	19.18
	East Pipes Integrated Company for Industry (formerly known as Welspun Middle East Pipes Company)	-	204.30
	Total refund of security deposit given	22.62	223.48
11)	Addition of corporate guarantee		
	East Pipes Integrated Company for Industry (formerly known as Welspun Middle East Pipes Company)	-	5,119.99
	Welspun Wasco Coatings Private Limited	-	86.70
	Total addition of corporate guarantee	-	5,206.69
12)	Release of corporate guarantee		
	East Pipes Integrated Company for Industry (formerly known	19,017.61	192.73
	as Welspun Middle East Pipes Company)		
	Welspun Wasco Coatings Private Limited	-	54.25
	Total release of corporate guarantee	19,017.61	246.98
13)	Non-current investments-Investments in equity instruments of other related party		
	Welassure Private Limited	-	1.16
	Welspun Global Services Limited	-	0.02
	Welspun Captive Power Generation Limited	-	6.62
	Total Investments in equity instruments of other related party	-	7.80
14)	Debentures redeemed		
	Mgn Agro Properties Private Limited	510.00	185.00
	Total debentures redeemed	510.00	185.00
15)	Loans and deposit taken		
	Mgn Agro Properties Private Limited	900.00	-
	Welspun Steel Limited (Non Steel Business)	-	150.00
	Total loans and deposit taken	900.00	150.00
16)	Investments in preference shares converted to equity share warrant		
	Mgn Agro Properties Private Limited	-	280.00
	Total investments in preference shares converted to equity share warrant	-	280.00
17)			
	Mgn Agro Properties Private Limited	510.00	95.00
	Total debenture issued	510.00	95.00

Notes annexed to and forming part of the consolidated balance sheet as at March 31, 2022 and the consolidated statement of profit and loss for the year ended March 31, 2022

(All amounts in Rupees (Rs.) million, unless otherwise stated)

		Transa	ctions
		Year ended March 31, 2022	Year ended March 31, 2021
18)	Purchase of compulsory convertible debentures of		
	subsidiaries from		
	Rank Marketing LLP (9,500,000 debentures of Welspun	-	95.57
	Metallics Limited)		
	Rank Marketing LLP (85,000,000 debentures of Welspun	-	861.83
	DI Pipes Limited)		
	Total purchase of compulsory convertible debentures of	-	957.40
	subsidiaries from		
19)	Conversion of loan into equity shares		
	East Pipes Integrated Company for Industry (formerly known	-	1,351.85
	as Welspun Middle East Pipes Company)		
	Total conversion of loan into equity shares	-	1,351.85
20)	Preference share converted in to loan		
	Welspun Steel Limited (Non Steel Business)	-	150.00
	Total preference share redemption amount converted to loan	-	150.00
21)	Loans, advances and deposits repaid		
	Mgn Agro Properties Private Limited	900.01	-
	East Pipes Integrated Company for Industry (formerly known	9.59	-
	as Welspun Middle East Pipes Company)		
	Welspun Steel Limited (Non Steel Business)	-	5.80
	Others	0.02	-
	Total loans, advances and deposits repaid	909.62	5.80
22)	Security deposits given		
	Welspun India Limited	0.01	-
	Welspun Enterprises Limited	0.10	-
	Total security deposits given	0.11	-
23)	Key management personnel compensation		
	Mr. Vipul Mathur		
	Short-term employee benefit	60.01	55.00
	Mr. Percy Birdy		
	Short-term employee benefit	18.46	16.05
	Mr. Pradeep Joshi		
	Short-term employee benefit	5.74	4.99
	Total key management personnel compensation	84.21	76.04
24)	Commission expense		
	Mr. Balkrishan Goenka	30.67	52.92
	Total commission expense	30.67	52.92
25)	Directors' sitting fees		
	Mr. K.H.Viswanathan	3.84	2.29
	Mr. Rajkumar Jain	0.09	1.90
	Mr. Atul Desai	0.30	0.20
	Ms. Revathy Ashok	1.78	1.37
	Mr. Desh Raj Dogra	2.43	2.52
	Ms. Amita Misra	1.92	1.34
	Total directors' sitting fees	10.37	
	iotal unectors sitting lees	10.37	9.62

Note : Amount is inclusive of applicable taxes



Notes annexed to and forming part of the consolidated balance sheet as at March 31, 2022 and the consolidated statement of profit and loss for the year ended March 31, 2022

(All amounts in Rupees (Rs.) million, unless otherwise stated)

f) Disclosure of significant closing balances with related parties:

		As at March 31, 2022	As at March 31, 2021
1)	Trade and other receivables	-	
	East Pipes Integrated Company for Industry (formerly known as Welspun Middle East Pipes Company)	7.34	71.62
	Welspun Wasco Coatings Private Limited	0.01	0.06
	Welspun India Limited	75.55	35.51
	Welspun Captive Power Generation Limited	14.31	14.83
	Others	4.89	21.23
	Total trade and other receivables	102.10	143.25
2)	Trade payables		
	Welspun Captive Power Generation Limited	353.69	375.38
	Welspun India Limited	11.44	5.99
	Welspun Steel Limited (Non- Steel Business)	95.80	67.00
	Others	14.48	61.26
	Total trade payables	475.41	509.63
3)	Advance to suppliers (other current assets)		
	Welassure Private Limited	0.61	-
	Others	0.01	-
	Total advance to suppliers	0.62	-
4)	Trade advance		
	DBG Estates Private Limited	1.64	-
	Others	0.03	-
	Total trade advance	1.67	-
5)	Loans and deposits given (loans and other assets)		
	East Pipes Integrated Company for Industry (formerly known as Welspun Middle East Pipes Company)	-	9.41
	Welspun Wasco Coatings Private Limited (before allowance for doubtful loans)	247.01	247.01
	Welspun Realty Private Limited	90.91	101.43
	Others	3.04	31.33
	Total loans, advances and deposits given	340.96	389.18
6)	Provision for doubtful loans		
	Welspun Wasco Coatings Private Limited	247.01	247.01
	Total provision for doubtful loans	247.01	247.01
7)	Corporate guarantees given (to the extent of outstanding loan amount/ export obligation to custom authority) refer note 46 (ii)		
	East Pipes Integrated Company for Industry (formerly known as Welspun Middle East Pipes Company)	-	2,518.90
	Total corporate guarantees given	-	2,518.90
8)	Employee dues payable (other current liabilities)		
	Mr. Vipul Mathur	11.75	14.75
	Mr. Percy Birdy	3.57	5.09
	Mr. Pradeep Joshi	0.83	1.35
	Total other current liabilities	16.15	21.19

Notes annexed to and forming part of the consolidated balance sheet as at March 31, 2022 and the consolidated statement of profit and loss for the year ended March 31, 2022

(All amounts in Rupees (Rs.) million, unless otherwise stated)

	As at March 31, 2022	As at March 31, 2021
9) Commission payable		
Mr. Balkrishan Goenka	27.47	52.92
Total commission payable	27.47	52.92
11) Non-current investments		
Welspun Captive Power Generation Limited (Investments in equity shares)	772.52	805.48
East Pipes Integrated Company for Industry (formerly known as Welspun Middle East Pipes Company)	3,492.27	4,808.67
Others	1.18	1.18
Total non-current investments	4,265.97	5,615.33
12) Deposit received and capital creditors (other financial liabilities)		
East Pipes Integrated Company for Industry (formerly known as Welspun Middle East Pipes Company)	-	57.83
Welspun India Limited	-	0.02
Welspun Enterprises Limited	0.66	0.66
Total other financial liabilities	0.66	58.51
13) Non current Borrowings		
Welspun Steel Limited (Non- Steel Business)	492.50	437.19
Total non current Borrowings	492.50	437.19
14) Equity Component of borrowing		
Welspun Steel Limited (Non- Steel Business)	-	55.30
Total equity component of borrowing	-	55.30

(g) Terms and conditions

All transactions were made on normal commercial terms and conditions and at market rates.

All outstanding balances are unsecured and are payable in cash.

The above notes covers figure for both continuing and discontinued operations.



Notes annexed to and forming part of the consolidated balance sheet as at March 31, 2022 and the consolidated statement of profit and loss for the year ended March 31, 2022

(All amounts in Rupees (Rs.) million, unless otherwise stated)

51. INTERESTS IN OTHER ENTITIES

(a) Subsidiaries

The Group's subsidiaries as at March 31, 2022 are set out below. Unless otherwise stated, they have share capital consisting of equity shares that are held directly by the Group, and the proportion of ownership interests held equals the voting rights held by the Group. The country of incorporation or registration is also their principal place of business.

Name of entity	Place of business/ country of	Ownership held by th		Ownership held by non- inter	controlling	Principal activities
	incorporation	March 31, 2022	March 31, 2021	March 31, 2022	March 31, 2021	-
		%	%	%	%	
Welspun Pipes Inc. group	USA	100.00	100.00	-	-	Manufacturing of steel pipes
Welspun Tradings Limited	India	100.00	100.00	-	-	Trading in steel pipes
Welspun DI Pipes Limited (w.e.f. February 03, 2021)	India	100.00	100.00	-	-	Manufacturing of ductile iron pipes
Welspun Metallics Limited (w.e.f. February 03, 2021)	India	100.00	100.00	-	-	Manufacturing of pig iron
Mahatva Plastic Products and Building Materials Private Limited (w.e.f. November 26, 2021)	India	100.00	-	-	-	Manufacturing of plastic products
Anjar TMT Steel Private Limited (refer note 56)	India	100.00	-			Manufacturing of basic precious and non-ferrous metals
Welspun Specialty Solutions Limited (refer note 56)	India	50.03	50.03	49.97	49.97	Manufacturing of steel- alloy and specialty steel & Stainless & Alloy Pipes & Tubes
Welspun Mauritius Holdings Limited	Mauritius	89.98	89.98	10.02	10.02	Investment Holding Company

(b) Non-controlling interests (NCI)

Set out below is summarised financial information for each subsidiary presented in their IndAS financial statement after alignment to Group's accounting policies that have non-controlling interests. The amounts disclosed for each subsidiary are before inter-company eliminations.

Notes annexed to and forming part of the consolidated balance sheet as at March 31, 2022 and the consolidated statement of profit and loss for the year ended March 31, 2022

(All amounts in Rupees (Rs.) million, unless otherwise stated)

Summarised balance sheet	Welspun Holdings		Welspun Specialty Solutions Limited	
	March 31, 2022	March 31, 2021	March 31, 2022	March 31, 2021
Current Assets	1,312.48	92.04	1,522.50	695.80
Current liabilities	821.19	364.81	847.20	440.90
Net current assets	491.29	(272.77)	675.30	254.90
Non-current Assets	3,492.27	4,808.67	3,798.28	3,939.00
Non-current Liabilities	2,306.99	2,021.46	2,823.96	2,161.30
Net non-current assets	1,185.28	2,787.21	974.32	1,777.70
Net assets	1,676.57	2,514.44	1,649.62	2,032.60
Accumulated NCI	167.96	251.91	824.32	1,015.71

Summarised statement of profit and loss	Welspun Mauritius Holdings Limited		Welspun Specialty Solutions Limited	
	March 31, 2022	March 31, 2021	March 31, 2022	March 31, 2021
Revenue from operation	3,590.45	56.30	1,632.94	934.40
Profit/ (loss) for the year	2,442.63	1,180.29	(382.53)	945.38
Total Profit/ (loss) for the year	2,442.63	1,180.29	(382.53)	945.38
Profit/ (loss) allocated to NCI (including deferred tax on share of profit)	244.70	118.24	(191.15)	472.41
Dividends paid to NCI	345.00	-	-	-

	March 31, 2022	March 31, 2021	March 31, 2022	March 31, 2021
Profit allocated to NCI	244.70	118.24	(191.15)	472.41
Other comprehensive income	130.13	(74.97)	-	(4.34)
Other comprehensive income allocated to NCI	13.03	(7.51)	-	(2.16)

Summarised cash flows	•	Welspun Mauritius Holdings Limited		Welspun Specialty Solutions Limited	
	March 31, 2022	March 31, 2021	March 31, 2022	March 31, 2021	
Cash flows used in operating activities	(232.68)	(9.39)	(878.40)	428.30	
Cash flows from investing activities	5,082.65	-	(39.70)	(86.10)	
Cash flows from financing activities	(3,602.42)	20.23	965.20	(340.01)	
Net increase in cash and cash equivalents	1,247.54	10.84	47.10	2.19	

(c) Interest in joint ventures

Set out below are the joint ventures/Associates of the group as at March 31, 2022. The entities listed below have share capital consisting solely of equity shares, which are held directly by the group. The country of incorporation or registration is also their principal place of business, and the proportion of ownership interest is the same as the proportion of voting rights held.



Notes annexed to and forming part of the consolidated balance sheet as at March 31, 2022 and the consolidated statement of profit and loss for the year ended March 31, 2022

(All amounts in Rupees (Rs.) million, unless otherwise stated)

Name of entity	Place of	% of	Relationship	Accounting	Carrying	amount
	interest	method	March 31, 2022	March 31, 2021		
Welspun Wasco Coatings Private Limited (WWCPL) (refer note 1 below)	India	51.00%	Joint Venture	Equity	-	-
East Pipes Integrated Company for Industry (EPIC) (Formerly known as Welspun Middle East Pipes LLC) (Associate company w.e.f. February 14, 2022) (refer note 2 to 6 below)	Kingdom of Saudi Arabia	35.01%	Associate	Equity	3,492.27	4,808.67
Welspun Captive Power Generation Limited (WCGPL) (Refer note 56)	India	23%	Associate	Equity	772.52	-
Total equity accounted inv	estments				4,264.79	4,808.67

Note 1:

The Company had granted loans to WWCPL with a carrying value of ₹ 247.01 carried at amortised cost, as at March 31, 2022.

Consequent to the negative net worth and continued losses of WWCPL, the Company's Management had assessed the recoverability of loans granted to WWCPL based on expected credit loss model ("ECL") and had recorded the impairment loss of ₹ 247.01 in the financial year ended March 31, 2020. Significant assumptions used in the model are discount rate and terminal growth rate. There is no changes in the impairment loss as at March 31, 2022.

Note 2:

During the current year FY 2021-22 the Company announced the successful listing of its Joint Venture company in Kingdom of Saudi Arabia ("KSA"), East Pipes Integrated Company for Industry (EPIC) on the Saudi Exchanges Main Market ("Tadawul") at the final offer price of SAR 80 per share. Post the IPO the Company owns 35.01% (from earlier 50.01%) through its step-down subsidiary in Mauritius and will continue to be the largest shareholder in EPIC. Welspun Mauritius Holdings Limited(WMHL) received gross proceeds of SAR 252 million (₹ 5,000) and has shown the gain of ₹ 3,590 under other income. Consequently, EPIC is now classified as an associate for the Company.

During the year WMHL has declared dividend amounting to ₹ 3,419, out of which share of Non-controlling interest is ₹ 341.92."

Note 3:

The following note which is referenced for Key Audit Matter (KAM) of one of the associate i.e. East Pipes Integrated Company (EPIC) has been reproduced as below:

Property, plant and equipment:

Useful lives of property, plant and equipment

The Company's management determines the estimated useful lives of property, plant and equipment for computing depreciation. This estimate is determined after considering the technical condition of the plant and machinery and its future anticipated usage and physical wear and tear. Residual value and useful lives are reviewed annually and future depreciation charges are adjusted where the useful lives differ from previous estimates. At 31 March 2022, if the useful lives varied by 10% against the current useful lives with all other variables held constant, the impact on loss for the year would have been Saudi Riyals 3.4 million (₹ 20.21).

Notes annexed to and forming part of the consolidated balance sheet as at March 31, 2022 and the consolidated statement of profit and loss for the year ended March 31, 2022

(All amounts in Rupees (Rs.) million, unless otherwise stated)

During the year ended 31 March 2022, the Company's in-house technical team, in assistance with management's external third-party expert, concluded on the results of a detailed exercise to re-assess the useful lives of plant and machinery, considering multiple factors including historical and future anticipated usage of similar assets, technological changes and other recent changes in the market conditions. As a result of such exercise, the Company's management revised the useful life range of its plant and machinery from 2 - 20 years to 2 - 36 years with effect from 1 April 2021. The revision in estimated useful life range is considered to be a change in accounting estimate and, accordingly, the effect of this change has been adopted prospectively. As a result of this change, the depreciation charge, cost of revenue, loss for the year and total comprehensive loss for the year ended 31 March 2022 decreased by Saudi Riyals 15.6 million compared to what it would have been using the previous useful life range.

Depreciation is calculated on straight-line basis over the following estimated useful lives of the assets:

		Number of years
•	Buildings and leasehold improvements	10-20
•	Plant and machinery	2-36
•	Furniture, fixtures and office equipment	2-5
•	Vehicles	3-5

Note-The Company in this note refers to EPIC.

Note 4: Merger:

The Shareholders of WMEPC signed an agreement on May 14, 2020 to merge its operations and all its assets, rights, liabilities and obligations with another WMEP, and which is effective from July 21, 2020. As both WMEPC and WMEP are under common control and have the same shareholders holding identical shareholding, there is no consideration and the carrying values of assets and liabilities of WMEPC have been transferred to WMEP on the effective date of merger. Based on the terms of this agreement the shareholding pattern remains identical in WMEP, post merger. This event does not have any material impact on the last year's consolidated financial statements.

Accordingly, before merger, the investment in WMEP was disclosed under "investments accounted for using the equity method" and investment in WMEPC was disclosed as "share of loss of joint venture" under "other current financial liabilities" in the consolidated financial statement. Post merger the same has been netted off and disclosed as investment in WMEP under "Investments accounted for using the equity method" as at March 31, 2021.

Note 5:

The shareholders of East Pipe Integrated Company for Industry (formerly known as Welspun Middle East Pipes Company) in their meeting held on December 28, 2020, has passed a resolution to amend the Articles of Association of the Company related to the capital as follows:

The capital of the company was determined at SAR 210 million, divided into nominal 21,000,000 ordinary in-kind shares in equal value of SAR 10 each.

Share of the Holding Company in this joint venture is 50.01% and accordingly the Investments in equity instruments of joint venture has increased to 10,502,100 shares.

Note 6:

WMEP changed its legal name from "Welspun Middle East Pipes Company" to "East Pipes Integrated Company for Industry" on January 24, 2021.



Notes annexed to and forming part of the consolidated balance sheet as at March 31, 2022 and the consolidated statement of profit and loss for the year ended March 31, 2022

(All amounts in Rupees (Rs.) million, unless otherwise stated)

(i) Summarised financial information for joint ventures/associates

The tables below provide summarised financial information of all joint ventures/Associates in the Group. The information disclosed reflects the amounts presented in their IndAS financial statements after alignment to Group's accounting policies of the relevant joint ventures and not Welspun Corp Limited's share of those amounts. They have been amended to reflect adjustments made by the entity when using the equity method, including fair value adjustments made at the time of acquisition and modifications for differences in accounting policies.

Summarised balance sheet	Welspur Coatings Limi	Private	East Pipes Integrated Company for Industry (formerly known as Welspun Middle East Pipes Company)		Welspun Middle East Pipes Coatings Company LLC	
	March 31, 2022	March 31, 2021	March 31, 2022	March 31, 2021	July 20, 2020	
Current assets						
Cash and cash equivalents and other bank balances	112.33	63.13	1,493.25	1,023.12	0.52	
Other assets	39.48	130.64	10,946.29	9,011.21	2,306.69	
Total current assets	151.81	193.77	12,439.53	10,034.33	2,307.21	
Total non-current assets	79.58	415.31	5,668.18	5,931.94	-	
Current liabilities						
Financial liabilities (excluding trade payables)	70.12	345.15	5,658.60	2,696.87	640.33	
Other liabilities	7.52	17.47	1,336.38	2,273.13	2,459.59	
Total current liabilities	77.64	362.62	6,994.97	4,970.00	3,099.92	
Non-current liabilities						
Financial liabilities (excluding trade payables)	536.13	257.51	259.38	423.24	-	
Other liabilities	24.45	74.72	444.72	480.31	-	
Total non-current liabilities	560.58	332.23	704.10	903.55	-	
Net assets/ (liabilities)	(406.83)	(85.77)	10,408.64	10,092.72	(792.71)	
Transfer to East Pipe Integrated Company for Industry on account of merger (refer note 4 under (c) above)					792.71	
Contingent liabilities	-	-	-	89.69	-	
Reconciliation to carrying amounts	Welspur Coatings Limi	Private	East Pipes Integrated Company for Industry (formerly known as Welspun Middle East Pipes Company)		Welspun Middle East Pipes Coatings Company LLC	
	March 31, 2022	March 31, 2021	March 31, 2022	March 31, 2021	July 20, 2020	
Opening net assets/ (liabilities)	(85.77)	(126.21)	10,092.72	5,580.99	(903.49)	
Investment during the year	-	-	-	2,611.88	-	
Merger adjustment	-	_		(792.71)	792.71	
Profit/ (loss) for the year	(322.20)	40.35	(64.46)	2,934.41	91.52	
Other comprehensive income	1.14	0.09	12.28	(10.09)	(10.04)	
Dividends paid	-	-	-	-	-	

Notes annexed to and forming part of the consolidated balance sheet as at March 31, 2022 and the consolidated statement of profit and loss for the year ended March 31, 2022

(All amounts in Rupees (Rs.) million, unless otherwise stated)

Share of contingent liabilities of the joint ventures	-	-	-	25.35	-
Carrying amount	-	-	3,492.27	4,808.67	-
Share of loss not recognised owing to no legal or constructive obligation	207.48	43.74	-	-	-
Share of tax not applicable to the group as per applicable laws	-	-	(152.25)	(238.70)	-
Group's share	(207.48)	(43.74)	3,644.52	5,047.37	-
Group's share in %	51.00%	51.00%	35.01%	50.01%	50.01%
Closing net assets	(406.83)	(85.77)	10,409.95	10,092.72	-
Exchange differences (net)	-	-	369.41	(231.76)	29.30

Excerpts of statement of profit and loss	Welspun Wasco Coatings Private Limited		Company for Industry (formerly known as Welspun Middle East Pipes Company)		Coatings Private Company for Industry Midd Limited (formerly known as East P Welspun Middle East Coati Pipes Company) Comp		Welspun Middle East Pipes Coatings Company LLC
	March 31, 2022	March 31, 2021	March 31, 2022	March 31, 2021	July 20, 2020		
Revenue including other operating income	271.71	234.02	11,867.70	18,619.75	788.49		
Interest income	3.20	2.42	5.46	0.19	-		
Depreciation and amortisation	349.86	34.12	479.33	764.61	49.23		
Interest expense	45.39	45.33	335.40	689.21	12.41		
Income tax expense	-	1.68	27.85	542.32	9.70		
Profit/ (loss) from continuing operations	(322.20)	40.35	(64.46)	2,934.41	91.52		
Profit from discontinued operations	-	-	-	-	-		
Profit/ (loss) for the year	(322.20)	40.35	(64.46)	2,934.41	91.52		
Other comprehensive income	1.14	0.09	12.28	(10.09)	(10.04)		
Total comprehensive income	(321.06)	40.44	(52.18)	2,924.32	81.48		
Dividends received	_	-	_	-	-		

	March 31, 2022	March 31, 2021
Share of gain from joint ventures (including exchange differences & income tax)	(57.20)	1,349.20
Share of other comprehensive income from joint ventures	(4.82)	(10.06)
Total share of gain of joint ventures (net)	(62.02)	1,339.14

⁽ii) Basis legal or constructive obligation, the Group's share of losses has not been recognised for Welspun Wasco Coatings Private Limited.



Notes annexed to and forming part of the consolidated balance sheet as at March 31, 2022 and the consolidated statement of profit and loss for the year ended March 31, 2022

(All amounts in Rupees (Rs.) million, unless otherwise stated)

52. ADDITIONAL INFORMATION REQUIRED BY SCHEDULE III

Name of the entity in the group		Net assets (total assets minus total liabilities)		t or (loss)	Share in of comprehensive		Share in to comprehensive	
	As % of consolidated net assets (%)	Amount	As % of consolidated profit or (loss) (%)	Amount	As % of consolidated other comprehensive income (%)	Amount	As % of consolidated total comprehensive income (%)	Amount
Parent								
Welspun Corp Limited								
March 31, 2022	67.46	30,544.06	109.36	4,857.23	(22.21)	(90.01)	98.36	4,767.22
March 31, 2021	64.30	27,065.83	123.15	10,180.42	(12.52)	38.92	128.45	10,219.34
Subsidiaries (group's share)								
Indian								
Welspun Tradings Limited								
March 31, 2022	2.02	916.38	0.88	39.04	-	-	0.81	39.04
March 31, 2021	2.08	877.34	0.21	17.11	(1.26)	3.93	0.26	21.04
Welspun DI Pipes Limited								
March 31, 2022	4.47	2,024.57	(0.97)	(43.08)	(0.63)	(2.57)	(0.94)	(45.65)
March 31, 2021	0.56	237.03	(0.07)	(5.58)	-	-	(0.07)	(5.58)
Welspun Metallics Limited								
March 31, 2022	6.25	2,828.11	(2.40)	(106.71)	(1.12)	(4.54)	(2.30)	(111.25)
March 31, 2021	3.74	1,575.14	(0.17)	(13.74)	-	-	(0.17)	(13.74)
Anjar TMT Steel Private Limited								
March 31, 2022	0.97	437.57	(0.15)	(6.78)	-	-	(0.14)	(6.78)
March 31, 2021	-	-	-	-	-	-	-	-
Welspun Specialty Solutions Limited								
March 31, 2022	0.08	37.62	(3.47)	(153.99)	(0.64)	(2.61)	(3.23)	(156.59)
March 31, 2021	0.46	193.97	5.65	466.73	1.06	(3.30)	5.83	463.43
Mahatva Plastic Products And Building Materials Private Limited								
March 31, 2022	8.86	4,009.68	(0.01)	(0.33)	-	-	(0.01)	(0.33)
March 31, 2021	-	-	-	-	-	-	-	-
Foreign								
Welspun Pipes Inc.								
March 31, 2022	24.09	10,905.19	18.96	842.06	-	-	17.37	842.06
March 31, 2021	23.03	9,692.74	8.27	683.49	-	-	8.59	683.49
Welspun Mauritius Holdings Limited		·						
March 31, 2022	0.21	94.78	64.30	2,855.85	-	-	58.92	2,855.85
March 31, 2021	0.59	248.75	(1.20)	(98.89)	-	-	(1.24)	(98.89)
Non-controlling interests in all subsidiaries								
March 31, 2022	2.19	992.28	1.21	53.55	3.21	13.03	1.37	66.58
March 31, 2021	3.01	1,267.62	7.15	590.65	3.11	(9.67)	7.30	580.98
Joint ventures (Investment as per equity method)								
Welspun Wasco Coatings Private Limited								
March 31, 2022	-	-	-	-	-	-	-	-
March 31, 2021	-	-	-	-	-	-	-	-
Foreign								
East Pipes Integrated Company for Industry (formerly known as Welspun Middle East Pipes Company) (Investment through Welspun Mauritius Holdings Limited)								
March 31, 2022	6.94	3,142.41	(1.16)	(51.47)	(1.07)	(4.34)	(1.15)	(55.81)
March 31, 2021	10.28	4,326.94	14.23	1,176.20	1.46	(4.54)	14.73	1,171.66
murch 31, 2021	10.28	+,3∠0.54	14.23	1,170.20	1.40	(4.34)	14./3	1,17 1.00

Notes annexed to and forming part of the consolidated balance sheet as at March 31, 2022 and the consolidated statement of profit and loss for the year ended March 31, 2022

(All amounts in Rupees (Rs.) million, unless otherwise stated)

Name of the entity in the group	Net assets (t minus total		Share in prof	it or (loss)	Share in other comprehensive income		Share in total comprehensive income	
	As % of consolidated net assets (%)	Amount	As % of consolidated profit or (loss) (%)	Amount	As % of consolidated other comprehensive income (%)	Amount	As % of consolidated total comprehensive income (%)	Amount
Welspun Middle East Pipes Coating Company LLC (Investment through Welspun Mauritius Holdings Limited)								
March 31, 2022	-	-	-	-	-	-	-	-
March 31, 2021	-	-	0.46	37.84	1.45	(4.52)	0.42	33.32
Welspun Captive Power Generation Limited (Associate)								
March 31, 2022	1.71	772.52	-	-	-	-	-	-
March 31, 2021	-	-	-	-	-	-	-	-
Inter-company eliminations and consolidation adjustments								
March 31, 2022	(25.25)	(11,429.78)	(86.54)	(3,843.82)	122.46	496.35	(69.06)	(3,347.47)
March 31, 2021	(8.05)	(3,390.21)	(57.68)	(4,767.75)	106.70	(331.72)	(64.10)	(5,099.47)
Total								
March 31, 2022	100.00	45,275.39	100.00	4,441.55	100.00	405.31	100.00	4,846.86
March 31, 2021	100.00	42,095.15	100.00	8,266.48	100.00	(310.90)	100.00	7,955.58

53. The Indian Parliament has approved the Code on Social Security, 2020 which would impact the contributions by the Group and its joint ventures towards Provident Fund and Gratuity. The draft rules for the Code on Social Security, 2020 have been released by the Ministry of Labour and Employment on November 13, 2020. The Group and its joint ventures are in the process of assessing the additional impact on Provident Fund contributions and on Gratuity liability contributions and will complete their evaluation and give appropriate impact in the financial results in the period in which the rules that are notified become effective.

54. DISCONTINUED OPERATIONS

i) Description

On March 31, 2021, the Company had concluded sale of its Plates & Coils Mills Division (PCMD) division for ₹ 8,485 plus closing adjustments towards net working capital pursuant to the Business Transfer Agreement dated March 31, 2019 and amended on March 31, 2021 (collectively known as "BTA").

The disposal group (i.e. PCMD) was reported as discontinued operations in the financial statements for the year ended March 31, 2020 and the assets and liabilities directly associated with disposal group were presented as held for sale as at March 31, 2020.

The Company has received the total consideration of \ref{total} 8,091.98 and there is no further consideration receivable.

ii) Financial performance and cash flow information

The financial performances and cashflow information presented for the year ended March 31, 2022, and March 31, 2021 respectively



Notes annexed to and forming part of the consolidated balance sheet as at March 31, 2022 and the consolidated statement of profit and loss for the year ended March 31, 2022

(All amounts in Rupees (Rs.) million, unless otherwise stated)

	Year ended March 31, 2022	Year ended March 31, 2021
Total Income (refer note iii below)	-	3,075.50
Total expenses	-	3,219.14
Loss before tax	-	(143.64)
Income tax expense	-	(33.26)
Loss after tax	-	(110.38)
Loss from discontinued operations	-	(110.38)
Net cash flow used in operating activities	-	(1,130.14)
Net cash used in investing activities	-	(79.59)
Net cash flow from financing activities	-	1,209.46

- iii) It includes net income of ₹ Nil (March 31, 2021: 51.90) which represents the loss on sale of disposal groups of ₹ 3,321.18 recognised in year March 31, 2021 and is netted off with the reversal of loss on sale of disposal groups recognised in year March 31, 2019 of ₹ 3,373.08.
- iv) Details of disposal groups classified as held for sale and liabilities directly associated with disposal groups classified as held for sale.

	As at March 31, 2022	As at March 31, 2021
Carrying amount of property, plant and equipment	-	8,485.00
Inventories	-	745.05
Trade receivables	-	44.87
Other current assets	-	49.38
Total assets	-	9,324.30
Liabilities directly associated with disposal groups		
Trade payables (including buyer's credit of ₹ 1,209.46)	-	1,229.37
Other current liabilities	-	2.95
Total Liabilities	-	1,232.32
Net assets	-	8,091.98
Net Sales consideration		8,091.98

- 55. Group's management has made an assessment of the impact of COVID 19 in preparation for these consolidated financial results. Group's management has considered all relevant external and internal factors in the measurement of assets and liabilities including recoverability of carrying values of its assets, its liquidity position and ability to repay debts. No adjustment to key estimates and judgements that impact the consolidated financial results have been identified. However, the impact assessment of COVID 19 will be a continuing process given the uncertainties associated with its nature and duration and no significant impact is envisaged on the operations.
- 56. The Hon'ble National Company Law Tribunal, Ahmedabad Bench by an order dated March 16, 2022, has sanctioned the Scheme of Arrangement (the "Scheme") filed by WCL and Welspun Steel Limited for transfer and vesting of Demerged Undertaking of the Demerged Company i.e. Welspun Steel Limited (WSL) into the Resulting Company i.e. Welspun Corp Limited with effect from April 1, 2021, being the appointed date as per the Scheme. The certified true copy of the said Order has been received and filed with the Ministry of Company Affairs on March 16, 2022. The effect of amalgamation as per "pooling of interest method" at carrying value adjusted for alignment for accounting policies of the Company, has been considered in the books retrospectively and the figures for the corresponding year ended March 31, 2021, have been restated as if the merger had occurred from the beginning of the comparative period in the financial statements, i.e.

Notes annexed to and forming part of the consolidated balance sheet as at March 31, 2022 and the consolidated statement of profit and loss for the year ended March 31, 2022

(All amounts in Rupees (Rs.) million, unless otherwise stated)

April 1, 2020, as per the requirements of Indian Accounting Standard (IND AS) 103 and in accordance with the accounting treatment specified in the Scheme. Accordingly, the figures for the year ended March 31, 2021, and March 31, 2022, include the results of the Company and its Demerged undertaking. The amalgamation has resulted in recognition of Capital Reserve of INR 1,349.02 as at April 1, 2020. The previous year's figures in the Consolidated financial statement have been accordingly restated from April 1, 2020.

Note- As defined in the Scheme, "Demerged Undertaking" means undertaking, business, activities and operations pertaining to steel, specialty steel and thermo mechanical treatment bars manufacturing business carried on by WSL directly or indirectly through its subsidiaries (which includes Welspun Specialty Solutions Limited, Anjar TMT Steel Private Limited).

- In terms of the Scheme, the Company has issued 81 Cumulative Redeemable Preference shares (CRPS) of face value of INR 10/- each of the Company for every 100 Equity Shares of face value of INR 10/- each held in Welspun Steel Limited by shareholders as on the record date stated therein, which were pending for allotment as at March 31, 2022. Further, consequent to the above arrangement, Welspun Speciality Solution Limited and Anjar TMT Steel Private Limited have become subsidiaries of the Company.
 - The amount of consideration payable on account of merger has been classified as a financial liability under the head "Other financial liabilities" as at March 31, 2021. Further, as at March 31, 2022, the amount to the extent of CRPS being issued (pending allotment) is disclosed under "Borrowings". Subsequent to the year end, CRPS of ₹ 3,515.12 have been allotted and the liability of ₹ 112.17 has been paid in Cash.
- ii Before merger, the Group and its joint venture and demerged undertaking held 20% (5,921,580 of shares) and 3% (872,193 of shares) in Welspun Captive Power Generation Limited (WCPGL), respectively. Pursuant to merger, the shareholding of the Group and its joint venture in WCPGL became 23% (6,793,773 of shares).
 - Due to this change, the Holding company has assessed that Group and its joint venture has significant influence over WCPGL in March 2022.
 - Accordingly, investments in WCPGL has been disclosed under "Investments in equity instruments of associates and joint ventures" (refer note 6) in the financial year ended March 31, 2022.
- iii The Board of Directors at their meeting dated May 27, 2022 have recommended to pay dividend of ₹ 8.67 at the stipulated rate of 6% on the CRPS for the financial year ended March 31, 2022, the payment of which is subject to approval of the shareholders in the upcoming Annual General Meeting.
- With respect to the accounting treatment of such CRPS, presentation and measurement has been made in accordance with Ind AS 32 'Financial Instruments: Presentation' and Ind AS 109 'Financial Instruments' which requires the presentation of these CRPS as a financial liability in its entirety, given that as per the terms of the instrument, they are redeemable, at face value, at the option of the holder. The relevant disclosures required under Ind AS 107 'Financial Instruments: Disclosures' and under Ind AS 1 'Presentation of financial statements' for these CRPS have been made in the consolidated financial statements. Accordingly, in view of the reasons set out in the aforesaid note, CRPS have not been presented as preference share capital in the consolidated financial statements, in accordance with the Companies Act, 2013.

57. REVALUATION OF NET ASSETS & PREVIOUS HELD INVESTMENT FOR CALCULATION OF GOODWILL

The demerged undertaking had acquired shares in Welspun Specialty Solutions Limited (WSSL) on various stages. In May 2020, demerged undertaking acquired 2,16,00,000 shares of WSSL resulting it becoming a subsidiary by holding 50.09% (erstwhile associate).



Notes annexed to and forming part of the consolidated balance sheet as at March 31, 2022 and the consolidated statement of profit and loss for the year ended March 31, 2022

(All amounts in Rupees (Rs.) million, unless otherwise stated)

On becoming a subsidiary, the net assets of WSSL and previously held equity interest by demerged undertaking in WSSL needs to be fair valued as per Ind AS 103 for the purpose of calculation of Goodwill.

On the date of acquisition, Goodwill was calculated at INR 4,402.5 millions, by considering the provisional amount of value of net assets of WSSL.

During the financial year ended March 31, 2022 i.e. within one year from the date of acquisition, Management has fair valued the net assets of WSSL based on valuation report by independent valuer and adjusted the provisional amount as referred above by INR 1,765.12 million . The impact of same same has been given retrospectively.

To give effect to the scheme (refer note 56) from April 1, 2020, in the previous year ended March 31, 2021, the value of previously held investment by demerged undertaking in WSSL, which was earlier measured at cost at INR 2,512.5, was fair valued and gain on previously held interest of INR 1,141.40 has been recognised under other income, in order to align this accounting treatment with the Welspun Corp Limited's accounting policy.

Based on the above, the Goodwill has been re-measured to INR 3,431.24 as at March 31, 2021 and March 31, 2022, refer note 56.

58. ASSESSMENT OF IMPAIRMENT OF GOODWILL RESULTING FROM INVESTMENT IN SUBSIDIARY.

Welspun Specialty Solutions Limited ("WSSL" or "subsidiary") is engaged in manufacturing of pipes in India.

The Company has Goodwill resulting from investment in equity shares of ₹ 3,431.24 as at March 31, 2022.

Considering the financial position and losses of the subsidiary, the Company has assessed the impairment of Goodwill based on the market approach model (the "model"). Based on the procedures performed, management has assessed the carrying value of Goodwill, resulting into no impairment for the year.

59. SUMMARY OF ACQUISITION

- a) On November 26, 2021, the Holding Company acquired 100% of the issued share capital of Welspun Mahatva Plastic Products and Building Materials Private Limited (Mahatva), a proposed manufacturer of plastic products. This acquisition will enable the group to enter into the plastic products market. Holding Company paid consideration of ₹ 0.01 to the shareholders of Mahatva.
 - Mahatva has not started its commercial operations and does not have business as at the date of acquisition of shares by Holding Company. Also, accordingly, this acquisition of shares by the Holding Company does not fall under business combination and hence accounted as asset acquistion.
- b) On February 03, 2021, the Holding Company acquired 100% of the issued share capital of Welspun DI Pipes Limited (WDI), a manufacturer of ductile iron pipes and Welspun Metallics Limited (WML), a manufacturer of pig iron. These acquisitions will enable the group to enter into the ductile pipes market. Also on February 01, 2021 the parent company acquired 100% of the issued 0% compulsorily Convertible debentures from the then debenture holder of WDI and WML.

WML and WDI has not started its commercial operations and does not have business as at the date of acquisition of shares and net assets by Holding Company. Also, accordingly, these acquisition of shares and net assets of WML and WDI by the Holding Company does not fall under business combination and hence accounted as asset acquisition.

Notes annexed to and forming part of the consolidated balance sheet as at March 31, 2022 and the consolidated statement of profit and loss for the year ended March 31, 2022

(All amounts in Rupees (Rs.) million, unless otherwise stated)

Details of the purchase consideration and the net assets acquired are as follows:

Purchase consideration	Welspun DI Pipes Limited	Welspun Metallics Limited	Total
Cash paid (paid to shareholders)	0.11	0.11	0.22
Cash paid for purchase of 0% compulsorily Convertible debentures (paid to debenture holder)	95.57	861.83	957.40
Total purchase consideration	95.68	861.94	957.62

The assets and liabilities as at February 02, 2021, recognised as a result of the acquisition are as follows:

Particulars	Welspun DI Pipes Limited	Welspun Metallics Limited	Total
Land	-	419.93	419.93
Property, plant and equipment - other than land	-	1.95	1.95
Capital work-in-progress	30.67	351.40	382.07
Right of use assets	86.40	-	86.40
Investment	-	6.62	6.62
Loans	-	0.02	0.02
Cash and cash equivalents	62.34	2.31	64.65
Other assets	28.18	190.35	218.53
Lease Liabilities	(86.88)	-	(86.88)
Other liabilities	(25.03)	(110.64)	(135.67)
Net identifiable assets acquired	95.68	861.94	957.62

Purchase consideration-Cash outflow

Particulars	March 31, 2021
Outflow of cash to acquire subsidiaries, net of cash acquired	
Total purchase consideration	957.62
Less: Balances acquired	
Cash and cash equivalents	(64.65)
Net outflow of cash - investing activities	892.97

60. EQUITY SETTLED SHARE BASED PAYMENTS (ESOP) (REFER NOTE 18(b)(V) AND 32)

Senior level management employees of the Company receive remuneration in the form of share-based payments, whereby employees render services as consideration for equity instruments (equity-settled transactions). In respect of options granted during the current year under the Welspun Employee Stock Options Scheme (WELSOP), the cost of equity-settled transactions is determined by the fair value at the date when the grant is made using Black Scholes Merton formula which is in accordance with Indian Accounting Standard 102 (Ind AS 102).

The cost of equity settled transaction is recognised, together with a corresponding increase in Equity settled share based payments reserves in other equity, over the period in which the service conditions are fulfilled. This expense is included under the head "Employee benefits expense" as employee share-based expense. The cumulative expense recognised for equity-settled transactions at each reporting date until the vesting date reflects the extent to which the vesting period has expired and the Company's best estimate of the number of equity instruments that will ultimately vest.

Expense arising from share based payment in the current year is ₹ 6.10 (March 31, 2021: ₹ 21.43).



Notes annexed to and forming part of the consolidated balance sheet as at March 31, 2022 and the consolidated statement of profit and loss for the year ended March 31, 2022

(All amounts in Rupees (Rs.) million, unless otherwise stated)

Nature and characteristics of ESOP plans existed during year as tabulated below:

	Year ended March 31, 2022	Year ended March 31, 2021
Grant Date	August 16,2018	August 16,2018
Vesting requirement	3 years vesting (30%, 35%, 35%)	3 years vesting (30%, 35%, 35%)
Maximum term of options	3 years from vesting Date	3 years from vesting Date
Method of settlement	Equity settled	Equity settled
Exercise Price	₹ 100.00	₹ 100.00
Share Price on Grant Date	₹ 126.10	₹ 126.10
Accounting method	Fair Value method	Fair Value method

Options movement during year as tabulated below:

	Year ended March 31, 2022	Year ended March 31, 2021
Opening balance	2,085,000	2,335,000
Granted during the year	-	-
Exercised during the year	-	65,000*
Forfeited during the year	150,000	185,000
Closing balance	1,935,000	2,085,000
Exercisable at the end of the year	1,935,000	1,350,000

No options expired during the periods covered in the above table

Weighted-average exercise prices of options as tabulated below (in rupees)

	Year ended March 31, 2022	Year ended March 31, 2021
Opening balance	₹ 100.00	₹ 100.00
Granted during the year	-	-
Exercised during the year	₹ 100.00	₹ 100.00
Forfeited during the year	₹ 100.00	-
Expired during the year	-	-
Closing balance	₹ 100.00	₹ 100.00
Exercisable at the end of the year	₹ 100.00	₹ 100.00

Stock options outstanding at the end of period as tabulated below

	Year ended March 31, 2022	Year ended March 31, 2021
Exercise Price		
WELSOP Plan	₹ 100.00	₹ 100.00
Weighted average remaining contractual life (Years)		
WELSOP Plan	2.43	2.43

^{* *} Company has received the share application money for these shares against which shares allotment is pending. Accordingly, the receipt is shown as "share application money pending allotment" under 'other equity' in March 2021. The same has been alloted in current year.

Notes annexed to and forming part of the consolidated balance sheet as at March 31, 2022 and the consolidated statement of profit and loss for the year ended March 31, 2022

(All amounts in Rupees (Rs.) million, unless otherwise stated)

Black Scholes method is used for fair valuation of ESOP.

The measure of volatility used in ESOP pricing model is the annualized standard deviation of the continuously compounded rates of return. Expected volatility for fair valuation is considered based on average of previous 6 years (January 2013 to August 2018) annualized volatility.

Fair value and underlying assumptions for stock options granted as tabulated below

	Year ended March 31, 2022	Year ended March 31, 2021
Grant date	August 16, 2018	August 16, 2018
Option price model	Black	Black
	Scholes Method	Scholes Method
Exercise price	₹ 100.00	₹ 100.00
Share price on grant date	₹ 126.10	₹ 126.10
Expected volatility	50%	50%
Expected number of years to exercise shares	Immediately	Immediately
	after vesting	after vesting
Risk-free rate of return	7.49% to 7.85%	7.49% to 7.85%
Dividend Yield	0.55%	0.55%
Fair value of ESOP at grant date (vesting year 1), shares 705,000	₹ 41.53	₹ 41.53
Fair value of ESOP at grant date (vesting year 2), shares 822,500	₹ 52.34	₹ 52.34
Fair value of ESOP at grant date (vesting year 3), shares 822,500	₹ 60.66	₹ 60.66
Weighted average fair value of ESOP at grant date	₹ 52.01	₹ 52.01
Attrition rate per annum	NIL	NIL
Expected shares to vest ultimately	1,935,000	2,165,000

Employee Stock Option Plan of Welspun Specialty Solutions Limited

During the year ended March 31, 2019, the Company had instituted an RMG Alloy Steel Limited Employee Stock Option (Senior Management Personnel) Scheme, 2018 as approved by the shareholders dated May 15, 2018 for grant of stock option to senior managerial personnel of the Company.

Subject to terms and condition of the scheme, options are classified into three categories.

Particulars	Option A	Option B	Option C
No. of Options	623,700	623,700	534,600
Method of accounting	Fair Value	Fair Value	Fair Value
Vesting plan	1 Year	2 Years	3 Years
Grant date	01st June 2018	01st June 2018	01st June 2018
Vesting date	01st June 2019	01st June 2020	01st June 2021
Exercise/Expiry date	01st June 2022	01st June 2023	01st June 2024
Grant/Exercise price	Nil	Nil	Nil
Method of settlement	Equity - settled	Equity - settled	Equity - settled



Notes annexed to and forming part of the consolidated balance sheet as at March 31, 2022 and the consolidated statement of profit and loss for the year ended March 31, 2022

(All amounts in Rupees (Rs.) million, unless otherwise stated)

Movement of options granted

In Units		
Particulars	As at	As at
	March 31, 2022	March 31, 2021
Opening balance	667,850	813,800
Granted during the year	-	-
Exercised during the year	667,850	145,950
Forfeited/Lapse during the year	-	-
Closing balance	-	667,850
Vested	-	375,600

During the year ended March 31, 2022, the Company has recognised share option expenses in Statement of Profit & Loss of $\ref{totaleq}$ 5 Lacs (Previous year $\ref{totaleq}$ 41 Lacs). During the year, Two employee availed the Employee Stock Option (Senior Management Personnel) Plan 2018 and were issued 6,67,850 Equity Shares at $\ref{totaleq}$ 25.5 each (including premium of $\ref{totaleq}$ 19.5 each), amounting to $\ref{totaleq}$ 170 Lacs and were subscribed and fully paid up.

The model inputs for fair value of option granted as on the grant date:

Particulars	Option A	Option B	Option C
Exercise price*	0.001	0.001	0.001
Dividend yield	0%	0%	0%
Risk free interest rate - Annual	7.84%	7.84%	8.02%
Expected volatility - Annual	56.85%	56.85%	56.85%
Fair value per option	25.5	25.5	25.5
Model used	Black Scholes	Black Scholes	Black Scholes

^{*} Welspun Specialty Solutions Ltd (Erstwhile RMG Alloy Steel Limited has granted Stock options at nil cost to the employees of company and thereby Exercise Price is Nil. But for computation purpose under Black Scholes Valuation, we have assumed the Exercise Price as 0.001.

61. EARNINGS/ (LOSS) PER SHARE

	Year ended March 31, 2022	Year ended March 31, 2021
Nominal value of an equity share	5.00	5.00
Profit after tax attributable to the equity holders of the Company from continuing operations	4,388.00	7,786.21
Loss after tax attributable to the equity holders of the Company from discontinuing operations	-	(110.38)
Profit after tax attributable to the equity holders of the Company	4,388.00	7,675.83
Basic earnings/ (loss) per share:		
Weighted average number of equity shares used as denominator for calculating basic EPS	260,949,395	260,884,395
Basic earnings per share (₹) from continuing operations	16.82	29.84
Basic loss per share (₹) from discontinuing operations	-	(0.42)
Basic earnings per share (₹) from total continuing and discontinuing operations	16.82	29.42
Diluted earnings/ (loss) per share:		
Weighted average number of equity shares used as denominator for calculating diluted EPS	261,608,832	261,585,729

Notes annexed to and forming part of the consolidated balance sheet as at March 31, 2022 and the consolidated statement of profit and loss for the year ended March 31, 2022

(All amounts in Rupees (Rs.) million, unless otherwise stated)

	Year ended March 31, 2022	Year ended March 31, 2021
Diluted earnings per share (₹) from continuing operations	16.77	29.76
Diluted loss per share (₹) from discontinuing operations	-	(0.42)
Diluted earnings per share (₹) from total continuing and discontinuing operations	16.77	29.34
Reconciliation of weighted average number of shares outstanding		
Weighted average number of equity shares used as denominator for calculating basic EPS	260,949,395	260,884,395
Total weighted average potential equity shares	659,437	701,334
Weighted average number of equity shares used as denominator for calculating diluted EPS	261,608,832	261,585,729

62. GOVERNMENT GRANT RECEIVABLE (REFER NOTE 11)

Payroll Incentive: Welspun Pipes Inc. and its subsidiaries currently has a financial incentive agreement in place with the Arkansas Economic Development Commission ("AEDC"). The agreement is a ten year agreement dated January 5, 2012 which was initiated in conjunction with Welspun Pipes Inc. and its subsidiaries expansion and building of their small diameter pipe manufacturing plant. The AEDC provides Welspun Pipes Inc. and its subsidiaries with a cash incentive based on the amount of new full-time permanent employees.

In 2013, Welspun Pipes Inc. and its subsidiaries received a USD 4,500,000 (₹ 329.00) grant from the City of Little Rock (the "City") to help fund the acquisition of new equipment used in the HFIW plant. The ultimate purpose of the grant is to create employment opportunities for Arkansas residents. Under the terms of the grant, Welspun Pipes Inc.and its subsidiaries will be tested by the City through December 31, 2016 to determine if the job creation required by the grant has taken place. If Welspun Pipes Inc.and its subsidiaries fails to meet the grant's employment thresholds at any testing date, they will be required to repay the City USD 22,500 (₹ 1.64) for each unfilled position on that date., with the repayment not to exceed the original USD 4,500,000 (₹ 329.00) grant received. As of March 31, 2021 and March 31, 2020, Welspun Pipes Inc.and its subsidiaries has met the grant's employment thresholds and the funds have been received.

During the year 2020-21: AEDC amended limit of create rebate from USD 3,500,000 (₹ 255.89) to USD 5,500,000 (₹ 402.11), accordingly Welspun Pipes Inc.and its subsidiaries had applied cash incentives for Calendar year 2019, 2020 and 2021. The amount of USD 583,020 (₹ 44.19) (March 31, 2020: USD 1,600,000 - ₹ 116.98) listed under "Government grant receivable" on the consolidated balance sheet represents Welspun Pipes Inc.and its subsidiaries accrual for AEDC incentive benefits till financial year ended March 31, 2022.

During the year Welspun Pipes Inc. and its subsidiaries has recognised payroll incentive income of USD 75,925 (March 31, 2021: USD 1,875,872).

63. EXCEPTIONAL ITEMS - INCOME / (EXPENSES)

	Year ended	Year ended
	March 31, 2022	March 31, 2021
Share Premium on Preference share written Off ¹	-	1,272.60
Refund of Electricity duty Reimbursement ²	-	90.90
Interest on Refund of Value Added Tax ³		12.64
Total		1,376.14



Notes annexed to and forming part of the consolidated balance sheet as at March 31, 2022 and the consolidated statement of profit and loss for the year ended March 31, 2022

(All amounts in Rupees (Rs.) million, unless otherwise stated)

- 1. During the year ended as on March 31, 2021, the terms of 5,09,04,271 12% Cumulative Redeemable (redeemable at a premium of ₹ 25/-per share) Preference Shares of ₹ 10- each have been varied and therefore, post variation the said securities stood modified as 12% Non-Cumulative Redeemable Preference Shares redeemable at par with the rest of the terms remaining unchanged. The said variation shall be effective from the issuance of the said securities. Thereby the redemption amount stands reduced from ₹ 1,781.6 to ₹ 509.0. WSSL has accounted for the reduced liability by crediting to the Statement of Profit and Loss amounting to ₹ 1,272.6 as an Exceptional Item.
- 2. During the year ended as on March 31, 2021, WSSL has received ₹ 90.9 vide Department Order Number 1692081 dated January 16, 2021 from Government of Gujarat towards reimbursement of power subsidy for previous years and accordingly the same has been considered as an exceptional item.
- 3. During the year ended as on March 31, 2021, WSSL has received final appeal order of ₹ 57.5 (including interest of ₹ 12.6) related to Value Added Tax Assessment for FY 2014-15 vide order Number 0182693 dated March 23, 2021. During the quarter ended December 31, 2020, the WSSL had written off the said recoverable of ₹ 352 Lacs, which was reinstated during the quarter ended March 31, 2021. The WSSL has received net refund of ₹ 35.8 after adjustment of 6th final instalment of Sales Tax deferment loan of ₹ 10.4, interest on deferment of loan of ₹ 1.5 and refund already received earlier of ₹ 9.7. Accordingly, the interest amount of ₹ 12.6 received on the said Order has been considered as an exceptional item.

64. SUBSEQUENT EVENTS

In the month of April 2022, the Company acquired 100% of the issued share capital of Big Shot Infra Facilities Private Limited from an unrelated party at a consideration of ₹0.03 with an intention to make it a special purpose vehicle for organic/inorganic growth of the business under the object of the Company.

65. IMPACT ON CURRENT TAX DUE TO INTRODUCTION OF FRANCHISE TAX IN TEXAS

In case of Welspun Pipes Inc.and its subsidiaries, franchise tax in Texas was amended retrospectively to include receipts-based economic nexus rule on December 20, 2019 and mandatorily applies to each federal income tax accounting periods ending in 2019 or later. For Texas franchise tax, Welspun Pipes Inc.and its subsidiaries has entered into a Voluntary disclosure agreement with Comptroller of Public Accounts, State of Texas on February 05, 2021, for filing of amended Texas tax returns for 4 years starting from FY 2015-16 to 2018-19. Due date of filing of amended returns of these 4 years and original return for year FY 2019-20 is May 2021. Based on the franchise law in Texas the amount of tax paid by Welspun Pipes Inc.and its subsidiaries in Arkansas can be claimed as refund by paying tax in Texas. For Arkansas Tax, Welspun Pipes Inc.and its subsidiaries has filed Preceding 3 years amended returns from FY 2017-18 to FY 2019-20 based on law of limitation in Arkansas State. Texas Franchise tax is calculated on gross margin at 0.75%, whereas Arkansas tax is calculated on net income at a higher income tax rate i.e. 6.5%. Hence, there is a net refund position of ₹ 149.28 as at March 31, 2021.

66. FOREIGN CURRENCY TRANSLATION RESERVE

	Year ended March 31, 2022	Year ended March 31, 2021
Exchange differences on translation of foreign operations	512.49	(339.10)
Attributable to:		
Owners of Welspun Corp Limited	498.96	(332.60)
Non-controlling interests	13.53	(6.50)

Notes annexed to and forming part of the consolidated balance sheet as at March 31, 2022 and the consolidated statement of profit and loss for the year ended March 31, 2022

(All amounts in Rupees (Rs.) million, unless otherwise stated)

67. ADDITIONAL REGULATORY REQUIREMENTS UNDER SCHEDULE III

(i) Details of Benami Property held

No proceedings have been initiated on or are pending against the Company for holding benami property under the Benami Transactions (Prohibition) Act, 1988 (45 of 1988) and Rules made thereunder.

(ii) Borrowing secured against current assets

The Company has borrowings from banks on the basis of security of current assets. The quarterly returns or statements of current assets filed by the Company with banks and financial institutions are in agreement with the books of accounts.

(iii) Wilful defaulter

The Company has not been declared wilful defaulter by any bank or financial institution or government or any government authority.

(iv) Relationship with struck off companies

The Company has no transactions with the companies struck off under Companies Act, 2013 or Companies Act, 1956.

(v) Compliance with number of layers of companies

The Company has complied with the number of layers prescribed under the Companies Act, 2013.

(vi) Compliance with approved scheme(s) of arrangements

The Company has compliance with an accounting impact on approved scheme of arrangements on current or previous financial year, refer note 56.

(vii) Utilisation of borrowed funds and share premium

The Company has not advanced or loaned or invested funds to any other person(s) or entity(ies), including foreign entities (Intermediaries) other than note 1 below, with the understanding that the Intermediary shall:

- a. directly or indirectly lend or invest in other persons or entities identified in any manner whatsoever by or on behalf of the group (Ultimate Beneficiaries) or
- b. provide any guarantee, security or the like to or on behalf of the ultimate beneficiaries.

The Company has not received any fund from any person(s) or entity(ies), including foreign entities (Funding Party) with the understanding (whether recorded in writing or otherwise) that the company shall:

a. directly or indirectly lend or invest in other persons or entities identified in any manner whatsoever by or on behalf of the Funding Party (Ultimate Beneficiaries) or b. provide any guarantee, security or the like on behalf of the ultimate beneficiaries

Note 1

The Company has given trade advance out of its internal accruals of an amount aggregating to ₹ 499.51 to Mohan Fabtex Limited having CIN U17126DL2006PLC152697 (MFL - an unrelated party) during the month of October 2021, for supplies of Hot Rolled coils to be made in accordance to the PO terms in the ordinary course of business. Welspun Specialty Solutions Limited, which has become a subsidiary of the Company from the appointed date of April 1, 2021 vide the NCLT Order, had borrowed ICDs on multiple dates to meet it's working capital requirements from MFL. There are no non-compliances with the applicable laws and regulations.

Note 2:

Mahatva plastic products and building materials private limited (Mahatva), a subsidiary company, has obtained the optionally convertible debenture amounting to $\ref{thm}4,010.00$ million from the holding company and Mahatva has invested the amount of $\ref{thm}3,869.37$ million in sintex BAPL limited (also refer note 7(a) during the year).

Note 3:

The Company has given loan, out of its own funds, an amount aggregating to ₹ 1,490 to Welspun DI Pipes Limited during the year. Further, Welspun DI Pipes Limited (WDI) has given this loan to Welspun Metallic Limited (WML) to meet it's capex requirements, since both WDI and WML are wholly owned subsidiaries, there are no non-compliances with the applicable laws and regulations.

(viii) Undisclosed income

There is no income surrendered or disclosed as income during the current or previous year in the tax assessments under the Income Tax Act, 1961, that has not been recorded in the books of account.



Notes annexed to and forming part of the consolidated balance sheet as at March 31, 2022 and the consolidated statement of profit and loss for the year ended March 31, 2022

(All amounts in Rupees (Rs.) million, unless otherwise stated)

(ix) Details of crypto currency or virtual currency

The Company has not traded or invested in crypto currency or virtual currency during the current or previous year.

(x) Valuation of PP&E, intangible asset and investment property

The Company has not revalued its property, plant and equipment (including Right-of-Use assets) or intangible assets or both during the current or previous year.

(xi) Title deeds of immovable properties not held in name of the company

The title deeds of all the immovable properties (other than properties where the Company is the lessee and the lease agreements are duly executed in favour of the lessee), as disclosed in Note 3(a) on property, plant and equipment, 3(b) on right of use assets and Note 4 on investment property to the financial statements, are held in the name of the Company, except for the following:

Description of property	Gross	Period held
	carrying value	
Freehold Land	341.81	12 - 17 years
Right of use assets	4.13	1 - 2 years
Investment properties	76.22	17 years

Note - Title deeds are held in the name of the demerged undertaking i.e. Welspun Steel Limited which has been merged with the Company in the current year (Refer notes 51). The Company is under process to change the name of these title deeds.

(xii) Registration of Charges or satisfaction with Registrar of Companies (ROC)

The company does not have any charge or satisfaction not registered with the ROC beyond the statutory period.

(xiii) Utilisation of borrowings availed from banks and financial institutions

The borrowings obtained by the company from banks and financial institutions have been applied for the purposes for which such loans were was taken.

Note: The Company in the above notes refers to the holding company, subsidiaries, joint venture and associate which are companies incorporated in India.

68. CORE INVESTMENT COMPANIES (CIC)

Management has assessed that there are three CIC in the Group ('Companies in the Group' is as defined in Master Direction - Core Investment Companies (Reserve Bank) Directions, 2016, as amended).

69. The figures for the previous year have been regrouped wherever necessary.

As per our attached report of even date.

For Price Waterhouse Chartered Accountants LLP

Firm Registration No: 012754N / N500016

Neerai Sharma

Partner Membership No.108391

Place: Mumbai Date: May 27, 2022

For and on behalf of Board

B.K.Goenka Chairman DIN No.00270175

Percy Birdy Chief Financial Officer

Place: Mumbai Date: May 27, 2022

Vipul Mathur Managing Director

and Chief Executive Officer
DIN - 07990476

Pradeep Joshi

Company Secretary FCS-4959



Welspun Corp Limited

Welspun House, Kamala Mills Compound, Senapati Bapat Marg, Lower Parel, Mumbai - 400 013, India Tel: +91 22 66136000/24908000

Tel: +91 22 66136000/24908000 Fax: +91 22 24908020/24908021

www.welspuncorp.com

Member of Welspun Group











- HOME TEXTILES
- ◆ PIPES AND PLATES
- ♦ INFRASTRUCTURE
- WAREHOUSING

